Introduction

We are sailing through populist times. Across Europe, only a handful of countries remained immune from significant populist inroads, and at least in a number of them – including Bulgaria, Hungary, Italy, and Poland – the majority of seats in national parliaments is occupied by parties commonly classified as populist. This should give a flavour of the long-debated 'populist zeitgeist' (Mudde 2004). Freed from normative interpretations, populism has notably moved beyond a radical-right 'pathological normalcy' by which a specific breed of parties is thriving on a radicalisation of mainstream values (Mudde 2010; Betz 2003). In fact, left-wing populist parties have themselves also become pivotal players in countries like Greece and Spain (Kioupkiolis and Katsambekis 2018).

Notwithstanding a constant drive to push the scholarship on populism forward, a significant lacuna persists regarding non-electoral participation (NEP). Very simply put, we seem to know a lot about what populist parties advocate and the behaviour of populist party voters (e.g. Van Kessel 2015; Rooduijn 2018), but we remain largely oblivious of whether, how, and how much populist supporters mobilise outside the ballot box. By NEP, we mean every action besides voting that ordinary citizens resort to in order to influence political outcomes such as distribution of social goods and norms (e.g. Teorell et al. 2007; Vráblíková 2014). Anduiza et al. (2019) have recently made steps in this direction and elaborated on the effects of populist attitudes on different forms of political participation – their assumption being that populist attitudes can prompt participation and moderate the impact of political inequality. With our study, we take yet another route and address whether, and to what extent, populist party voters engage in non-institutional modes of political participation.

Our enquiry moves from the notion that identification with populist parties does not mean being apathetical or apolitical. To the contrary, the populist repudiation of politics 'can lead to *full engagement* in politics' (Taggart 2018: 81, emphasis added). At the same time, the formation of an anti-establishment political identity is related to populist agents' ability to activate these sentiments through elite criticism. In contrast to disengaged non-partisans, populist supporters are essentially politicised citizens prone to anti-establishment appeals (Meléndez and Rovira Kaltwasser 2019). We however wish to move beyond understandings of populist mobilisation as a purely electoral phenomenon driven by protest and discontent (Van Hauwaert and Van Kessel 2018), and factor in the role of NEP in the way populist party voters engage in the political process. Whether informed by social values or issue positions, we argue that *populist party voters engage more in NEP than non-populist party voters*. Such undertaking resonates with the work on populist 'movement parties' as

political agents (Kitschelt 2006; della Porta et al. 2017; Mosca and Quaranta 2017; Pirro and Castelli Gattinara 2018; Pirro 2019), and with pleas to resolutely focus on the intersection between protest and electoral politics (Hutter 2014; Castelli Gattinara and Pirro 2019; Portos et al. 2019).

Having taken stock of these insights, we ask: Do populist party voters engage in non-electoral forms of participation? Do value orientations and issue preferences affect their participation beyond voting? For the sake of our enquiry, we lay out three sets of hypotheses. The first set of hypotheses suggests that support for a populist party can lead to NEP. The second and third set of hypotheses reflect upon the possibility that value orientations and issue preferences, alongside vote for a populist party, could affect the degree non-electoral engagement.

Drawing on unique data on populist party voters across nine European countries, this study elaborates on their political engagement outside the ballot box. We specifically come to five key findings. First, populist party voters on the whole mobilise more than non-populist party voters. Second, left-wing voters resort more to NEP than supporters of right-wing parties. However, right-wing voters are not a fully demobilised set; populist right voters indeed engage more in NEP than non-populist right voters – and generally as much as left-wing voters. Third, populist right voters engage more in NEP than any other voters with authoritarian views, refining the common notion that participation outside the ballot box is primarily a left-libertarian affair. Fourth, while attitudes towards migrants do not substantially change the levels of NEP of populist right voters, pro-migrant attitudes prompt populist left voters to participate more beyond the ballot box. Fifth, populist right voters' endorsement of socioeconomic redistributive and egalitarian issues leads to NEP levels comparable to those of left-wing (either populist or non-populist) voters. Through the non-institutional participation of populist right voters, we may be then observing an unprecedented, all-round politicisation of populist politics, hence opening major prospects for the study of activism and populism.

Populism and participation

Populist actors have gained increasing prominence across post-war Europe. Older and newer populist formations in Italy – the Lega and the Movimento 5 Stelle (M5S) – coalesced to rule the country between 2018 and 2019, relying on the support of half of the Italian electorate. The illiberal turn that is sweeping through Central and Eastern Europe cannot be dissociated from populist

parties' rise to power. And seismic events like Brexit would be difficult to interpret without the influence exerted by the populist UK Independence Party (UKIP). As a result, populism has also become integral part of our political jargon. Correctly or not, the label has been attached to politicians, parties, movements, as well as voters of varying social backgrounds and ideological persuasions.

From whatever angle we approach the issue, populism is concerned with popular sovereignty, and the identification of two ideal loci of control: the government with its powers and the people as the ultimate source of authority in the state (Ochoa Espejo 2011). Populist parties and movements seek to mend the degrading of popular sovereignty, which is perceived to be corrupted by evil and self-serving elites. Populism presents a dualist worldview juxtaposing a righteous people and a treacherous elite, and prescribes that politics should be an expression of the general will of the people (Mudde 2004) as if 'democratic politics needed to be conducted differently and closer to the people' (Rovira Kaltwasser et al. 2017: 4). Populists therefore place a moral and antagonistic distinction between 'the people' and 'the elite' at the heart of their worldview, and we use the occurrence of such notions to locate actors within the populist set (Mudde 2017).

While deeming this aspect central for classification purposes, we must acknowledge the 'chameleonic character' and 'empty heart' of populism (Taggart 2000). This caveat has two broad implications. First, we recognise populist actors' ability to emerge in different socioeconomic and political contexts (as well as adapting to changing circumstances), without however confounding it with political opportunism (cf. Betz 1994). Second, we appreciate populism's 'thinness', by which it can be combined with additional beliefs such as nativism, socialism, liberalism, etc. (e.g. Mudde 2004; Abts and Rummens 2007; Zaslove 2008; Van Kessel 2015; Pirro 2018). We therefore speak of populist parties, movements, and supporters that could be located anywhere along the ideological left-right continuum (Mudde 2017: 39), irrespective of their context of origin. Populism's 'traveling capacity' (Sartori 1970) is indeed of the utmost importance in tackling engagement by voters of disparate populist parties.

Despite its repudiation of politics as the process for resolving conflict, populism is 'not without politics or apolitical' and 'is driven to engagement with politics but in a way that is at odds with that politics' (Taggart 2018: 81). While the success of anti-establishment appeals depends on populist actors' ability to convince their supporters that they are not part of the entrenched power structure (Barr 2009: 32; Meléndez and Rovira Kaltwasser 2019), political attitudes are also relevant for

populist party vote (Lubbers and Scheepers 2000; Van der Brug et al. 2000; Van der Brug 2003). However, populist political participation has been almost exclusively interpreted in terms of *electoral* participation (cf. Anduiza et al. 2019).

In this article, we argue for an all-round politicisation of populism, whereby it can lead to full – i.e. electoral as well as non-electoral – participation. After all, populism is omnipresent wherever there is representative politics, and it is strongly committed to active and direct participation (Taggart 2000). Therefore, populism's democratic character also reveals through political participation, which is 'the *elixir of life* for democracy' (Van Deth 2014: 350).

Our concern thus rests with political participation and its intersection with populism. Political participation serves as an umbrella concept for multiple activities (Huntington and Nelson 1976) ranging from electoral activities, such as turning out to vote and campaigning, to protest-oriented activities, such as joining a rally or boycotting certain products (Verba et al. 1995; Dalton 2008; Van Deth 2014). The consequences of political participation are manifold and largely dovetail with the idea that citizens with populist attitudes 'spare no effort in monitoring those in power' (Rovira Kaltwasser and Van Hauwaert 2020: 15): 'Through participation citizens voice their grievances and make their demands heard to the larger public; they also make governments accountable and politicians responsive. The venues open for such activities are multiple' (Teorell et al. 2007: 334).

We should stress that political participation is a ladder made up of several rungs of intensity, thus electoral and non-electoral participation represent a continuum in terms of political engagement (Van Deth 2014; Hutter and Kriesi 2013; Quaranta 2013). Different forms of participation are not mutually exclusive; to the contrary, those who participate in other ways are also likely to cast a ballot at elections (Verba and Nie 1972; Dalton 2008). In our study, we devote attention to NEP, which can be defined as engagement in political behaviour other than voting (Vráblíková 2014). NEP includes a wide array of forms of participation, such as demonstrating, petitioning, political consumerism, and online activism (Braun and Hutter 2016; Quaranta 2013; Graziano and Forno 2012; Earl et al. 2017).

Despite the ever-burgeoning literature connecting NEP to micro- and macro-level correlates (Hooghe and Marien 2013; Braun and Hutter 2016; Vráblíková 2014; Grasso and Giugni 2016; Giugni and Grasso 2019), little attention has been paid to the participation of *populist voters*. This is a relevant question not only for the stances and claims of those undertaking such actions, but also

timely, for one in four European voters had cast a vote for a populist party in recent times (Lewis et al. 2018).

Political participation can be a means of socio-political change, identification with a group, and/or expression of ideas and values (Klandermans and Mayer 2005; Tarrow 2011). In this regard, the analysis of intra-organisational activism showed that populist parties serve as mobilisation drivers and outlets (Pirro and Róna 2019; Whiteley et al. 2019), and recent studies on contemporary 'movement parties' drawn similarities between the populist left and right regarding their origins and modes of participation (della Porta et al. 2017; Pirro and Castelli Gattinara 2018). From the West European populist left (e.g. the Spanish Podemos) to the East European populist right (e.g. the Hungarian Jobbik), there is no shortage of parties geared towards engagement in the protest arena and catalysing grassroots participation. The interest prompted by these organisations precisely rests in the successful mobilisation of supporters in and out of the polls, as if they were able to re-politicise modes of participation overlooked by mainstream parties of the left and right. At the same time, studies on protest politics indicated that radicals of both the left and right tend to contact officials, campaign, persuade others, cooperate, and protest more than ideological moderates (Van der Meer et al. 2009; Torcal et al. 2016). With our contribution, we wish to move beyond the analysis of political radicals and delve deeper into the set of populist party voters, indeed arguing that they participate more at the non-electoral level compared to non-populist party voters.

While a few studies delved into the effects of ideological preferences on political action (e.g. Martin and Van Deth 2007; Teorell et al. 2007; Van der Meer et al. 2009), we take a step further and look at the *nexus between populist vote and NEP*. To be sure, reverse causality may be at play. This notwithstanding, the directionality of our expectations is grounded in theoretical and substantive knowledge. Political parties are indeed instruments of linkage between citizens and governments as much as channels of protest and revolution (Merkl 2005). In linking populism to political identity, Meléndez and Rovira Kaltwasser (2019: 522) argued that populist agency is instrumental to develop an anti-establishment political identity. In fact, unlike apathetic and politically disengaged individuals, anti-establishment voters are 'politically interested and prone to populist appeals' (Meléndez and Rovira Kaltwasser 2019: 530). Barr (2009: 37-38) also stressed that populists promote electoral or plebiscitary linkages to hold decision-makers accountable ('I can do it for you'). We however feel that this notion is part and parcel of representative politics and that populists also appeal to corrections based on increased citizen participation ('we can do it for ourselves'). Both linkages

ultimately fit the populist direct-democratic ideal, though from different – i.e. top-down vs. bottom-up – perspectives.

H1a: Voters of populist parties engage more in NEP than non-populist party voters.

While concerned with the mobilisation of populist party voters, we are equally interested to elaborate on differences between populist and non-populist voters within left and right blocs. As there is no such thing as the populist voter (Rooduijn 2018), we feel that intra-bloc variance can be quite revealing and should be investigated further. Moreover, a growing number of populist right organisations is spurring from the movement sector and articulating contentious politics in the protest arena. We might expect their supporters to engage in non-institutional modes of participation, thus matching the participation levels of 'traditionally mobilised' left-wing voters (Torcal et al. 2016). If proven correct, this would challenge notions on NEP as foremost prerogative of the left (Hutter and Kriesi 2013; Hutter 2014; Torcal et al. 2016), and indeed draw attention on the mobilising potential of the populist right (Mudde 2016).

H1b: Voters of populist left parties engage more in NEP than non-populist left party voters.

HIc: Voters of populist right parties engage more in NEP than non-populist right party voters.

Especially considering the patterns of NEP across the left-right divide, the analysis of protest politics has shown that, in order to mobilise citizens, the populist right prefers engagement in the electoral to the protest arena, while the political left promotes its claims in both at the same time (Kriesi et al. 2012; Hutter 2014; Hutter and Borbáth 2019). This may have to do with underlying values: right-wingers subscribe to authoritarian values, and favour orderly political action; left-wingers share libertarian values, hence preferring unconventional and protest activities (Hutter and Kriesi 2013: 293). As far as the emergence of new cleavages is concerned, the integration-demarcation argument places conflicts over cultural liberalism as one of the foundational elements structuring political competition in the age of globalisation (Kriesi et al. 2008). The populist politics of the left and right have largely drawn upon this dimension of conflict (Taggart 2000; Mudde 2004) and we wish to test whether the value orientation of different populist party voters affects their NEP. On top of arguments on the 'normalisation' of protest, which suggest that political protest has become integral part of contemporary life and is adopted by ever more diverse constituencies (Meyer and Tarrow 1998), it is worth noting that NEP also includes non-disruptive forms of participation (e.g. signing petitions

or discussing political opinions online). Therefore, there are certainly reasons to probe the participation (levels) of populist voters beyond the realm of left-libertarian politics.

H2a: Voters of populist left parties holding libertarian values engage more in NEP than non-populist left party voters.

H2b: Voters of populist right parties holding authoritarian values engage more in NEP than non-populist right party voters.

Another way to look at the structuring of populist conflict is considering specific issue positions. From a supply-side perspective, populist trademark issues fall within the areas of immigration (populist right) and wealth distribution (populist left), to the point that their criticism of elites and the political process can be funnelled through these issues (Mudde 2007; March 2011). As far as the demand for populist parties is concerned, attitudes towards immigrants and income redistribution have consistently predicted vote for populist right and populist left parties, respectively (Rooduijn 2018). These findings resonate with recent research on populist attitudes, according to which policy considerations on socioeconomic and redistributive issues, on the one hand, and anti-immigration, on the other, can moderate the effect of populist attitudes on populist party support (Van Hauwaert and Van Kessel 2018). As in the case of value orientations, we are interested to assess whether given policy preferences, consistent with the ideological profiles of the populist left and right, and capable of mobilising voters at the electoral level, can prompt political participation beyond voting.

H3a: Voters of populist left parties endorsing socioeconomic redistributive and egalitarian issues engage more in NEP than non-populist left party voters.

H3b: Voters of populist right parties opposing immigration engage more in NEP than non-populist right party voters.

Data and operationalisation

For our empirical analysis, we use data from the LIVEWHAT survey, which was conducted in 2015 across nine European countries including France, Germany, Greece, Italy, Poland, Spain, Sweden, Switzerland, and the United Kingdom (N=18,367). The data was collected *ad hoc* by the specialised polling agency YouGov, which administered online surveys between June and August 2015, using balanced country quotas in terms of sex, age, region, social class, and education level in order to

match national population statistics. This dataset has a unique advantage: it allows to build a richer-than-usual dependent variable to capture the frequency of NEP while giving information on both prospective and retrospective voting for populist parties at two electoral levels (national and European), as well as information on authoritarian-libertarian values and specific issue positions.

The dependent variable: level of NEP

Our dependent variable is the level of NEP. Following the standard approach in the literature, we conceive NEP as a matter of degree (Quaranta 2013; Hooghe and Marien 2013; Braun and Hutter 2016). In order to measure the level of NEP, we rely on information from 16 dummies that capture whether the respondent has engaged in non-electoral political activities in the last 12 months (Table 1). Our dependent variable includes some items that gauge non-electoral forms of political participation, which are similar to those used in the European Social Survey, the World Values Survey, and the International Social Survey Programme. Overcoming one long-standing limitation of these datasets regarding the study of NEP frequencies, our survey extends the traditional repertoire of actions, considering different platforms (both online and offline) and degrees of disruption. Thus, it also asks respondents whether they have struck, displayed or worn a logo or badge of a political campaign or organisation, resorted to ethical consumerism (i.e. buycotting), occupied spaces, used social media for political purposes, followed a political organisation on social media platforms, visited the website of a politician or party, used the Internet to search for political information, damaged public goods (e.g. broke windows, removed traffic signs, etc.), and used violence (e.g. clashed with the police). Although the actions above encompass a great deal of heterogeneity, we find that NEP compounds to a common, one-dimensional action repertoire (Quaranta 2013; Hooghe and Marien 2013; Vráblíková 2014; Kern et al. 2015; Braun and Hutter 2016). Following Vráblíková (2014: 212-213), we run a tetrachoric correlation matrix (Table AI, Appendix I), and then perform a factor analysis. Our items load strongly on one factor (Eigenvalue = 8.31), which accounts for as much as 62.56 per cent of the total variation, with all 16 factor loadings above the 0.60 threshold (Table A2, Appendix I). We thus build a summated rating scale for non-electoral political participation, which is robust (Cronbach's α = 0.83). The data and methodology used provide us with a unique advantage

_

 $^{^{1}}$ Since we are dealing with dummy variables, standard Pearson's r procedures that assume a normal distribution do not fit our data.

² Alternatively, we built a simple summated scale resulting from adding the (up to 16) forms of non-electoral political participation that a given individual might have engaged in – measured through yes/no variables. Results do not change in any substantial way (Table A5, Appendix I).

relative to the scant literature on the association between populism and NEP: we neither reduce non-electoral involvement to a participation/no-participation dichotomy nor we limit our analysis to the most widespread modes of political participation (cf. Anduiza et al. 2019).

<TABLE | HERE>

Explanatory variables and controls

We use one main predictor, i.e. populist party vote. We create a four-category indicator that takes into account the ideological stance of the party (I= populist right party voter; 2= non-populist right party voter; 3= non-populist left party voter; 4= populist left party voter), considering retrospective vote at the 2014 European Parliament (EP) election and prospective vote at the national level.³ Given the cases at hand and the timeframe of analysis, we identified a total of 21 populist parties, indeed assuming that it is possible to distinguish between populist and non-populist parties in each of the nine countries included in the study (Van Kessel 2015). Our classification of populist parties is consistent with the latest state of the art on populist parties in Europe (Rooduijn et al. 2019).⁴ In order to differentiate between populist and non-populist parties of the left and right we also rely on Chapel Hill Expert Surveys (Polk et al. 2017) and the validation of country experts contacted *ad hoc*. The full list of parties and relative categorisations is reported in Appendix I (Table A8).⁵ In a preliminary specification to test H1a, we use a simple populist vs. non-populist party voter dummy predictor – i.e., with no party breakdown in terms of left-right ideology.⁶

_

³ While acknowledging differences between the two types of elections, we believe that drawing on vote recalls and voting intentions provides a comprehensive picture of populist vote and NEP. Conversely, we did not rely on vote spells at previous national elections as they took place at varying time points, making cross-country comparisons problematic. Moreover, a number of relevant populist parties did not compete and/or had little support in the previous elections, e.g. *Podemos* in Spain.

⁴ The Italian M5S combines left-libertarian issues with mild nativist positions thus keeping an ideologically ambiguous profile (Pirro 2018). We have decided not to include M5S in either populist category as far as the main models are concerned with the four-category variable. We ran separate, alternative model specifications for Italian citizens with a dummy predictor that captures voting for M5S (Table A7, Appendix I). While there is a strong and positive effect of this variable (i.e. M5S voters engage more in NEP than Italians who vote for non-populist parties; see Model I, Table A7, Appendix I), none of the interactive hypotheses can be confirmed, indeed suggesting that the M5S constituency behaves differently from supporters of either populist left or right parties.

⁵ We have also excluded a number of more or less marginal extreme-right parties from our analysis on the basis of their opposition to the democratic constitutional order (*vis-à-vis* populist right parties) and the ensuing problems in associating them to the non-populist right (i.e. mostly, centre-right parties) – see Table A8, Appendix I.

⁶ The M5S is included in the models with populist/non-populist party vote dummies (Model I, Table 3; Model I, Tables A4-A5-A6, Appendix I).

As individuals have different views in terms of democratic freedoms and rights, we additionally consider how authoritarian or libertarian an individual is, drawing on the cultural liberalism dimension of conflict (Kriesi et al. 2008). After performing a factor analysis, we built a summated rating scale for authoritarian-libertarian attitudes through placement of one's views along five different items. Finally, we distinguish between those cultural and economic dimensions associated with support for populist parties along the left-right ideological divide (Hutter and Kriesi 2013; Van Hauwaert and Van Kessel 2018). An II-point scale measures support for anti-immigrant attitudes. Following Van Hauwaert and Van Kessel (2018), we use five indicators to create an economic issue positions index.

In line with the literature on the determinants of NEP, we include a number of control variables in order to strengthen our arguments against alternative explanations. Among these variables, we distinguish different groups: biographical availability, grievances, political values, and network exposure (Schussman and Soule 2005; Dalton et al. 2010; Vráblíková 2014). Table 2 summarises the descriptive statistics.

<TABLE 2 HERE>

First, we know that enhanced resources are associated with increased prospects for citizens' engagement in political action (Verba and Nie 1972; Verba et al. 1995; Dalton 2008). Specifically, certain biographical features and personal constraints reduce the costs and risks of NEP, such as respondent's age, education, gender, and the presence of children (Schussman and Soule 2005: 1088; Verba and Nie 1972; Verba et al. 1995). Gender is measured through a dummy variable (I= female; 0= male). Similarly, we use a dummy to capture whether the respondent (or her partner) currently have children under 18 years old living in the household (I= yes; 0= otherwise). A continuous indicator captures the age of the respondent. A 9-point scale measures the highest educational level attained by the respondent, ranging from "primary school or less" to "PhD or equivalent".

_

⁷ These five items reflect the respondent's personal views on 11-point scales. Overall, the authoritarian-libertarian scale of our dataset is richer than any other we could build through existing datasets.

 $^{^8}$ The level of correlation between anti-immigrant attitudes and the authoritarian-libertarian index is moderate (Pearson's r= 0.37). Therefore, we report alternative specifications.

⁹ Using information on five statements measured through 0-10 scales, we run a Principal Component Analysis (PCA) and build a weighted summated index (Eigenvalue= 2.00, one-component solution: Cronbach's α ~0.6; see Appendix II). ¹⁰ We have also controlled for potential quadratic effects, without finding any significant results.

Second, the respondent's personal experiences of hardship and adverse economic circumstances could determine not only whether she decides to punish the incumbent by voting for the challenger (Lewis-Beck and Stegmaier 2000) but also whether she engages in non-electoral forms of action (Portos et al. 2019). A 1-10 increasing scale is used to capture the net monthly income level of the respondent's household. Although material conditions may be relevant, grievances are socially constructed, thus considering how they are perceived is also important (Kern et al. 2015). Hence, a 0-11 summated indicator with both objective and subjective aspects accounts for the worsening job conditions of the respondents.

Third, certain political attitudes related to political engagement could similarly predict NEP (Beissinger 2013: 575; Dalton et al. 2010). Political interest is captured through an ordinal variable that consists of a 1-4 increasing scale. We then consider satisfaction with democracy, which is measured through an increasing 0-10 scale.¹¹⁻¹² Based on a 5-point scale that measures the extent of agreement with the statement "people like me don't have any say about what the government does" (I= strongly disagree; 5= strongly agree).

Finally, social capital and network exposure are important predictors of participation (Verba et al. 1995; Schussman and Soule 2005; Beissinger 2013). A 1-4 ordinal variable that ranges from "less than once" to "almost every day" captures how often the respondent met with friends who do not live in the same household during the last month. We control for party membership through a dummy variable, plus belonging to social movement organisations through a 11-point summated index (see Appendix II). We also include a dummy variable on the status of the populist party, assuming that their role as incumbent could dissuade their voters from engaging in forms of grassroots mobilisation (Torcal et al. 2016). Finally, we account for the specific (e.g. institutional, historical, cultural) characteristics of each country that might be correlated with NEP through country fixed effects.

¹¹ Besides political interest and perceived efficacy, trust in political institutions can be an important predictor of extrainstitutional political participation (Braun and Hutter 2016). Our survey has information on ten indicators related to institutional trust, so we can build a weighted summated scale (Cronbach's α = 0.91; Eigenvalue= 5.60, one-item solution; 55.99 per cent of total variance explained; see Appendix II). While we do not include the institutional trust index in the reported models due to concerns of over-specification, its inclusion does not change our findings.

¹²Alternatively, we created an index to control for internal political efficacy. The three indicators combined in the index happen to be inter-correlated (0.51 < Pearson's r < 0.65). The PCA conducted offers a one-component solution (Eigenvalue= 2.19; 73.12 per cent of total variance explained). The scale reliability coefficient falls within acceptable standards (Cronbach's α = 0.81). While the internal efficacy index is not correlated with the indicator of external political efficacy (Pearson's r= -0.03), it is highly correlated with political interest (Pearson's r> 0.50), thus we omit it due to possible multicollinearity.

Empirical results and discussion

We start from the premise that electoral and non-electoral participation are indeed part of the same continuum (Model I, Table A3, Appendix I). The histogram in Figure A1 (Appendix I) then shows that the NEP dependent variable is not normally distributed. As most people's engagement in non-electoral activities is limited, mean values of the NEP index are low (see Tables 1-2). Also, data are strongly skewed to the right. Further evidence confirms that there is overdispersion, thus a negative binomial regression seems the most appropriate modelling strategy. We take voting in the next national election to build the four-category populist electoral support variable (Table 3). In Models 1-2, we present the full additive specification, including authoritarian-libertarian values, as well as covariates related to biographical availability, grievances, political attitudes, and social capital and networks. While in Model I we use the populist/non-populist party vote dummy variable, we use the main (four-category) indicator of populist party vote in Model 2 (Table 3). On top of the variables included in the full additive specification, we incorporate the interaction between authoritarian-libertarian values and populist party vote in Model 3 (Table 3). Finally, we add the interactive models between populist voting and attitudes towards migrants and the economic issue positions index in Models 4 and 5, respectively (Table 3).

<TABLE 3 HERE>

Besides educational level, age, and worsening job conditions, we find that some variables related to social network exposure and political attitudes are positively associated with the intensity of NEP. Meeting often with friends, party and social movement organisation membership, ¹⁶ political efficacy, democratic dissatisfaction and especially political interest increase the levels of NEP; these results are robust across all model specifications. We also see that libertarian attitudes are associated with

_

 $^{^{13}}$ We run a test of the overdispersion parameter alpha. Overdispersion happens when the conditional variance exceeds the conditional mean. When the overdispersion parameter is zero, the negative binomial distribution is equivalent to a Poisson distribution ($\alpha = 0$). As alpha is significantly different from zero, we conclude that the Poisson distribution is not the most suitable modelling strategy.

¹⁴ As a robustness check, we replicate the negative binomial specifications with OLS regressions (estimated with robust standard errors; Table A4, Appendix I).

¹⁵ For the average of authoritarian-libertarian values, anti-immigration, and economic issue position scales by populist vote, see Figures A3.1-A3.2-A3.3 (Appendix I).

 $^{^{16}}$ As the level of correlation between party and organisational membership is moderate (Pearson's r= 0.46), we do not include it in the main models due to endogeneity concerns, but we include it in Models 3-4-5 (Table A3, Appendix I). We report the double interaction between populist voting and attitudes towards migrants, and populist voting and economic issue positions in Model 2, Table A3, Appendix I.

higher levels of NEP (Model 2, Table 3). These results are consistent with earlier findings (e.g. Grasso and Giugni 2016; Torcal et al. 2016; Hutter and Kriesi 2013).

Broadly speaking, we observe that populist voters tend to engage more in NEP activities, in line with H1a.¹⁷ However, in light of the results from Model 2 (Table 3; see also Figure 1), we cannot confirm that voters of populist left parties engage more in NEP than non-populist left voters (H1b). Populist party support is conversely a crucial factor in deciphering NEP in the case of right-wing voters; voters of populist right forces participate more at the non-electoral level compared to non-populist right voters (H1c). While the predicted values in the NEP rating scale is 1.86 for voters of populist right parties, it decreases to 1.53 for supporters of non-populist right forces (Figure 1). This finding echoes the burgeoning literature on movement parties, which calls attention to the investments in grassroots politics by populist radical right parties and the prospects they might offer in terms of political socialisation (Pirro and Castelli Gattinara 2018; Pirro and Róna 2019).

<FIGURE | HERE>

Populist party vote however acquires own standing when put in interaction with authoritarian-libertarian values and/or coherent issue positions, thus suggesting that the relationship between populism and NEP is generally better understood when vote is bundled with one's values and policy preferences. Holding issue positions that are consistent with the ideological orientation of the populist party of preference crucially enhances our understanding of the level of mobilisation outside the ballot box.

As anticipated, our second set of hypotheses concerns the interactive effects of populist party vote and authoritarian-libertarian values on NEP. While not entirely independent from positioning in terms of left and right, we find strong evidence in support of the authoritarian-libertarian dimension as a predictor of NEP. Although this finding resonates with previous research findings (e.g. Hutter and Kriesi 2013; Grasso and Giugni 2016), it is worth noting that our authoritarian-libertarian index is based on five items and thus offers a more exhaustive outlook on social values than proxies based on cultural liberalism and immigration alone. The interaction between populist party vote and authoritarian-libertarian values goes a long way in explaining the degree of NEP. Populist left voters holding libertarian views clearly engage more in NEP than non-populist right supporters but not

¹⁷ For the average values of NEP by populist vote, see Figure A2 (Appendix I).

more than non-populist left voters. Empirical evidence is thus mixed and we cannot confirm H2a. Conversely, populist right voters subscribing to authoritarian values resort more to NEP than non-populist voters of the right (as well as left-wing voters), hence confirming H2b.

Reporting extreme authoritarian values is associated with higher values of NEP among populist right voters *vis-à-vis* non-populist party voters (or populist left, for that matter; see Figure 2). Far from demobilised, our results suggest that populist rightists are the subset of voters mobilising the most beyond the ballot box among those holding authoritarian views. Yet, this effect does not work the same way for those holding libertarian values, as both populist and non-populist party supporters of the left report very high levels of NEP. While the levels of the NEP index remain constant along the authoritarian-libertarian dimension for populist right supporters (from 1.78 to 1.73 when the values of the authoritarian-libertarian axis are at 0 and 3.6, respectively), they increase dramatically as both non-populist and populist left voters rank higher on libertarian values (from .99 and 1.30 to 2.69 and 2.83, respectively). This finding nicely complements our additive model, demonstrating that we cannot quite speak of a neat partition between a libertarian left that mobilises in the protest and electoral arenas and an authoritarian right that solely embarks on institutional participation (cf. Hutter and Kriesi 2013; Van der Meer et al. 2009). We are therefore compelled to refine notions on the left-wing dominance of the protest arena (Torcal et al. 2016) factoring in vote for populist right parties and linked value orientations.

<FIGURE 2 HERE>

With regard to the third set of hypotheses, we cannot confirm that voters of populist left parties endorsing socioeconomic redistributive and egalitarian issues engage more in NEP than non-populist left voters (H3a; Model 5, Table 3; Figure 4). However, supporters of populist right parties endorsing anti-migrant attitudes clearly do so *vis-à-vis* non-populist right voters, thus corroborating H3b (Model 4, Table 3; Figure 3). Levels of NEP dramatically increase for (populist or non-populist) left supporters as they turn more pro-migrant. In sharp contrast, populist right supporters' endorsement of redistributive and egalitarian issues increases engagement in NEP in relation to non-populist right voters. Therefore, NEP increases as more 'leftist' economic policy preferences are shared by leftwing supporters. Similarly, populist right supporters who report 'leftist' economic policy preferences participate more than non-populist right voters outside the ballot box. Non-populist rightists simply do not mobilise around such issues, suggesting that centre-right parties are still perceived as advocates of free enterprise and deregulation. At the same time, populist right voters' NEP levels

might indicate a progressive demand for economic paternalism and (selective) welfarism, which would be consistent with the policy proposals of some populist (radical) right parties across Europe (e.g. Otjes et al. 2018).

These are notable pieces of evidence challenging the different logics underlying mobilisation of the populist left and right, which have so far seen supporters of radical political alternatives grounding their decision to (not) participate on the basis of discording issue preferences (Hutter and Kriesi 2013). Essentially, while generally confirming previously held notions on the political participation and activism of the left, our findings provide novel and compelling evidence for a politicisation of the populist right beyond the electoral arena.

Conclusion

The scholarship on populism is at the crossroads. The consolidation of the ideational approach (Mudde 2017) brought a significant degree of consensus at the definitional level, which will hopefully lead to progressively less contentious classifications of populist parties and movements around the globe. There are also important developments to note with regard to the analysis of the 'demand side' of populism. While the familiarity with the electoral politics of populism is therefore at an unprecedented high, attention to non-electoral forms of mobilisation is still rare. We attribute this lacuna to the most direct and visible consequences of populist party exploits (i.e. their ever-larger share of seats in parliaments) and the view that populist party voters are motivated by distrust and protest, while remaining largely apathetic. On the one hand, recent evidence suggested that populist party voters are driven by specific socio-economic and cultural concerns consistent with the agendas of populist parties of preference (Van Hauwaert and Van Kessel 2018). On the other, contributions focusing on the political participation of the left and right have almost unequivocally interpreted mobilisations in the protest arena as a leftist/libertarian trademark (Hutter and Kriesi 2013). We took up these cues to explore value- and issue-related aspects underlying the demand side of populism beyond the ballot box.

¹⁸ Marginal effects are plotted in Figures A8-A9-A10 (Appendix I). If we replace the populist voting predictor in the next national election with vote recalls in the last election for the EP, our results do not change in any substantial way. See Table A6 (Appendix I); Figures A4-A5-A6-A7 (Appendix I).

In our investigation of the non-electoral politics of populism, we particularly focused on populism's ability to prompt full political engagement (Taggart 2018). Hence, we had been not only concerned with the aspect of NEP and whether populist party voters engage at the non-electoral level, but also with the actual degree of their participation. Our analysis returned a number of key findings on the relationship between populism and NEP, indicating that populist party voters value casting votes in elections as much as unconventional non-electoral politics. In actual fact, populist party voters tend to engage more in NEP than non-populist party voters. Delving deeper into the type of populist party voted, as well as individual value orientations or issue preferences, we found that left-wing people tend to mobilise more at the non-electoral level. In essence, the evidence presented corroborates previous work on left-wing participation outside the ballot box (Torcal et al. 2016).

Our study however unveils previously unexplored participation patterns within the populist right. We have indeed demonstrated that populist right voters: a) engage more in non-institutional participation than non-populist right voters — and generally as much as left-wing voters; b) are the most mobilised subset among voters holding authoritarian views; c) resort to more NEP than non-populist voters when positions on immigration are considered; and d) also participate more vis-à-vis non-populist rightists on the basis of economically leftist orientations. While providing initial empirical evidence of the broad-ranging politicisation and non-institutional participation of populist right voters, these aspects prompt us to delve deeper into the movement strategies of the populist right and its investments at the grassroots level.

The article additionally opens avenues for further enquiry. More research is necessary to unveil the association between populist behaviour and NEP, including not only the role that income and education play as moderating variables (Anduiza et al. 2019), but also political sophistication and social network exposure. Although more exhaustive evidence is necessary to exclude the reverse causality hypothesis, our findings are substantiated theoretically and are robust across a number of model specifications. In conclusion, our study critically places NEP at the heart of populism in general, and populist right politics in particular, enhancing an otherwise partial understanding of one of the pressing phenomena of our times. While challenging the common notions of populism as inherently distrustful and apathetic, and protest as an exclusive practice of the left, populist politics are expanding beyond the electoral arena and to the right. No matter how reluctantly political, populism is gaining foothold through non-electoral participation and displaying margins for all-round politicisation.

References

- Abts, K., and S. Rummens (2007). 'Populism versus democracy', Political Studies, 55:2, 405-424.
- Anduiza, E., M. Guinjoan, and G. Rico (2019). 'Populism, participation, and political equality', European Political Science Review, 11:1, 109-124.
- Barr, R.R. (2009). 'Populists, outsiders and anti-establishment politics', Party Politics, 15:1, 29-48.
- Beissinger, M. (2013). 'The semblance of democratic revolution: Coalitions in Ukraine's Orange Revolution', *American Political Science Review*, 107:3, 574-592.
- Betz, H.G. (1994). Radical Right-Wing Populism in Western Europe. Basingstoke: Palgrave Macmillan.
- Betz, H.G. (2003). 'The growing threat of the radical right', in P.H. Merkl and L. Weinberg (eds.) Right-Wing Extremism in the Twenty-First Century. London: Frank Cass, 74-93.
- Castelli Gattinara, P., and A.L.P. Pirro (2019). 'The far right as social movement', *European Societies*, 21:4, 447-462.
- Dalton, R.J. (2008). 'Citizenship norms and the expansion of political participation', *Political Studies*, 56:1, 76-98.
- Dalton, R.J., A. van Sickle, and S. Weldon (2010). 'The individual-institutional nexus of protest behaviour', *British Journal of Political Science*, 40:1, 51-73.
- della Porta, D., J. Fernández, H. Kouki, and L. Mosca (2017). Movement Parties against Austerity. Cambridge: Polity.
- Earl, J., T.V. Maher, and T. Elliot (2017). 'Youth, activism, and social movements', *Sociology Compass*, DOI: 10.1111/soc4.12465.
- Giugni, M., and M.T. Grasso (2019). 'Party membership and social movement activism: A macromicro analysis', *Party Politics*, DOI: 10.1177/1354068818823446.
- Grasso, M.T., and M. Giugni (2016). 'Protest participation and economic crisis: The conditioning role of political opportunities', European Journal of Political Research, 55:4, 663-680.
- Graziano, P.R., and F. Forno (2012). 'Political consumerism and new forms of political participation: The Gruppi di Acquisto Solidale in Italy', *The ANNALS of the American Academy of Political and Social Science*, 644:1, 121-133.
- Huntington, S.P., and J.M. Nelson (1976). *No Easy Choice: Political Participation in Developing Countries*. Cambridge: Harvard University Press.
- Hutter, S. (2014). Protesting Culture and Economics in Western Europe: New Cleavages in Left and Right Politics. Minneapolis: University of Minnesota Press.
- Hutter, S., and E. Borbáth (2019). 'Challenges from left and right: The long-term dynamics of protest and electoral politics in Western Europe', *European Societies*, 21:4, 487-512.
- Hutter, S., and H. Kriesi (2013). 'Movements of the left, movements of the right reconsidered', in J. van Stekelenburg, C. Roggeband, and B. Klandermans (eds.) *The Future of Social Movement Research: Dynamics, Mechanisms, and Processes*. Minneapolis: University of Minnesota Press, 281-298.
- Kioupkiolis, A. (2016). 'Podemos: The ambiguous promises of left-wing populism in contemporary Spain', *Journal of Political Ideologies*, 21:2, 99-120.
- Kioupkiolis, A., and G. Katsambekis (2018). 'Radical left populism from the margins to the mainstream: A comparison of Syriza and Podemos', in O.G. Augustín and M. Briziarelli (eds.) *Podemos and the New Political Cycle*. Basingstoke: Palgrave Macmillan, 201-226.
- Kitschelt, H. (2006). 'Movement parties', in R.S. Katz and W. Crotty (eds.) *Handbook of Party Politics*. Thousand Oaks: Sage, 278-290.

- Kriesi, H., E. Grande, R. Lachat, M. Dolezal, S. Bornschier, and T. Frey (2008). West European Politics in the Age of Globalization. Cambridge: Cambridge University Press.
- Kriesi, H., E. Grande, M. Dolezal, M. Helbling, D. Höglinger, S. Hutter, and B. Wüest (2012). *Political Conflict in Western Europe*. Cambridge: Cambridge University Press.
- Klandermans, B., and N. Mayer (eds.)(2005). Extreme Right Activists in Europe: Through the Magnifying Glass. London: Routledge.
- Lewis, P., S. Clarke, C. Barr, J. Holder, and N. Kommenda (2018). 'Revealed: one in four Europeans vote populist', *The Guardian*, 20 November, available at https://www.theguardian.com/world/ng-interactive/2018/nov/20/revealed-one-in-four-europeans-vote-populist.
- Lewis-Beck, M. S., and M. Stegmaier (2000). 'Economic determinants of electoral outcomes', *Annual Review of Political Science*, 3, 183-219.
- Lubbers, M., and P. Scheepers (2000). 'Individual and contextual characteristics of the German extreme right-wing vote in the 1990s. A test of complementary theories', *European Journal of Political Research*, 38:1, 63-94.
- March, L. (2011). Radical Left Parties in Europe. London: Routledge.
- Martin, I., and J.W. Van Deth (2007). 'Political involvement', in J.W. van Deth, J.R. Montero, and A. Westholm (eds.) *Citizenship and Involvement in European Democracies: A comparative analysis*. London: Routledge, 303-333.
- Meléndez, C., and C. Rovira Kaltwasser (2019). 'Political identities: The missing link in the study of populism', *Party Politics*, 25:4, 520-533.
- Merkl, P.H. (2005). 'Linkage, or what else? The place of linkage theory in the study of political parties', in A. Römmele, D.M. Farrell, and P. Ignazi (eds.) *Political Parties and Political Systems: The Concept of Linkage Revisited.* Praeger: Westport, CT, 3-16.
- Meyer, D.S., and S. Tarrow (1998). 'A movement society: Contentious politics for a new century', in D.S. Meyer and S. Tarrow (eds.) *The Social Movement Society: Contentious Politics for a New Century*. Lanham: Rowman & Littlefield, 1-28.
- Mosca, L., and M. Quaranta (2017). 'Voting for movement parties in Southern Europe: The role of protest and digital information', *South European Society and Politics*, 22:4, 427-446.
- Mudde, C. (2004). 'The populist zeitgeist', Government and Opposition, 39:4, 541-563.
- Mudde, C. (2007). Populist Radical Right Parties in Europe. Cambridge: Cambridge University Press.
- Mudde, C. (2010). 'The populist radical right: A pathological normalcy', West European Politics, 33:6, 1167-1186.
- Mudde, C. (2016). 'Conclusion', in C. Mudde (ed.) *The Populist Radical Right: A Reader*. London: Routledge, 609-620.
- Mudde, C. (2017). 'Populism: An ideational approach', in C. Rovira Kaltwasser, P. Taggart, P. Ochoa Espejo, and P. Ostiguy (eds.) *The Oxford Handbook of Populism*. Oxford: Oxford University Press, 27-47.
- Ochoa Espejo, P. (2011). The Time of Popular Sovereignty: Process and the Democratic State. University Park: Penn State Press.
- Otjes, S., G. Ivaldi, A.R. Jupskås, and O. Mazzoleni (2018). 'It's not economic interventionism, stupid! Reassessing the political economy of radical right-wing populist parties', Swiss Political Science Review, 24:3, 270-290.

- Pirro, A.L.P. (2018). 'The polyvalent populism of the 5 Star Movement', *Journal of Contemporary European Studies*, 26:4, 443-458.
- Pirro, A.L.P. (2019). 'Ballots and barricades enhanced: Far-right 'movement parties' and movement-electoral interactions', *Nations and Nationalism*, 25:3, 782-802.
- Pirro, A.L.P., and P. Castelli Gattinara (2018). 'Movement parties of the far right: The organization and strategies of nativist collective actors', *Mobilization: An International Quarterly*, 23:3, 367-383.
- Pirro, A.L.P., and D. Róna (2019). 'Far-right activism in Hungary: Youth participation in Jobbik and its network', *European Societies*, 21:4, 603-626.
- Polk, J., J. Rovny, R. Bakker, E. Edwards, L. Hooghe, S. Jolly, J. Koedam, F. Kostelka, G. Marks, G. Schumacher, M. Steenbergen, M. Vachudova, and M. Zilovic (2017). 'Explaining the salience of anti-elitism and reducing political corruption for political parties in Europe with the 2014 Chapel Hill Expert Survey data', Research & Politics, 4:1, 1-9.
- Portos, M., L. Bosi, and L. Zamponi (2019). 'Life beyond the ballot box: the political participation and non-participation of electoral abstainers', *European Societies*, DOI: 10.1080/14616696.2019.1610785.
- Quaranta, M. (2013). 'Measuring political protest in Western Europe: Assessing cross-national equivalence', European Political Science Review, 5:3, 457-482.
- Rico, G., M. Guinjoan, and E. Anduiza (2017). 'The emotional underpinnings of populism: How anger and fear affect populist attitudes', Swiss Political Science Review, 23:4, 444-461.
- Rooduijn, M. (2018). 'What unites the voter bases of populist parties? Comparing the electorates of 15 populist parties', *European Political Science Review*, 10:3, 351-368.
- Rooduijn, M., S. van Kessel, C. Froio, A.L.P. Pirro, S. de Lange, D. Halikiopoulou, P. Lewis, C. Mudde, and P. Taggart (2019). The PopuList: An Overview of Populist, Far Right, Far Left and Eurosceptic Parties in Europe. Retrieved from: http://www.popu-list.org.
- Rovira Kaltwasser, C., P. Taggart, P. Ochoa Espejo, and P. Ostiguy (2017). 'Populism: An overview of the concept and the state of the art', in C. Rovira Kaltwasser, P. Taggart, P. Ochoa Espejo, and P. Ostiguy (eds.) *The Oxford Handbook of Populism*. Oxford: Oxford University Press, I-24.
- Rovira Kaltwasser, C., and S.M. van Hauwaert (2020). 'The populist citizen: Empirical evidence from Europe and Latin America', European Political Science Review, 12:1, 1-18.
- Sartori, G. (1970). 'Concept misformation in comparative politics', *American Political Science Review*, 64:4, 1033-1053.
- Schussman, A., and S. Soule (2005). 'Process and protest: Accounting for individual protest participation', Social Forces, 84:2, 1083-1108.
- Taggart, P. (2000). Populism. Buckingham: Open University Press.
- Taggart, P. (2018). 'Populism and 'unpolitics', in G. Fitzi, J. Mackert, and B. Turner (eds.) *Populism and the Crisis of Democracy*. London: Routledge, 79-87.
- Tarrow, S. (2011). Power in Movement: Social Movements and Contentious Politics. Third Edition. Cambridge: Cambridge University Press.
- Teorell, J., M. Torcal, and J.R. Montero (2007). 'Political participation: Mapping the terrain', in J.W. van Deth, J.R. Montero, and A. Westholm (eds.) *Citizenship and Involvement in European Democracies: A comparative analysis*. London: Routledge, 334-357.

- Torcal, M., T. Rodon, and M.J. Hierro (2016). 'Word on the street: The persistence of leftist-dominated protest in Europe', West European Politics, 39:2, 326-350.
- Van der Brug, W. (2003). 'How the LPF fuelled discontent: Empirical tests of explanations of LPF support', *Acta Politica*, 38:1, 89-106.
- Van der Brug, W., M. Fennema, and J. Tillie (2000). 'Anti-immigrant parties in Europe: Ideological or protest vote?'. European Journal of Political Research, 37:1, 77-102.
- Van der Meer, T.W.G., J.W. van Deth, and P.L.H. Scheepers (2009). 'The Politicized Participant: Ideology and Political Action in 20 Democracies', *Comparative Political Studies*, 42:11, 1426-1457.
- Van Deth, J.W. (2014). 'A conceptual map of political participation', Acta Politica, 49:3, 349-367.
- Van Hauwaert, S.M., and S. van Kessel (2018). 'Beyond protest and discontent: A cross-national analysis of the effect of populist attitudes and issue positions on populist party support', European Journal of Political Research, 57:1, 68-92.
- Van Kessel, S. (2015). Populist Parties in Europe: Agents of Discontent? Basingstoke: Palgrave Macmillan.
- Verba, S., and N.H. Nie (1972). Participation in America: Political Democracy and Social Equality. New York: Harper & Row.
- Verba, S., K.L. Schlozman, and H.L. Brady (1995). Voice and Equality: Civic Voluntarism in American Politics. Cambridge, MA: Harvard University Press.
- Vráblíková, K. (2014). 'How context matters? Mobilization, political opportunity structures, and nonelectoral political participation in old and new democracies', *Comparative Political Studies*, 47:2, 203-229.
- Whiteley, P., E. Larsen, M. Goodwin, and H. Clarke (2019). 'Party activism in the populist radical right: The case of the UK Independence Party', *Party Politics*, DOI: 10.1177/1354068819880142.
- Zaslove, A. (2008). 'Here to stay? Populism as a new party type', European Review, 16:3, 319-336.

Table I: Descriptive statistics: Dummies with information on the I6 items of NEP

| | Obs. | Mean | S.D. | Min. | Max. |
|---------------------------|-------|------|------|------|------|
| Contacted politician | 18368 | .13 | .34 | 0 | I |
| Donated money | 18368 | .09 | .28 | 0 | 1 |
| Displayed logo | 18368 | .08 | .28 | 0 | I |
| Signed petition | 18368 | .33 | .47 | 0 | I |
| Boycotted | 18368 | .25 | .43 | 0 | 1 |
| Buycotted | 18368 | .22 | .41 | 0 | 1 |
| Attended meeting | 18368 | .09 | .29 | 0 | 1 |
| Demonstrated | 18368 | .11 | .31 | 0 | 1 |
| Struck | 18368 | .06 | .23 | 0 | 1 |
| Occupied | 18368 | .02 | .15 | 0 | 1 |
| Damaged things | 18368 | .01 | .10 | 0 | 1 |
| Used violence | 18368 | .01 | .10 | 0 | 1 |
| Discussed opinions online | 18368 | .26 | .44 | 0 | 1 |
| Joined groups online | 18368 | .12 | .33 | 0 | 1 |
| Visited political website | 18368 | .31 | .46 | 0 | - 1 |
| Searched info online | 18368 | .48 | .50 | 0 | I |

Table 2: Descriptive statistics: dependent variable, predictors and controls

| | Obs. | Mean | S.D. | Min. | Max. |
|--|-------|-------|-------|-----------|-------|
| NEP rating scale | 18368 | 1.82 | 2.07 | 0 | 11.50 |
| NEP simple scale | 18368 | 2.57 | 2.89 | 0 | 16 |
| Populist vote national dummy | 11936 | .42 | .49 | 0 | I |
| Populist vote (national prospective; ref.: populist right) | | | | | |
| Non-populist right | 11397 | .29 | .45 | 0 | |
| Non-populist left | 11397 | .32 | .47 | 0 | I |
| Populist left | 11397 | .13 | .33 | 0 | I |
| Populist vote EP dummy | 9587 | .36 | .48 | 0 | 1 |
| Populist vote (EP retrospective; ref.: populist right) | | | | | |
| Non-populist right | 9128 | .32 | .47 | 0 | I |
| Non-populist left | 9128 | .36 | .48 | 0 | I |
| Populist left | 9128 | .11 | .32 | 0 | I |
| Authoritarian-libertarian values | | 2.21 | .76 | 0 | 3.88 |
| Attitudes towards migrants | 17293 | 5.12 | 2.94 | 0 | 10 |
| Economic issue position | 16411 | 1.59 | .84 | 27 | 3.96 |
| Biographical aspects | | | | | |
| Gender | 18368 | .53 | .50 | 0 | 1 |
| Age | 18368 | 44.46 | 14.89 | 18 | 95 |
| Education | 18368 | 4.68 | 1.87 | I | 9 |
| Children | 18368 | .22 | .42 | 0 | I |
| Grievances | | | | | |
| Income | 15630 | 4.81 | 2.74 | I | 10 |
| Job crisis | 17357 | 3.47 | 3.01 | 0 | Ш |
| Political values | | | | | |
| Interest | 18019 | 2.77 | .86 | I | 4 |
| External efficacy | 18368 | 3.24 | 1.21 | I | 5 |
| Democratic satisfaction | 17608 | 4.72 | 2.62 | 0 | 10 |
| Social capital & networks | | | | | |
| Party membership | 18368 | .12 | .33 | 0 | I |
| SMO membership | 18368 | .90 | 2.05 | 0 | 10 |
| Friends | 18368 | 2.32 | .94 | I | 4 |
| Incumbent (EU) | 11927 | .06 | .23 | 0 | I |
| Incumbent (national) | 15926 | .06 | .23 | 0 | |

Table 3: Negative binomial regressions (DV= NEP rating scale; *p<0.05, **p<0.01, ***p<0.001)

| Populist vote national dummy | | MODEL I | | MODEL 2 | | MODEL 3 | | MODEL 4 | | MODE | L 5 |
|---|---|---------|------|----------|------|--|------|---------|------|-------------|------|
| Populist vote national (ref.: pop. right) | | Coef. | S.E. | Coef. | S.E. | Coef. | S.E. | Coef. | S.E. | Coef. | S.E. |
| Pop., vote nat:: non-pop. right Pop. vote nat:: non-pop. left Pop. vote nat:: pop. vote nat:: pop. left Pop. vote nat:: p | Populist vote national dummy | .12*** | .02 | | | | | | | | |
| Pop. vote nat:: non-pop. left | Populist vote national (ref.: pop. right) | | | | | | | | | | |
| Pop. vote nat.: pop. left | Pop. vote nat.: non-pop. right | | | 19*** | .03 | 33*** | .08 | 25*** | .05 | 10 | .05 |
| Authoritarian-libertarian values Populist vote national**authoritarian-libertarian values Non-pop, left*auth-libertarian values Non-pop, left*auth-libertarian values Populist vote national**anti-immigration Non-pop, left*auth-immigration Non-pop, left*anti-immigration Non-pop, left*anti-immigration Non-pop, left*anti-immigration Pop, left*ant | Pop. vote nat.: non-pop. left | | | .04 | .03 | 58 *** | .09 | 23*** | .09 | 19** | .06 |
| Populist vote national*authoritarian-libertarian values Non-pop. right*auth-libertarian values Non-pop. left*auth-libertarian values Pop. left*auth-limingration | Pop. vote nat.: pop. left | | | .14** | .05 | 3 l ** | .11 | .09 | .07 | 03 | .08 |
| Non-pop. right*authlibertarian values Non-pop. left*authlibertarian values Pop. left*authlibertarian values | Authoritarian-libertarian values | .19*** | .01 | .15*** | .01 | - .01 | .03 | | | | |
| Non-pop. right*authlibertarian values Non-pop. left*authlibertarian values Pop. left*authlibertarian values | Populist vote national*authoritarian-libertarian values | | | | | | | | | | |
| Non-pop. left*authlibertarian values | | | | | | .09* | .04 | | | | |
| Pop. left*auth-libertarian values Attitudes towards migrants Populist votre national*anti-immigration Non-pop. left*anti-immigration Populist votre national*anti-immigration Non-pop. left*anti-immigration Non-pop. left*anti-immigration Non-pop. left*anti-immigration Non-pop. left*economic issue position N | | | | | | .29*** | .04 | | | | |
| Attitudes towards migrants Populist vote national*anti-immigration Non-pop, left*anti-immigration Populist vote national**economic issue position Non-pop, left*economic issue position | | | | | | .22*** | .04 | | | | |
| Populist vote national [®] anti-immigration Non-pop. right [®] anti-immigration Pop. left [®] anti-immigration Pop. left [®] anti-immigration Image: Common Pop. left Partition Pop. left Partiti | · | | | | | | | .00 | .01 | .03*** | .00 |
| Non-pop. left*anti-immigration Non-pop. left*anti-immigration Non-pop. left*anti-immigration Pop. left*anti-immigration Seconomic issue position Non-pop. left*economic issue position Non-pop. | 5 | | | | | | | | | | |
| Non-pop left*anti-immigration | - | | | | | | | .02* | .01 | | |
| Pop. left*anti-immigration Load Load <t< td=""><td></td><td></td><td></td><td></td><td></td><td></td><td></td><td>.05***</td><td>.01</td><td></td><td></td></t<> | | | | | | | | .05*** | .01 | | |
| Economic issue position Populist vote national*economic issue position Non-pop. right*economic issue position Non-pop. left*economic Non-pop. left*economic issue position Non-pop. left*economic | | | | | | | | .02 | .01 | | |
| Populist vote national*economic issue position Non-pop. right*economic issue position Non-pop. left*economic issue position Non-pop. left*economic issue position Pop. left*economic issue position P | i e | | | | | | | .07*** | | .02 | .02 |
| Non-pop. right*economic issue position Non-pop. left*economic issue position Pop. Pop. left*economic issue position Pop. left*economic Pop. Pop. Pop. Pop. Pop. Pop. Pop. Pop. | • | | | | | | | | | | |
| Non-pop. left*economic issue position Pop. left*economic issue position Biographical aspects Gender Age | | | | | | | | | | 07 * | .03 |
| Pop. left*economic issue position Image: content of the | | | | | | | | | | | |
| Biographical aspects 0.5* 0.2 0.4* 0.2 0.4 0.2 0.7*** 0.2 0.8*** 0.2 Age 00**** .00 00**** .01 .03*** .01 .00 .00 .00 .00 .00 .00 .00 .00 .03*** .00 .03*** .00 .03*** .00 .03*** .00 .03*** .00 .03*** .00 .03*** .00 .03*** .00 .03*** | | | | | | | | | | .09* | |
| Gender | | | | | | | | | | | |
| Age Education .03*** .01 .03*** .02 .02 .02 .02 .02 .02 .02 .02 .02 .02 | 9 1 | .05* | .02 | .04* | .02 | .04 | .02 | .07*** | .02 | 08*** | .02 |
| Education | | | | | | | | _00*** | | | |
| Children 02 .02 01 .02 01 .02 03 .02 02 .02 Grievances Income 00 .00 .00 .00 .00 .00 .01 .00 .01 .00 .01 .00 .01 .00 .01 .00 .01 .00 .01 .00 .03*** .01 .42*** .01 .42*** .01 .42*** .01 .43*** .01 .05*** .01 .05*** .01 .05*** .01 .05*** .01 .05*** .01 .05*** .01 .05*** .01 .05*** .01 | 9 | | | | | | | | | | |
| Crievances | Children | -02 | | 01 | | | | _03 | | | |
| Job crisis Job | Grievances | | | | | | | | | | .02 |
| Job crisis Job | Income | _00 | 00 | 00 | 00 | 00 | 00 | 01 | 00 | 01 | 00 |
| Political values | | | | | | | | | | | |
| Interest | • | .03 | .00 | .03 | .00 | .03 | | .03 | | .03 | |
| External efficacy 05*** .01 05*** .01 05*** .01 05*** .01 05*** .01 05*** .01 05*** .01 05*** .01 05*** .01 05*** .01 05*** .01 05*** .01 05*** .01 05*** .01 05*** .01 05*** .01 .00*** .00 02*** .00 | | 44*** | 01 | 43*** | 01 | 42*** | 01 | 43*** | 01 | 43*** | 01 |
| Democratic satisfaction | | - | | | | • | | | | | |
| Social capital & networks .08*** .01 .08*** .01 .08*** .01 .08*** .01 .08*** .01 .08*** .01 .08*** .01 .08*** .01 .08*** .01 .08*** .01 .08*** .01 .08*** .01 .08*** .01 .08*** .01 .08*** .01 .08*** .01 .08*** .01 .08*** .01 .08*** .01 .08*** .02 .56*** .02 .56*** .02 .56*** .02 .56*** .02 .56*** .02 .56*** .02 .56*** .02 .56*** .02 .56*** .02 .56*** .02 .56*** .02 .56*** .02 .56*** .02 .56*** .02 .56*** .02 .56*** .02 .56*** .02 .56*** .02 .72*** .07 .04 .07 .02 .88*** .09 .09 .72*** .10 .84*** .09 .88** | , | | | | | | | | | | |
| Friends .08*** .01 .08*** .01 .08*** .01 .08*** .01 .08*** .01 .08*** .01 .08*** .01 .08*** .01 .08*** .01 .08*** .01 .08*** .01 .08*** .01 .08*** .01 .08*** .01 .08*** .01 .08*** .02 .56*** .02 .07 .04 .07 .02 .08** .09 .08*** .09 .09 .22*** .08*** .09 .08*** . | | 02 | .00 | 01 | .00 | 01 | .00 | 02 | .00 | 02 | .00 |
| Party membership .56*** .02 .57*** .02 .56*** .02 .56*** .02 .57*** .02 .56*** .02 .07 | · | 08*** | ٥١ | 08*** | ٥١ | 08*** | ٥١ | 08*** | ٥١ | 08*** | 01 |
| Incumbent .08 .06 .01 .07 00 .07 04 .07 02 .07 Constant .016*** .09 -1.02*** .09 .72*** .10 .84*** .09 .88*** .09 Adjusted R2 .0823 .0863 .0883 .0885 .0897 .0902 .0902 Country dummies Yes Yes Yes Yes Yes | | | | | | | | | | | |
| Constant -1.16*** .09 -1.02*** .09 72*** .10 84*** .09 88*** .09 Adjusted R2 .0823 .0863 .0885 .0899 .0902 Country dummies Yes Yes Yes Yes | | | | | | | | | | | |
| Adjusted R2 .0823 .0863 .0885 .0899 .0902 Country dummies Yes Yes Yes Yes Yes | | | | | | | | | | | |
| Country dummies Yes Yes Yes Yes Yes | | | | <u> </u> | | | | | | | |
| | , | | | | | | | | | | |
| ומכא ומכט ו מסטי ו מסטי ו מסטי ו מסטי ו מסטי ו | N individuals | 8864 | | 8264 | | 8264 | , | 8561 | | 8561 | |

Figure 1: Predicted values of NEP as a function of populist vote (national election; Model 2, Table 3)

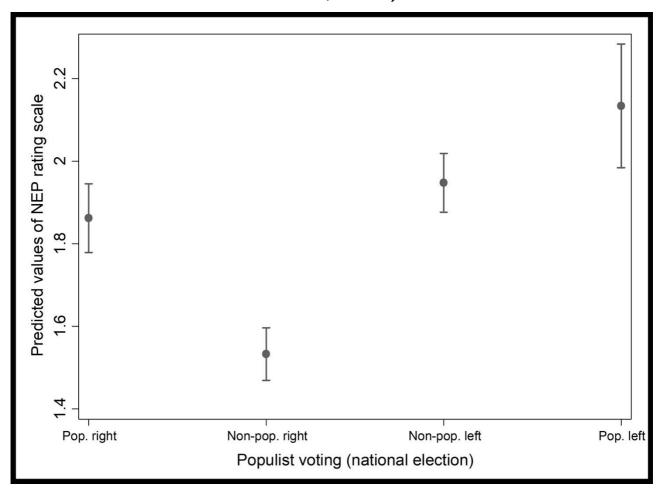


Figure 2: Predicted values of NEP as a function of authoritarian-libertarian values by populist vote (national election; Model 3, Table 3)

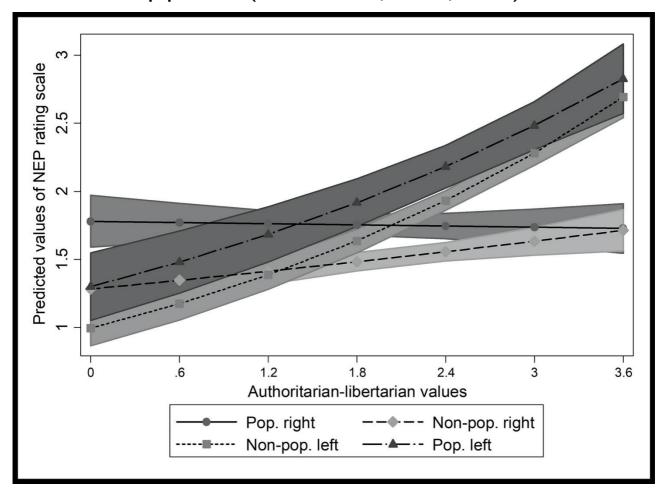


Figure 3: Predicted values of NEP as a function of attitudes towards migrants by populist vote (national election; Model 4, Table 3)

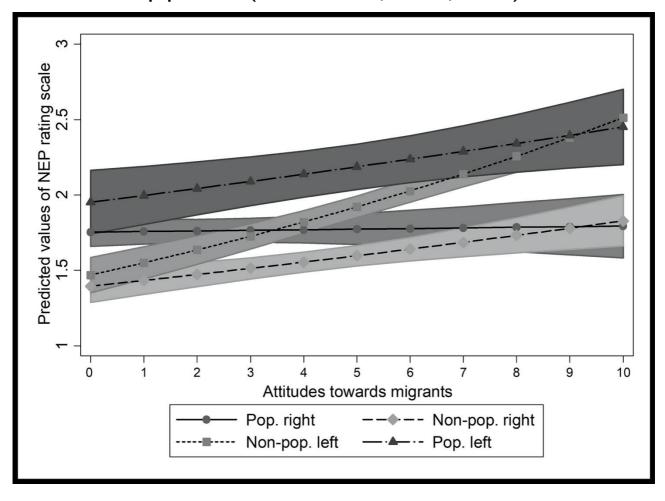


Figure 4: Predicted values of NEP as a function of the economic issue positions index by populist vote (national election; Model 5, Table 3)

