Relaxation dynamics of fluid membranes

Marino Arroyo*

Department of Applied Mathematics 3, LaCàN, Universitat Politècnica de Catalunya (UPC), Barcelona 08034, Spain

Antonio DeSimone[†]

SISSA—International School for Advanced Studies, Via Beirut 2-4, 34014 Trieste, Italy (Received 22 October 2008; published 24 March 2009; publisher error corrected 27 March 2009)

We study the effect of membrane viscosity in the dynamics of liquid membranes—possibly with free or internal boundaries—driven by conservative forces (curvature elasticity and line tension) and dragged by the bulk dissipation of the ambient fluid and the friction occurring when the amphiphilic molecules move relative to each other. To this end, we formulate a continuum model which includes a form of the governing equations for a two-dimensional viscous fluid moving on a curved, time-evolving surface. The effect of membrane viscosity has received very limited attention in previous continuum studies of the dynamics of fluid membranes, although recent coarse-grained discrete simulations suggest its importance. By applying our model to the study of vesiculation and membrane fusion in a simplified geometry, we conclude that membrane viscosity plays a dominant role in the relaxation dynamics of fluid membranes of sizes comparable to those found in eukaryotic cells, and is not negligible in many large synthetic systems of current interest.

DOI: 10.1103/PhysRevE.79.031915

PACS number(s): 87.16.dm, 87.16.A-, 61.20.Lc

I. INTRODUCTION

In recent years, much attention has been devoted to the study of fluid membranes and, in particular, to lipid bilayers which provide the fundamental separation structure in eukaryotic cells. Lipid bilayers form the envelope of the plasma membrane, the nucleus, the organelles, and the transport vesicles and tubes within a cell, to name a few. These are very versatile structures that change in shape and topology to accomplish the cell function. Lipid bilayer membranes also form artificial vesicles, which provide a simple model system for the study of physiological processes in the cell such as endo- and exocytosis, tubulation, or raft formation and evolution [1-3]. Synthetic biomimetic systems, such as nanoscale chemical reactor networks, are also made out of lipid bilayer fluid membranes [4]. Recently, liquid amphiphilic membranes have been developed that do not rely on lipids but rather on diblock copolymers [5-7]. These polymerosomes are tougher than lipid vesicles and may find applications in drug delivery systems.

Amphiphilic membranes adopt a fluid phase above a transition temperature. In this phase, the bilayer retains the transverse order endowing the membrane with curvature elasticity. Within its plane, however, the bilayer behaves like a viscous fluid due to a large lateral mobility of the amphiphilic molecules. The behavior of fluid membranes as two-dimensional viscous fluids has been convincingly established and quantified experimentally [8–11]. Thus, from a mechanics point of view, fluid membranes are a quite unique system in that their behavior combines the mechanics of solids (curvature or out-of-plane elasticity) and of fluids (in plane viscous flow), all being tied up in a curved geometry. This feature allows for tubulation, membrane fusion or fission, and other transformations essential to the cell function. When the membrane shape changes, the amphiphiles in the bilayer are required to rearrange, hence inducing a surface flow. The fundamental role of the viscosity of fluid membranes in the mobility of membrane inclusions has long been recognized [12]. However, its role in the dynamics of membrane systems has received only limited attention [13–17]. The purpose of the present paper is to investigate this issue in the context of the dynamics of relaxation to equilibrium of fluid membranes that are brought out of equilibrium by some regulated or active mechanism [3,18] or by a change of the environment such as the osmotic conditions, the temperature, or the concentration of lipids or proteins [2,19,20].

A number of theoretical models and simulation methods have been used to study fluid membranes. Classically, these have been modeled as continua, which has led to a wealth of striking results. The present work follows this approach. Recently, coarse-grained discrete models have been very successful in computational studies of lipid membranes, particularly in reproducing the self-assembly of amphiphilic membranes. These include dynamically triangulated surface models [21–23] as well as coarse-grained particle models [24–26]. Thanks to the increasing computational power available, these methods are starting to reach sufficiently large time and length scales to provide significant results. Nevertheless, even for limited scale spans these simulations remain extremely expensive, and seem at this point complementary to continuum methods. Any of these approaches can describe membrane viscosity, either explicitly or implicitly.

A number of important questions concerning the mechanics of amphiphilic membranes have already been addressed. Continuum mechanics models have produced phase diagrams of the different equilibrium shapes considering curvature elasticity and area and volume constraints, that successfully reproduce experimental observations (see [27,28] for interesting reviews). Much attention has also been devoted to the dynamics of fluid membrane vesicles or capsules (these are vesicles attached to a polymeric network which confers

^{*}Email: marino.arroyo@upc.edu

[†]Email: desimone@sissa.it

on them shear elasticity) in shear flow. Understanding the effective rheology of suspensions of these objects has been one of the main objectives [29,30]. In most of these studies, the vesicles only generate elastic forces due to curvature elasticity, and all dissipative forces come from the ambient fluid [31]. Only rarely is the viscosity of the membrane accounted for in the continuum studies [32], although recent coarse-grained simulations highlight the critical role of membrane viscosity in the behavior of suspended vesicles in shear flow [21,22]. The effect of the membrane flow and viscosity has been incorporated in some studies concerned with the mechanics of fluid membranes under external actions leading to tether formation [15,16], and also for relaxation dynamics [14]. In summary, although the importance of membrane viscosity has been pointed out, and has been accounted for in a handful of studies, it is often neglected in continuum studies on the basis of simple estimations [17]. When considered in calculations, it is for very simple geometries [14] or for small perturbations around a spherical shape [32]. This might be because of the difficulty of solving, and even formulating, the governing equations for the membrane fluid flow.

Here, we derive the equations for the dynamics of inextensible fluid membranes, whose shape evolution is driven by curvature elasticity and line tension (arising in membranes with boundaries or in multicomponent vesicles) and dragged by the surrounding incompressible viscous fluid and by the membrane viscosity. For vesicle mechanics in a fluid at rest the inertial forces are negligible. Consequently, the flow does not have intrinsic dynamics but it rather acts as a dissipative force opposing the evolution of the system in the direction of the driving energetic forces. One key ingredient in this derivation is a geometric formulation of the twodimensional Stokes flow in a curved, time-evolving surface. This formulation is more transparent and presents practical advantages in computations as compared to previous proposals. Some effects that can be important in some instances, such as the interlayer slip (known to be mobilized in tether formation) [13–15] or the relaxation of curvature elasticity by flip-flop dynamics (typically very slow), are not considered here. We also assume instantaneous osmotic equilibrium between the fluid enclosed by the vesicle and the outer fluid [28,33]; hence there is no fluid flow across the membrane.

We apply our model to a minimal yet informative example of relaxation dynamics, that of a spherical bud embedded in an infinite planar membrane. This constrained geometry has been considered before to study fusion or fission of vesicles [17,34], although these references did not consider the surface flow. As a matter of fact, to our knowledge, the surface flow equations have not been solved before for a nontrivial membrane geometry experiencing large shape changes. This case study provides an estimate of the dynamics of the formation of a small bud in a large two-component vesicle [35], and allows us to investigate the relevance of surface viscosity in the relaxation dynamics of fluid membranes.

The paper is organized as follows. In Sec. II, we present a direct derivation of the equations governing the flow of a two-dimensional viscous fluid on a time-evolving surface. In Sec. III, using the principle of virtual power, we derive the governing equations for the relaxation dynamics of a fluid

membrane embedded in surrounding fluid and driven by curvature elasticity and line tension. This section includes the axisymmetric particularization of the equations, useful in many practical examples. In Sec. IV, we analyze the example of the spherical bud and discuss the implications of our study. Finally, the conclusions are collected in Sec. V. The paper relies on a number of results from differential geometry and the calculus of variations, most of which are classical. We have collected them in four appendixes, for the reader's convenience.

II. TWO-DIMENSIONAL STOKES FLOW ON A TIME-EVOLVING SURFACE

The partial differential equations governing the dynamics of a fluid in the interfacial state have been proposed in [36,37], a study motivated by the mechanics of insoluble surface films and foam stability. This theory derives the equations of motion of surface fluids from the balance laws of continuum mechanics using the tools of tensor analysis on manifolds. The equations of motion are formulated intrinsically in a two-dimensional (2D) manifold with time-varying metric, ignoring the embedding in Euclidean space of the surface on which the two-dimensional fluid flows. This formulation has prevailed in the literature concerning interfacial flows and the fluid mechanics of amphiphilic membranes (see [38] for a recent reference). The equations in [36] make extensive use of the covariant derivative, and calculations in local coordinates involve the coefficients of the Riemannian connection and its derivatives. The complexity of the equations may explain why they are often written but seldom solved, in most cases considering infinitesimal variations of the surface shape around a simple geometry [39,40], or why there are no numerical simulations of the phenomenon.

An alternative form of these equations expressed in Cartesian coordinates was proposed by [41]; see also [32]. In this approach, the velocity of the membrane is viewed as the restriction to the surface of the velocity field of the bulk embedding fluid, and the membrane mechanics equations are obtained in terms of the bulk velocity field and the Cartesian nabla operator by means of time-dependent projection operators. This method, which somehow hides the geometry and complexity of the equations, is particularly convenient to study small shape perturbations around simple geometries or surface flows in stationary surfaces, but has not been applied to large shape changes.

In the mathematics literature, there has also been an interest in formulating the Navier-Stokes equations on general manifolds (see, for example, [42,43]). These references recognize the subtleties in describing vectorial second-order partial differential equations on curved domains, but consider time-independent domains. Unlike for scalar conservation laws [44], in the vector case merely translating the differential operators to manifold operators, as done by some authors [45,46], leads to governing equations different from those that result from the basic conservation laws of physics.

We next present a concise derivation of the equations governing the flow of a two-dimensional fluid moving on a surface in Euclidean space that evolves in time. We assume in this section that the time evolution of the surface is given (through a prescribed normal velocity field). We express these equations extrinsically in terms of normal and tangential components of the fields [47,48]. We provide a geometric form of the equations in the language of differential forms. This formulation allows for a transparent connection with the usual equations of fluid flow and for a clear interpretation of the additional geometric terms. The geometric form of the equations that we present is easily workable in analytical or numerical calculations. This section requires some background on differential geometry, exterior calculus, and tensor analysis on manifolds. The reader is referred to Appendix A and references therein for the notation and basic results.

A. Conservation of mass

We now consider the conservation of mass for a 2D continuum medium Γ_t in motion with a velocity field $V: \Gamma_t \rightarrow \mathbb{R}^3$. We assume that Γ_t is smooth and decompose the velocity field into its in-plane or tangential component \boldsymbol{v} and its normal component v_n so that $V=\boldsymbol{v}+v_n\boldsymbol{n}$ where \boldsymbol{n} denotes the unit normal to the surface.

Following [47], the conservation of mass for this deforming 2D continuum is

$$\dot{\rho} + \rho \operatorname{div} \boldsymbol{v} - \rho \boldsymbol{v}_n \boldsymbol{H} = \partial_t \rho + \operatorname{div}(\rho \boldsymbol{v}) - \rho \boldsymbol{v}_n \boldsymbol{H} = 0, \quad (1)$$

where ρ denotes the mass density (per unit surface), *H* denotes twice the mean curvature, i.e., the trace of the second fundamental form $k=-(\nabla n)^{\flat}$, and div denotes the surface divergence. For an inextensible homogeneous medium, this reduces to

$$\operatorname{div} \boldsymbol{v} - \boldsymbol{v}_n \boldsymbol{H} = 0. \tag{2}$$

Due to the disparity between elastic moduli, under usual circumstances amphiphilic membranes can be considered as inextensible [27].

B. Conservation of linear momentum

We adopt a similar representation for the body forces acting on the membrane, $B = b + b_n n$, where again b denotes the tangential component of the body forces while b_n denotes the normal component. The body force b may be a prescribed dead load or, more interestingly, it may arise from the interaction of the membrane with the surrounding fluid, as detailed later. We shall also see that b_n may arise from curvature elasticity. As in the theory of interfacial fluid mechanics [36], it is assumed that the two-dimensional fluid can only produce tangential viscous tractions along internal boundaries. Hence, generalizing the Cauchy tetrahedron theorem, the medium sustains a two-dimensional viscous stress tensor. Consequently, as will become clearer below, such a medium can only produce viscous forces normal to the surface through curvature. Let σ denote the surface Cauchy stress tensor, a contravariant two-tensor field on Γ_t .

The conservation of angular momentum around an axis normal to the surface is expressed in the present setting as usual, by the symmetry of the 2D stress tensor [36,47]. Conservation of linear momentum tangentially to the surface can be expressed as

$$\rho(\partial_t \boldsymbol{v} + \boldsymbol{v} \cdot \boldsymbol{\nabla} \boldsymbol{v} - \boldsymbol{v}_n H \boldsymbol{v}) = \boldsymbol{b} + \operatorname{div} \boldsymbol{\sigma}, \tag{3}$$

where we recall that ∇ denotes the covariant derivative on the surface, and div is the surface divergence operator. We assume in the remainder of the paper that the inertial forces are much smaller than the viscous forces, and therefore can be neglected. The in-plane surface viscosity of typical lipid bilayers divided by the bilayer thickness is two orders of magnitude larger than that of water. This, together with the typical length and time scales involved in budding, leads to typical Reynolds numbers in the $10^{-6}-10^{-8}$ range. Therefore, the above equation reduces to

$$\boldsymbol{b} + \operatorname{div} \boldsymbol{\sigma} = \boldsymbol{0} \quad \text{or} \quad b^a + \sigma^{ab}{}_{|b} = 0.$$
 (4)

The conservation of linear momentum normal to the surface reads

$$b_n + \boldsymbol{\sigma} \cdot \boldsymbol{k} = 0 \quad \text{or} \quad b_n + \sigma^{ab} k_{ab} = 0.$$
 (5)

If the normal velocity v_n is externally prescribed, this equation provides the required reaction b_n .

C. Constitutive relation

For the appropriate measure of the strain rate in the present setting, it is useful to resort to a geometrical definition of the rate-of-deformation tensor as the tangent projection of the rate of change of the metric tensor, i.e., the Lie derivative of the metric tensor with respect to V [47], which results in

$$\frac{1}{2}L_V(\boldsymbol{g}) = \boldsymbol{d} = \frac{1}{2}[(\boldsymbol{\nabla}\boldsymbol{v}^{\flat}) + (\boldsymbol{\nabla}\boldsymbol{v}^{\flat})^T] - \boldsymbol{v}_n \boldsymbol{k}, \qquad (6)$$

or in components

$$2d_{ab} = g_{ac}v^{c}_{\ |b} + g_{bd}v^{d}_{\ |a} - 2v_{n}k_{ab} = v_{a|b} + v_{b|a} - 2v_{n}k_{ab}.$$
(7)

Analogous expressions can be found in the intrinsic formulation of [36] and in the Cartesian formulation of [41].

Note that, for an inextensible 2D medium, the conservation of mass can be stated as the familiar requirement that the trace of the rate of deformation vanish:

$$\operatorname{tr} \boldsymbol{d} = g^{ab} v_{a|b} - v_n g^{ab} k_{ab} = \operatorname{div} \boldsymbol{v} - v_n H = 0.$$
(8)

A number of constitutive relations can be considered for an amphiphilic membrane. Coarse-grained molecular dynamics simulations [49] and experimental observations [8-10] support modeling the bilayer as a Newtonian twodimensional fluid, at least at temperatures well above the transition temperature between the fluid and a more ordered solid or gel phase. In fact, near the transition temperature at which the membrane loses its fluidity, surface viscosity increases dramatically and the behavior may significantly deviate from that of a Newtonian fluid [50]. Similarly, for very small length scales, e.g., in the vicinity of a transmembrane protein, the hypothesis of the membrane behaving as a Newtonian fluid may break down. Apart from these situations, it seems reasonable to rely on the natural generalization of a Newtonian isotropic fluid to this two-dimensional setting, with a linear relation between the viscous stress tensor and the rate-of-deformation tensor. Following [36], we write

$$\boldsymbol{\sigma}^{\text{visc}} = 2\mu \boldsymbol{d}^{\sharp} + \lambda(\text{tr } \boldsymbol{d})\boldsymbol{g}^{\sharp}, \qquad (9)$$

the total Cauchy stress tensor being

$$\boldsymbol{\sigma} = -p\boldsymbol{g}^{\,\mathrm{p}} + \boldsymbol{\sigma}^{\mathrm{visc}},\tag{10}$$

where *p* denotes the thermodynamic pressure (here a surface tension). Note that for a quiescent fluid σ^{visc} vanishes, and as expected the stress arising from *p*=const satisfies the balance of linear momentum since the covariant derivative of the metric tensor vanishes identically.

.4

D. Surface Stokes flow

Assuming that the 2D fluid is inextensible and Newtonian, the balance of linear momentum tangential to the deforming surface and balance of mass read

$$\rho(\partial_t \boldsymbol{v} + \boldsymbol{v} \cdot \boldsymbol{\nabla} \boldsymbol{v} - \boldsymbol{v}_n H \boldsymbol{v}) = -\operatorname{grad} p + 2\mu \operatorname{div} \boldsymbol{d}^{\sharp} + \boldsymbol{b},$$
$$\operatorname{div} \boldsymbol{v} - \boldsymbol{v}_n H = 0,$$

where d^{\sharp} follows from Eq. (6) and involves the normal velocity of the surface v_n . This is the analog of the incompressible Navier-Stokes equations in the present setting. Neglecting inertial forces, the boundary value problem to be solved is the following. Find a vector field v tangent to Γ_t and a scalar field p such that

$$-g^{ab}p_{|b} + 2\mu d^{ab}_{|b} + b^{a} = 0 \quad \text{in } \Gamma_{t}, \tag{11}$$

$$v^a{}_{|a} - v_n H = 0 \quad \text{in } \Gamma_t, \tag{12}$$

supplemented by boundary conditions at $\partial \Gamma_t = \partial \Gamma_t^D \cup \partial \Gamma_t^N$ of the type $\boldsymbol{v} = \boldsymbol{w}$ in $\partial \Gamma_t^D$ and $\boldsymbol{\sigma} \cdot \boldsymbol{v} = \boldsymbol{s}$ in $\partial \Gamma_t^N$ where \boldsymbol{v} is the unit outer normal to $\partial \Gamma_t$ and tangential to the surface.

E. Geometric form of the equations

The main objective in seeking alternative forms for Eq. (11) is to untangle the term div d^{\sharp} into a clear geometric form in the spirit of [36], but expressed extrinsically in terms of the second fundamental form. Since $2d^{ab} = g^{ac}g^{bd}v_{c|d} + g^{ac}g^{bd}v_{d|c} - 2v_nk^{ab}$, it follows that

$$2d^{ab}_{\ |b} = \underbrace{g^{ac}g^{bd}v_{c|d|b}}_{A} + \underbrace{g^{ac}g^{bd}v_{d|c|b}}_{B} - 2v_{n|b}k^{ab} - \underbrace{2v_{n}k^{ab}_{\ |b}}_{C}.$$
(13)

By the definition of the rough Laplacian and by virtue of Bochner's formula (see Appendix A), we have $A = (\hat{\Delta} \boldsymbol{v})^a = (\Delta^R \boldsymbol{v})^a + Kv^a$, where *K* denotes the Gaussian curvature. On the other hand, from the lack of commutativity of the second covariant derivative, we have

$$B = g^{ac} v^{b}_{|c|b} = g^{ac} v^{b}_{|b|c} + g^{ac} K v_{c} = g^{ac} (\operatorname{div} \boldsymbol{v})_{|c} + K v^{a}$$
$$= [\operatorname{grad}(\operatorname{div} \boldsymbol{v})]^{a} + K v^{a}.$$
(14)

The Codazzi-Mainardi equations lead to

$$C = 2v_n g^{ac} H_{|c} = 2[\operatorname{grad}(v_n H)]^a - 2g^{ac} v_{n|c} H.$$
(15)

Thus, we obtain

$$2d^{ab}_{\ |b} = (\Delta^{R} \boldsymbol{v})^{a} + [\operatorname{grad}(\operatorname{div} \boldsymbol{v} - 2v_{n}H)]^{a} - 2v_{n|b}(k^{ab} - Hg^{ab}) + 2Kv^{a}.$$
(16)

Now, noting that in the language of exterior calculus div $v = -\delta v^{\flat}$,

$$(\Delta^{R} \boldsymbol{v})^{a} = g^{ab} [(-\boldsymbol{\delta} \mathbf{d} - \mathbf{d} \boldsymbol{\delta}) \boldsymbol{v}^{\flat}]_{b}$$
$$= -g^{ab} (\boldsymbol{\delta} \mathbf{d} \boldsymbol{v}^{\flat})_{b} + [\text{grad}(\text{div } \boldsymbol{v})]^{a}, \qquad (17)$$

we finally obtain

$$2d^{ab}_{\ |b} = -g^{ab}(\partial d\boldsymbol{v}^{b})_{b} + 2[\operatorname{grad}(\operatorname{tr} \boldsymbol{d})]^{a} - 2v_{n|b}(k^{ab} - Hg^{ab}) + 2Kv^{a}$$
(18)

or

$$2 \operatorname{div} \boldsymbol{d}^{\sharp} = -\left(\boldsymbol{\delta} \boldsymbol{d} \boldsymbol{v}^{\flat}\right)^{\sharp} + 2 \operatorname{grad}(\operatorname{tr} \boldsymbol{d}) - 2(\boldsymbol{k} - H\boldsymbol{g})^{\sharp} \cdot \operatorname{grad} \boldsymbol{v}_{n} + 2K\boldsymbol{v}.$$
(19)

We note that (k-Hg) is not the traceless part of the second fundamental form, [k-(H/2)g].

Summarizing and rewriting Eq. (5), the Stokes boundary value problem of an inextensible fluid on an evolving surface is

$$-\operatorname{grad} p + \mu \left[-\left(\delta \mathbf{d} \boldsymbol{v}^{\,\flat} \right)^{\sharp} - 2(\boldsymbol{k} - H\boldsymbol{g})^{\sharp} \cdot \operatorname{grad} \boldsymbol{v}_{n} + 2K\boldsymbol{v} \right] + \boldsymbol{b}$$
$$= \boldsymbol{0} \quad \text{in } \Gamma_{t},$$

$$\operatorname{div} \boldsymbol{v} - \boldsymbol{v}_n \boldsymbol{H} = 0 \quad \text{in } \Gamma_t,$$

$$b_n - p\boldsymbol{H} + 2\boldsymbol{\mu} [\boldsymbol{\nabla} \boldsymbol{v} : \boldsymbol{k} - (\boldsymbol{H}^2 - 2\boldsymbol{K})\boldsymbol{v}_n] = 0 \quad \text{in } \Gamma_t,$$

$$\boldsymbol{v} = \boldsymbol{w} \quad \text{in } \partial \Gamma_t^D,$$

$$\boldsymbol{\sigma} \cdot \boldsymbol{\nu} = \boldsymbol{s} \quad \text{in } \partial \Gamma_t^N. \tag{20}$$

The term $(\delta dv^{\flat})^{\sharp}$ in the first equation, as noted in Appendix A, is the generalization to surfaces of the usual (curl curl v) term of the incompressible Stokes equation in bulk. For a prescribed surface time evolution, the third equation can be used to compute the required reaction b_n , while for a prescribed normal force per unit surface b_n , this is an equation for the unknown v_n . The correspondence of these equations with the intrinsic approach of [36], which involves time and space derivatives of the metric tensor, is not obvious for some terms, but can be checked.

Let us consider, for comparison with other references in the literature, the case of a stationary surface $(v_n=0)$ in the absence of body forces (b=0). The equation of balance of linear momentum we have obtained involves the viscous term $\mu[-(\partial dv^{\flat})^{\sharp} + 2Kv]$. In formulating partial differential equations on manifolds, it may be tempting to merely *translate* the Cartesian form of the equations, replacing bulk differential operators by the corresponding surface differential operators. This procedure leads to correct equations for scalar partial differential equations such as the diffusion equation on manifolds. The equation of balance of linear momentum for an incompressible Newtonian fluid, neglecting inertial forces, admits two equivalent expressions in Cartesian coordinates, either

$$-\nabla p + \mu \Delta \boldsymbol{v} = \boldsymbol{0} \quad \text{or} \quad -\nabla p - \mu \,\nabla \times \nabla \times \boldsymbol{v} = \boldsymbol{0}.$$
(21)

As further elaborated in Appendix A, there are two meaningful definitions of the Laplacian of a vector field on a manifold that are not equal in general, and essentially correspond to each of these two forms of the equations. The translation to a surface of the first form, which considers the Laplacian of the vector by components, reads

$$-\operatorname{grad} p + \mu \hat{\Delta} \boldsymbol{v} = -\operatorname{grad} p + \mu [-(\delta \mathbf{d} \boldsymbol{v}^{\flat})^{\sharp} + K \boldsymbol{v}] = \boldsymbol{0},$$
(22)

where the inextensibility of the membrane and Bochner's formula have been used. This approach was followed in [45] to formulate the Navier-Stokes equations on Riemannian manifolds. If the second form of the equations is translated, using the Laplace–de Rham operator as a natural generalization, the result is

$$-\operatorname{grad} p - \mu(\delta \mathbf{d} \boldsymbol{v}^{\flat})^{\sharp} = \mathbf{0}.$$
⁽²³⁾

Such an approach can be found in [46] to study the Navier-Stokes equations on a sphere. Note that none of these *translations* coincide with the equations we obtained from the balance laws of continuum mechanics. For the case $v_n=0$, other references have considered the correct operator ([43,42], Note Added in Proof).

F. Variational formulation

As in the Euclidean case, the Stokes flow follows from a minimum principle. This variational formulation is useful for coupling the surface flow with other mechanical effects and for numerical implementations of the theory. We define the Rayleigh dissipation potential (one-half of the rate of viscous dissipation) as:

$$W_D[\boldsymbol{v}, \boldsymbol{v}_n] = \frac{1}{2} \int_{\Gamma} \boldsymbol{\sigma} \cdot \boldsymbol{d} \, dS.$$
 (24)

For an inextensible viscous surface fluid, the Rayleigh dissipation can be particularized to

$$W_D[\boldsymbol{v}, \boldsymbol{v}_n] = \mu \int_{\Gamma} \boldsymbol{d} : \boldsymbol{d} \, \boldsymbol{d} \boldsymbol{S}, \qquad (25)$$

noting that $\sigma: d = (-pg^{\sharp} + 2\mu d^{\sharp}): d = -p \text{ tr } d + 2\mu d: d = 2\mu d: d$. Interestingly, this dissipation potential for fluid membranes was deduced in [39] on the basis of covariance.

Consider the problem of finding the vector field \boldsymbol{v} tangent to the surface Γ_t and the scalar field v_n , consistent with the Dirichlet boundary conditions that minimize the total dissipation potential including the dissipation potential of the external actions

$$\operatorname{Diss}[\boldsymbol{v}, \boldsymbol{v}_n] = W_D[\boldsymbol{v}, \boldsymbol{v}_n] - \int_{\Gamma} (\boldsymbol{v}_n \boldsymbol{b}_n + \boldsymbol{v} \cdot \boldsymbol{b}) dS - \int_{\partial \Gamma} \boldsymbol{v} \cdot \boldsymbol{s} \, d\ell$$
(26)

subject to the inextensibility constraint $-\text{div } \boldsymbol{v} + \boldsymbol{v}_n H = 0$. We can form the Lagrangian functional, in which the surface tension acts like a Lagrange multiplier for the inextensibility constraint, and compute its variations,

$$\mathcal{L}[\boldsymbol{v}, \boldsymbol{v}_n, \boldsymbol{p}] = \mu \int_{\Gamma} \boldsymbol{d}: \boldsymbol{d} \, \boldsymbol{d} S - \int_{\Gamma} (\boldsymbol{v}_n \boldsymbol{b}_n + \boldsymbol{v} \cdot \boldsymbol{b}) \boldsymbol{d} S - \int_{\partial \Gamma} \boldsymbol{v} \cdot \boldsymbol{s} \, \boldsymbol{d} \boldsymbol{\ell} - \int_{\Gamma} (\operatorname{div} \boldsymbol{v} - \boldsymbol{v}_n \boldsymbol{H}) \boldsymbol{p} \, \boldsymbol{d} S, \qquad (27)$$

$$\delta_{\boldsymbol{v}}\mathcal{L} = 2\mu \int_{\Gamma} \boldsymbol{d}: \boldsymbol{\nabla} \,\delta \boldsymbol{v} \,\, dS - \int_{\Gamma} \boldsymbol{b} \cdot \,\delta \boldsymbol{v} \,\, dS - \int_{\partial \Gamma} \boldsymbol{s} \cdot \,\delta \boldsymbol{v} \,\, d\ell$$
$$- \int_{\Gamma} (\operatorname{div} \,\delta \boldsymbol{v}) p \,\, dS$$
$$= -\int_{\Gamma} (2\mu \,\operatorname{div} \,\boldsymbol{d}^{\sharp} + \boldsymbol{b} - \operatorname{grad} p) \cdot \,\delta \boldsymbol{v} \,\, dS$$
$$+ \int_{\partial \Gamma} [\boldsymbol{\nu} \cdot (-p\boldsymbol{g} + 2\mu\boldsymbol{d}) - \boldsymbol{s}] \cdot \,\delta \boldsymbol{v} \,\, d\ell, \qquad (28)$$

$$\delta_{v_n} \mathcal{L} = \int_{\Gamma_t} (-2\mu d: \mathbf{k} - b_n + pH) \, \delta v_n dS$$

= $-\int_{\Gamma_t} \{2\mu [\nabla v: \mathbf{k} - (H^2 - 2K)v_n] + b_n - pH\} \, \delta v_n \, dS,$
(29)

$$\delta_p \mathcal{L} = -\int_{\Gamma} (\operatorname{div} \boldsymbol{v} - \boldsymbol{v}_n H) \,\delta p \, dS. \tag{30}$$

It follows that Eqs. (20) are precisely the Euler-Lagrange equations of $\mathcal{L}[\boldsymbol{v}, v_n, p]$.

III. THE COUPLED SYSTEM

This section derives the equations that govern the dynamics of a fluid membrane embedded in a surrounding fluid driven by curvature elasticity and line tension. Line tension arises when the membrane is not closed or has several phases. We present each phenomenon separately, and couple all together through the principle of virtual power.

A. Ambient fluid

Since we are mostly concerned with surface phenomena, we have reserved the symbol ∇ for the surface covariant derivative, div for the surface divergence, V for the velocity of the particles on the surface, μ for the shear viscosity of the 2D fluid on the membrane, etc. To refer to bulk objects (operators, fields, material properties, etc.), the superscript b will be used. Assuming that the fluid membrane is surrounded by a Newtonian incompressible fluid for which inertial forces are negligible, we can define a Lagrangian functional accounting for the Rayleigh dissipation potential and the incompressibility constraint,

$$\mathcal{L}^{b}[\boldsymbol{V}^{b}, \boldsymbol{p}^{b}] = \mu^{b} \int_{\mathbb{R}^{3}} \boldsymbol{D}^{b} : \boldsymbol{D}^{b} dV - \int_{\mathbb{R}^{3}} (\boldsymbol{\nabla}^{b} \cdot \boldsymbol{V}^{b}) \boldsymbol{p}^{b} dV$$
$$- \int_{\mathbb{R}^{3}} \boldsymbol{b}^{b} \cdot \boldsymbol{V}^{b} dV.$$
(31)

The rate-of-deformation tensor is $D^b = \frac{1}{2} [\nabla^b V^b + (\nabla^b V^b)^T]$ and b^b denotes the bulk body force on the surrounding fluid. An unbounded domain for the bulk fluid is considered for simplicity. The Euler-Lagrane equations that derive from this functional are the Stokes flow equations for the bulk fluid:

$$-\nabla^{b}p^{b} - \mu^{b}[\nabla^{b} \times \nabla^{b} \times V^{b}] + b^{b} = 0 \quad \text{in } \mathbb{R}^{3}, \quad (32)$$

$$\boldsymbol{\nabla}^b \cdot \boldsymbol{V}^b = 0 \quad \text{in } \mathbb{R}^3. \tag{33}$$

B. Curvature elasticity

We model the curvature elasticity of fluid membranes using the classical Helfrich-Canham energy (see [27] for a discussion on curvature elasticity models), consisting of a term depending on twice the mean curvature H and another term depending on the Gaussian curvature K,

$$E_{\rm HC} = \int_{\Gamma} \frac{\kappa}{2} (H - C_0)^2 dS + \int_{\Gamma} \kappa_G K \, dS, \qquad (34)$$

where C_0 denotes the spontaneous curvature and κ and κ_G are elastic parameters. We ignore nonlocal energy contributions for simplicity [28]. When vesicles without boundary are considered, the Gaussian curvature energy contribution is a topological invariant and is often disregarded. For surfaces with boundary or multicomponent vesicles, this term is not irrelevant as a consequence of the Gauss-Bonnet theorem.

An important feature of the energy $E_{\rm HC}$ is its invariance under the action of tangential velocity fields whose normal component to the surface boundary vanish since these do not change the surface geometry. In other words, $E_{\rm HC}$ is invariant with respect to re-parametrizations of the surface. This is a crucial difference of this curvature elasticity model with elastic models for thin solid objects, which include shear energy terms. The invariance of $E_{\rm HC}$ with respect to reparametrizations (i.e., tangential flows that do not change the boundary) is clear from the expression of the energy release rate associated with $E_{\rm HC}$ presented below. Note, however, that tangential velocity fields may contribute to the rate of curvature energy release through boundary terms. Recalling the decomposition of the total velocity of the surface particles into a tangential and a normal component, $V = v + v_n n$ (see Appendix C for the details, where an alternative derivation of the results in [51] is also provided), the energy release rate of the curvature energy is

$$G_{\rm HC}[\boldsymbol{v}, \boldsymbol{v}_n] = -E_{\rm HC}$$

$$= -\int_{\Gamma} \kappa \left(\Delta H + \frac{H - C_0}{2} (H^2 - 4K + HC_0) \right) \boldsymbol{v}_n dS$$

$$+ \int_{\partial \Gamma} \kappa (\operatorname{grad} H \cdot \boldsymbol{v}) \boldsymbol{v}_n d\ell - \int_{\partial \Gamma} \kappa_G (\boldsymbol{t} \cdot \boldsymbol{k} \cdot \boldsymbol{v})_{|\boldsymbol{t}} \boldsymbol{v}_n d\ell$$

$$- \int_{\partial \Gamma} \frac{\kappa}{2} (H - C_0)^2 (\boldsymbol{v} \cdot \boldsymbol{v}) d\ell - \int_{\partial \Gamma} \kappa_G K(\boldsymbol{v} \cdot \boldsymbol{v}) d\ell$$

$$- \int_{\partial \Gamma} \kappa (H - C_0) (\boldsymbol{v}_n)_{|\boldsymbol{v}} d\ell$$

$$- \int_{\partial \Gamma} \kappa_G (H - \boldsymbol{v} \cdot \boldsymbol{k} \cdot \boldsymbol{v}) (\boldsymbol{v}_n)_{|\boldsymbol{v}} d\ell. \qquad (35)$$

Note that for scalar fields the surface Laplacian admits a single definition and is therefore denoted simply by Δ . Recall that $\boldsymbol{\nu}$ denotes the outer unit normal to the boundary of the surface tangent to it, and t denotes a tangent unit vector to the curve $\partial \Gamma$. By $|_{\nu}$ we denote differentiation in the direction of $\boldsymbol{\nu}$ [and thus $(\boldsymbol{v}_n)|_{\boldsymbol{\nu}}$ = grad $\boldsymbol{v}_n \cdot \boldsymbol{\nu}$], and $|_t$ denotes differentiation along the curve $\partial \Gamma$. The boundary terms in the second line can be understood as the working of shear line forces, normal to the surface since they produce power against v_n . The boundary terms in the third line correspond to the working of membrane line forces since they produce power against the tangential velocity normal to the boundary, and finally, the terms in the fourth line represent the working of distributed couples applied at the boundary of the surface since they produce power against the derivative of v_n normal to the boundary of the surface.

This identification of the tractions at the boundary of the membrane is in principle useful when external forces or constraints are imposed on membrane edges. Although buried in the above form of the equations, it is possible to identify the stresses of an elastic fluid membrane [52,53], and even deduce the above equations from a nonlinear Kirchhoff-Love shell theory with a specific constitutive model [54]. This has been done for purely elastic membranes, but can be extended in the present setting, where a viscous stress would need to be introduced as well. This conceptually interesting exercise is beyond the scope of the present paper.

C. Line tension

To consider membranes which are possibly open, or have multiple phases, it is important to include the effect of the line tension at the boundary or interface $\partial\Gamma$ [35]. The line tension or interfacial energy is

$$E_I = \int_{\partial \Gamma} \sigma \, d\ell = \sigma \ell(\partial \Gamma), \tag{36}$$

where σ denotes the line tension and $\ell(\partial\Gamma)$ the length of the interface. As detailed in Appendix D, the interfacial energy release rate is

$$G_I = -\dot{E}_I = \int_{\partial \Gamma} \sigma [v_n k_n + (\boldsymbol{v} \cdot \boldsymbol{\nu}) k_g] d\ell, \qquad (37)$$

where k_n and k_g denote the normal and geodesic curvatures of the curve $\partial \Gamma$ viewed as a subset of Γ [55].

D. Full coupled system

The governing coupled evolution equations for a vesicle with boundary (or a vesicle with an interface) embedded in a surrounding fluid are obtained through the principle of virtual power balancing conservative and dissipative forces (the dissipation minus the energy release rate is minimized subject to the inextensibility and incompressibility constraints):

$$\delta(\mathcal{L}[\boldsymbol{v},\boldsymbol{v}_n,\boldsymbol{p}] + \mathcal{L}^b[\boldsymbol{V}^b,\boldsymbol{p}^b] - G_{\mathrm{HC}}[\boldsymbol{v},\boldsymbol{v}_n] - G_I[\boldsymbol{v},\boldsymbol{v}_n]) = 0,$$
(38)

subject to the compatibility condition

$$|V^b|_{\Gamma} = \boldsymbol{v} + \boldsymbol{v}_n \boldsymbol{n} \,. \tag{39}$$

This condition can be interpreted as a no-slip condition between the surrounding fluid and the membrane, as adopted in [56] or [28], and supported by recent coarse-grained molecular dynamics simulations [49]. We assume that the surface Γ is orientable, and denote the side of the surface in which the normal *n* points outward the + side, the - side being the opposite side. We define

$$\boldsymbol{T}^{b}_{\pm} = \pm \boldsymbol{n} \cdot \boldsymbol{\sigma}^{b}_{\pm} = \pm \boldsymbol{n} \cdot (-p^{b}_{\pm}\boldsymbol{I}\boldsymbol{d} + 2\mu^{b}\boldsymbol{D}^{b}_{\pm}).$$
(40)

We can interpret this as the traction exerted by the bulk fluid on either side of surface. This traction is split into its tangential and normal components as

$$\boldsymbol{T}^{b}_{\pm} = \boldsymbol{t}^{b}_{\pm} \pm \underbrace{(\pm \boldsymbol{T}^{b}_{\pm} \cdot \boldsymbol{n})}_{\boldsymbol{t}^{b}_{n\pm}} \boldsymbol{n}.$$
(41)

Note that $t_{n\pm}^{b}$ always denotes a normal traction on the surface pointing away from the surface. We write $[|\cdot|]$ for the jump of a quantity across the surface Γ , defined as the value on the + face minus the value on the - face.

Noting that on the surface Γ the variations of V^b are related to the variations of v and v_n through the compatibility condition in Eq. (39), while at $\partial\Gamma$ the variations of v_n and $(v_n)|_{\nu}$ are independent, the resulting Euler-Lagrange equations are

$$\delta_{\boldsymbol{V}^{b}}: \quad -\boldsymbol{\nabla}^{b}\boldsymbol{p}^{b} - \boldsymbol{\mu}^{b}[\boldsymbol{\nabla}^{b} \times \boldsymbol{\nabla}^{b} \times \boldsymbol{V}^{b}] + \boldsymbol{b}^{b} = \boldsymbol{0} \quad \text{in } \mathbb{R}^{3} \setminus \boldsymbol{\Gamma},$$
$$\delta_{\boldsymbol{p}^{b}}: \quad \boldsymbol{\nabla}^{b} \cdot \boldsymbol{V}^{b} = \boldsymbol{0} \quad \text{in } \mathbb{R}^{3} \setminus \boldsymbol{\Gamma},$$
$$\boldsymbol{\delta}_{\boldsymbol{p}^{b}}: \quad -\operatorname{grad} \boldsymbol{p} - \boldsymbol{\mu}^{[}(\boldsymbol{\delta}\mathbf{d}\boldsymbol{p}^{b})^{\sharp} + 2(\boldsymbol{k} - \boldsymbol{H}\boldsymbol{p})^{\sharp} \cdot \operatorname{grad} \boldsymbol{p} - 2\boldsymbol{K}\boldsymbol{p}]$$

$$\begin{split} \delta_{\boldsymbol{v}} &: -\operatorname{grad} p - \mu [(\delta \mathbf{d} \boldsymbol{v}^{b})^{\sharp} + 2(\boldsymbol{k} - H\boldsymbol{g})^{\sharp} \cdot \operatorname{grad} v_{n} - 2K\boldsymbol{v}] \\ &+ (\boldsymbol{t}_{+}^{b} + \boldsymbol{t}_{-}^{b}) = \boldsymbol{0} \quad \text{in } \Gamma, \\ &2\mu [(\boldsymbol{\nabla} \boldsymbol{v})^{\operatorname{symm}} - v_{n}\boldsymbol{k}] \cdot \boldsymbol{v} + [-p + (\kappa/2)(H - C_{0})^{2} \\ &+ \kappa_{G}K - \sigma k_{g}]\boldsymbol{v} = \boldsymbol{0} \quad \text{in } \partial\Gamma, \\ &\delta_{p} &: -\operatorname{div} \boldsymbol{v} + v_{n}H = 0 \quad \text{in } \Gamma, \end{split}$$

$$\delta_{v_n}: -2\mu [\nabla \boldsymbol{v}:\boldsymbol{k} - (H^2 - 2K)v_n] + pH - [|t_n^b|] + \kappa \bigg[\Delta H + \frac{H - C_0}{2} (H^2 - 4K + HC_0) \bigg] = 0 \quad \text{in } \Gamma, - \kappa (\text{grad } H \cdot \boldsymbol{\nu}) + \kappa_G (\boldsymbol{t} \cdot \boldsymbol{k} \cdot \boldsymbol{\nu})_{|t} - \sigma k_n = 0 \quad \text{in } \partial \Gamma, \delta_{(v_n)|_{\boldsymbol{\nu}}}: \quad \kappa (H - C_0) + \kappa_G (H - \boldsymbol{\nu} \cdot \boldsymbol{k} \cdot \boldsymbol{\nu}) = 0 \quad \text{in } \partial \Gamma,$$

$$(42)$$

together with the compatibility condition in Eq. (39) and the geometric evolution equation

$$\frac{d\boldsymbol{x}}{dt} = \boldsymbol{v}(\boldsymbol{x}) + \boldsymbol{v}_n(\boldsymbol{x})\boldsymbol{n}(\boldsymbol{x}) \quad \text{for } \boldsymbol{x} \in \Gamma.$$
(43)

Note that time appears explicitly only in this last equation. This set of equations determines the time evolution of the surface Γ , of the fields defined on the surface \boldsymbol{v} , v_n , and p, and of the bulk fields V^b and p^b .

Let us examine the three boundary conditions at $\partial\Gamma$, which in the above equations represents the edge of the membrane. The first one is a vectorial equation and sets the equilibrium of tangential tractions, i.e., membrane linedistributed forces and in-plane shear line-distributed forces. The second equation at $\partial\Gamma$ corresponds to the balance of out-of-plane shear line-distributed forces. Finally, the third equation at $\partial\Gamma$ is the balance of line-distributed couples. Only the first of these boundary equations involves viscous forces.

It has been assumed that no external forces or imposed velocities or twists are applied at this boundary, i.e., the boundary conditions derived are homogeneous Neumann conditions. The case of nonhomogeneous Neumann or Dirichlet conditions is straightforward to treat. Also, with the above equations at hand, it is straightforward to consider multicomponent membranes.

E. Axisymmetric form of the coupled equations

We consider now an axisymmetric vesicle as detailed in Appendix B, given in Cartesian coordinates bv $(r(u)\cos\theta, r(u)\sin\theta, z(u)), \text{ with } u \in I = [u_1, u_2] \text{ and } \theta$ $\in [0, 2\pi)$. For brevity, we neglect the terms due to the surrounding fluid, whose axisymmetric form can be found in standard textbooks. We assume that there is no dependence on the angle θ , and therefore the normal velocity and the surface tension of the membrane depend only on u, i.e., $v_n(u)$ and p(u). The tangential velocity field is of the form v $=v^{u}(u)\partial/\partial u$. Its associated one-form is $v^{b}=a^{2}v^{u}(u)du$. We shall denote $v^{u}(u)$ simply by v(u). It is straightforward from Appendix B that $dv^{\flat}=0$. Note carefully that the tangent vector $\partial/\partial u$ is not a unit vector, unless the generating curve describing the surface of revolution is parametrized by the arclength. The unit normal at the boundary of the surface tangential to it is simply $\mathbf{v}(u_1) = -(1/a)\partial/\partial u$ and $\mathbf{v}(u_2)$ $=(1/a)\partial/\partial u$.

With the formulas in Appendix B, defining $a^2(u) = [r'(u)]^2 + [z'(u)]^2$ and b(u) = -r''(u)z''(u) + r'(u)z''(u), noting

that in the present setting $k_n = z'/ar$, $k_g = -r'/ar$, $\boldsymbol{\nu} \cdot \boldsymbol{k} \cdot \boldsymbol{\nu} = b/a^3$, and $\boldsymbol{t} \cdot \boldsymbol{k} \cdot \boldsymbol{\nu} = 0$, and with the expressions

$$H = \frac{1}{a} \left(\frac{b}{a^2} + \frac{z'}{r} \right), \quad K = \frac{bz'}{a^4 r},$$
(44)

the coupled equations (42) become

$$\begin{split} \delta_{v} &: -p' + 2\mu \left(\frac{z'}{ar} v'_{n} + a^{2} K v \right) = 0 \quad \text{for } u \in I, \\ -p + 2\mu \left(\frac{1}{a} (av)' - \frac{b}{a^{3}} v_{n} \right) + \frac{\kappa}{2} (H - C_{0})^{2} + \kappa_{G} K + \sigma \frac{r'}{ar} \\ &= 0 \quad \text{at } u = u_{1,2}, \\ \delta_{p} &: \frac{1}{ar} (arv)' - H v_{n} = 0 \quad \text{for } u \in I, \\ \delta_{v_{n}} &: -2\mu \left(\frac{b}{a^{4}} (av)' + \frac{z'r'}{ar^{2}} v - (H^{2} - 2K) v_{n} \right) + pH \\ &+ \kappa \left[\frac{1}{ar} \left(\frac{r}{a} H' \right)' + \frac{H - C_{0}}{2} (H^{2} - 4K + HC_{0}) \right] = 0 \\ &\text{for } u \in I, \\ &- \kappa H' - \sigma \frac{z'}{r} = 0 \quad \text{at } u = u_{1}, \\ &\kappa H' - \sigma \frac{z'}{r} = 0 \quad \text{at } u = u_{2}, \end{split}$$

$$\delta_{(v_n)|_{\nu}}$$
: $\kappa(H - C_0) + \kappa_G \frac{z'}{ar} = 0$ at $u = u_{1,2}$. (45)

The shape of the vesicle is time dependent, and therefore we can view its parametrization as depending on time as well, i.e., r(u,t) and z(u,t). Denoting differentiation with respect to time by an overdot, the shape evolution equation (43) becomes

$$\dot{r} = vr' - \frac{z'}{a}v_n, \quad \dot{z} = vz' + \frac{r'}{a}v_n.$$
 (46)

This geometric evolution is Lagrangian since the surface is advected by the velocity of the material particles. However, only the evolution of the shape of the membrane matters since Eqs. (45) are invariant with respect to reparametrizations, i.e., they do not refer to a reference configuration and do not depend explicitly on time. Thus, in Eq. (46) v can be chosen rather arbitrarily, as long as it agrees with the physical velocity at the boundary.

In the axisymmetric case, a simple calculation shows that the viscous dissipation density can be computed as

$$d:d = \left(\frac{1}{a}(av)'\right)^2 + \left(\frac{r'}{r}v\right)^2 - \frac{2v_n}{a}\left(\frac{b}{a^3}(av)' + \frac{z'r'}{r^2}v\right) + (H^2 - 2K)v_n^2.$$
(47)

The particularization to an arclength parametrization (u=s,

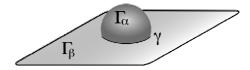


FIG. 1. Model for bud formation with two fluid membranes, a spherical cap with fixed area Γ_{α} and a punctured plane Γ_{β} .

a=1) used in [57] introducing the angle $\phi(s)$ from the *r* axis to the tangent vector to the generating curve is straightforward, with the caution that in the surface evolution equations $\dot{r}=\hat{v}\cos\phi+v_n\sin\phi, \dot{z}=-\hat{v}\sin\phi+v_n\cos\phi, \hat{v}$ should be chosen such that $(d/dt)(r'^2+z'^2)=0$ to preserve the arclength parametrization, or equivalently $\hat{v}+\phi'v_n=0$, subject to $\hat{v}(u_1)=v(u_1)$ and $\hat{v}(u_2)=v(u_2)$.

IV. BUDDING OF A SPHERICAL CAP

Consider a spherical bud protruding off an infinitely large planar fluid membrane, as in [34,17]. See also [14] for a related calculation. We assume that the composition of the bud and of the flat membrane is different, and consider an interface energy between the two phases. As illustrated in Fig. 1, we shall denote the budding spherical cap by Γ_{α} , the flat perforated membrane by Γ_{β} , and the interface between them by γ . We assume that the position of the plane containing Γ_{β} remains fixed. This model constrains the geometry in a reasonable but severe way, in such a way that the configuration of the membrane system can be described by a single parameter. This parameter is the angle ψ illustrated in Fig. 2. This allows us to obtain the dynamics, i.e., $\psi(t)$, from the single ordinary differential equation (ODE) that follows from the variational principle in Eq. (38), which is coupled to two systems of partial differential equations, that governing the bulk fluid and that governing the flow on the surface.

A. Setup

In the one-parameter family of configurations of the spherical bud, $\psi=0$ corresponds to a completely flat circular bud, while at $\psi=\pi$ the bud is a sphere. The inextensibility of the lipid bilayer completely determines the geometry of the system, and in particular sets the radius of the bud $R(\psi)$ and the radius of the neck $\rho_{neck}(\psi)$ during this motion.

The spherical caps for each ψ must have equal area as required by the inextensibility of the bilayer, say A_0 . Thus, we have $A_0 = 2\pi(1 - \cos\psi)R^2(\psi)$; hence

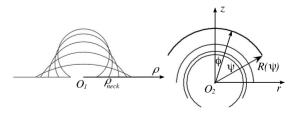


FIG. 2. Family of configurations of a bud in a frame fixed to the flat substrate (left) and relative to a frame centered at the centers of the spherical caps (right).

$$R(\psi) = \left(\frac{A_0}{2\pi(1-\cos\psi)}\right)^{1/2} = \frac{R_0}{\sqrt{1-\cos\psi}},$$
 (48)

where $R_0 = \sqrt{A_0/2\pi}$ is the radius of the sphere at $\psi = \pi/2$. For subsequent reference,

$$R'(\psi) = -\frac{1}{2}R(\psi)\frac{\sin\psi}{1-\cos\psi}.$$
(49)

For the calculations on Γ_{α} , it is convenient to consider a frame whose origin O_2 coincides with the center of the spherical caps throughout the motion. Note that, since inertial effects are neglected, the fact that this frame moves with respect to the fixed plane containing Γ_{β} is irrelevant. An arclength parametrization of the generating curve of the axisymmetric surface Γ_{α} , an arc of circle, for a given configuration labeled by ψ is given by $r(s)=R \sin \phi(s)$ and $z(s) = R \cos \phi(s)$, where $\phi(s)=s/R$, for $s \in [0, \psi R]$. The explicit dependence of *R* and *R'* on ψ defined by Eqs. (48) and (49) is omitted from this point on.

For the calculations on Γ_{β} and the bulk fluid flow, we shall use a frame with origin in the center of the circular hole of Γ_{β} , O_1 . The radius of the circle γ , the neck of the bud, is $\rho_{\text{neck}}(\psi) = R(\psi) \sin \psi$. Viewing ψ as a function of time to be determined, the normal velocity of the evolving bud Γ_{α} relative to O_2 is uniform and can be expressed as

$$v_n = R'\dot{\psi} = -\frac{1}{2}R\frac{\sin\psi}{1-\cos\psi}\dot{\psi}.$$
 (50)

The velocity of the boundary can be written in a frame whose origin is O_2 as

$$\boldsymbol{W} = \dot{\boldsymbol{\psi}}(\boldsymbol{R}'\boldsymbol{n} + \boldsymbol{R}\boldsymbol{\nu}) = \boldsymbol{v}_n \left(\boldsymbol{n} - 2\frac{1 - \cos\psi}{\sin\psi}\boldsymbol{\nu}\right). \tag{51}$$

It then follows that the velocity at which O_1 and O_2 move relative to each other is $v_{O_1,O_2} = v_n(2 - \cos \psi)$.

B. Solution of the surface flow in the α phase

The equation of balance of mass becomes here

$$\frac{1}{\sin\phi}\frac{\partial}{\partial\phi}(\sin\phi v) = -2v_n,\tag{52}$$

which is easily integrated to

$$v(s) = -2v_n \frac{1 - \cos \phi}{\sin \phi} = -2v_n \frac{1 - \cos(s/R)}{\sin(s/R)},$$
 (53)

where the boundary condition $v(\psi R) = \dot{\psi}R = -2v_n(1 - \cos \psi)/\sin \psi$, which follows from Eq. (51), has been used. It is readily checked that v(0)=0, and that when $\dot{\psi}>0$ we have $v \ge 0$ for $s \in [0, \psi R]$, as physically expected. The surface tension *p* can also be obtained from the governing equations and is coupled to the solution of the ambient fluid flow, but it does not affect the kinetics of the system as it does not dissipate power. We do not solve for it here, although it can be physically relevant to assess whether the vesicle is close to rupture. We can now compute the Rayleigh viscous dissipation. Inserting Eq. (52) into Eq. (47) and after some manipulations, we obtain

$$d:d = \frac{1}{2} \left(v' - \frac{\cot \phi v}{R} \right)^2 = 2 \left(\frac{v_n}{R} \right)^2 \left(\frac{1 - \cos \phi}{1 + \cos \phi} \right)^2.$$

Consequently, noting that both v_n and R are constant in the spherical cap we have

$$W_{D,\alpha}(\psi,\dot{\psi}) = 4\pi\mu_{\alpha}v_{n}^{2}\int_{0}^{\psi} \left(\frac{1-\cos\phi}{1+\cos\phi}\right)^{2}\sin\phi\,d\phi$$
$$= \pi\mu_{\alpha}R_{0}^{2}\frac{1+\cos\psi}{(1-\cos\psi)^{2}}I(\psi)\dot{\psi}^{2},$$
(54)

where

$$I(\psi) = -(1 + \cos \psi) + \frac{4}{1 + \cos \psi} + 4 \ln 2(1 + \cos \psi) - 4 \ln 2.$$

1. Solution of the surface flow in the β phase

The 2D flow in the β phase can be obtained from symmetry considerations and the equation of conservation of mass, the solution being a radial field

$$v(\rho) = \frac{\rho_{\text{neck}}(\psi)}{\rho} \dot{\rho}_{\text{neck}}(\psi) = \frac{R^2 \sin \psi(\cos \psi - 1)}{2\rho} \dot{\psi}.$$
 (55)

The surface tension in the β phase is obtained from the equation of balance of linear momentum in the ρ direction, and, as before, couples with the ambient flow mechanics and is irrelevant for the dynamics of the process. It is readily checked that the Rayleigh dissipation potential in the β phase is

$$W_{D,\beta}(\psi, \dot{\psi}) = \pi \mu_{\beta} R_0^2 \frac{1 - \cos \psi}{2} \dot{\psi}^2.$$
 (56)

C. Solution of the bulk flow

To compute the dissipation rate of the ambient flow, we combine an asymptotic solution with finite element calculations. Consider first a vanishingly small vesicle protruding off a plane that divides the space into two half spaces. To this end, we adapt a general solution in [58]. We consider a volume-expanding point located at the surface, i.e., a point flow source, and also the prescribed velocity field from Eq. (55). In [17], the surface flow dissipation was neglected and for the ambient flow solution only the volume contribution to this solution was considered. In a spherical coordinate system (r, ϕ, θ) centered at O_1 , we obtain

$$V_{\phi}^{b} = \frac{S}{2\pi} \frac{\cos \phi (1 - \cos \phi)}{\sin \phi} r^{-1},$$
 (57)

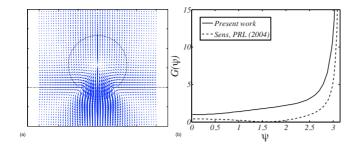


FIG. 3. (Color online) Structure of the bulk flow in the vicinity of the bud at a representative configuration (left). The arrows have the same scale, and are plotted for $\dot{\psi}=1$. Bulk dissipation function as a function of ψ (right).

$$V_r^b = \frac{\dot{S}}{2\pi} (1 - 2\cos\phi)r^{-1} + \frac{3\dot{V}}{2\pi}\cos^2\phi r^{-2}, \qquad (58)$$

with $S = \pi \rho_{neck}^2(\psi)$ and $V = (\pi/3)R^3(\psi)(2-3\cos\psi + \cos^3\psi)$, and thus $\dot{S} = -\pi R^2(\psi)\sin\psi(1-\cos\psi)\dot{\psi}$ and $\dot{V} = (\pi/2)R^3(\psi)\sin\psi\cos\psi(1-\cos\psi)\dot{\psi}$ in the upper half space. In the lower half space the rate of change of the volume reverses its sign.

In computing the dissipation potential for the ambient fluid, the dissipation density cannot be integrated in the full space because it blows up. For a careful estimation of the dissipation, we divide space into two regions, the sphere of radius R_{cutoff} centered at O_1 and its complement. The Rayleigh dissipation produced outside the sphere follows from the asymptotic solution above, and results in

$$W_{D,\text{out}}^{b} = \pi \mu^{b} \sin^{2} \psi \left(\frac{11}{10} \frac{R_{0}^{6}}{R_{\text{cutoff}}^{3}} \frac{\cos^{2} \psi}{1 - \cos \psi} + \ln 4 \frac{R_{0}^{4}}{R_{\text{cutoff}}} \right) \dot{\psi}^{2}.$$
(59)

The dissipation within the sphere (O_1, R_{cutoff}) and around the bud is computed using a finite element axisymmetric calculation. For each ψ , two finite element calculations are set up, one in the upper part of the sphere delimited by Γ_{α} and Γ_{β} and one in the lower part. Since the dissipation is proportional to $\dot{\psi}^2$, in the calculations we fix $\dot{\psi}=1$. The boundary conditions at the surface of the sphere of radius $R_{\rm cutoff}$ are taken from the asymptotic solution, while on Γ_{α} and Γ_{β} the velocity field in the bulk is prescribed to match the solutions of the flows in these domains given in the previous sections, in agreement with Eq. (39). The values of the computed dissipations converge very fast for increasing values of R_{cutoff} of a few times R_0 . The flow patterns obtained in selected configurations are depicted in Fig. 3 (left). The Rayleigh dissipation inside the sphere, $W_{D,in}^b$, obtained computationally is then added to $W_{D,out}^{b}$ to obtain the total Rayleigh dissipation, expressed as

$$W_D^b(\psi, \dot{\psi}) = \pi \mu^b R_0^3 G(\psi) \dot{\psi}^2.$$
(60)

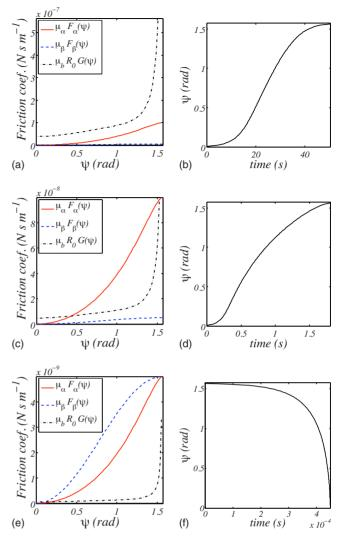


FIG. 4. (Color online) Dissipative contributions in the numerator of Eq. (65) (left), and time evolution of the system $\psi(t)$ (right) for examples A (top row), B (middle row), and C (bottom row).

The nondimensional function $G(\psi)$ is plotted in Fig. 3 (bottom).

To avoid the singularity of the asymptotic solution, [17] removed a small hemispherical portion of domain in the vicinity of the point source representing the bud, of size $R(\psi)$ in the upper half space and of size $\rho_{neck}(\psi)$ in the lower half space. The resulting approximation to the Rayleigh dissipation potential is then $W_D^b \approx 11/5\mu^b/\pi(1/R^3+1/\rho_{neck}^3)\dot{V}^2$. As shown in Fig. 3 (right), this approximation severely underestimates the viscous dissipation of the bulk fluid, particularly for intermediate values of ψ . This figure also shows how the dissipation rate for $\dot{\psi}=1$ blows up when the bud is nearly closed, which effectively stalls the time evolution of the system near this point. This is a consequence of the rigidity of the geometry we are considering. A flexible vesicle would change its shape to relax the dissipation. Away from this point, the model we consider seems reasonable.

D. Energy release rate

Assuming constant line tension σ , the interfacial energy is simply $E_I = 2\pi\sigma\rho_{\text{neck}}(\psi) = 2\pi\sigma R(\psi)\sin\psi$. The interfacial energy release rate simplifies to

$$G_I(\psi, \dot{\psi}) = \pi \sigma R_0 \sqrt{1 - \cos \psi \dot{\psi}}.$$
 (61)

Noting that the surface area of the spherical cap is $2\pi R^2(\psi)(1-\cos\psi)$, the curvature energy adopts the form $E_{\rm HC} = \pi (1-\cos\psi) [\kappa (2+C_0R)^2 + 2\kappa_G]$; hence

$$G_{\rm HC}(\psi, \dot{\psi}) = -2\pi \sin \psi \left[\kappa \left(2 + \frac{C_0 R_0}{\sqrt{1 - \cos \psi}} \right) + \kappa_G \right] \dot{\psi}.$$
(62)

E. Dynamics of budding

The dynamics of the budding process can now be established through the principle of virtual power, which states here that for each ψ , the rate at which the process occurs is such that the dissipative forces equilibrate the conservative driving forces:

$$0 = \frac{\partial}{\partial \dot{\psi}} (W_{D,\alpha} + W_{D,\beta} + W_D^b - G_{\rm HC} - G_l), \qquad (63)$$

which results in

$$R_0^2 \left[\mu_{\alpha} F_{\alpha}(\psi) + \mu_{\beta} F_{\beta}(\psi) + \mu^b R_0 G(\psi) \right] \psi$$
$$= \frac{\sigma R_0}{2} H_{\sigma}(\psi) + H_{\kappa}(\psi) \left[\kappa \left(2 + \frac{C_0 R_0}{\sqrt{1 - \cos \psi}} \right) + \kappa_G \right], \tag{64}$$

where $H_{\sigma}(\psi) = \sqrt{1 - \cos \psi}$, $H_{\kappa}(\psi) = -\sin \psi$, and

$$F_{\alpha}(\psi) = \frac{1+\cos\psi}{(1-\cos\psi)^2} I(\psi), \quad F_{\beta}(\psi) = \frac{1-\cos\psi}{2}.$$

This first-order ODE provides the time evolution $\psi(t)$. The solution to this ODE follows from

$$= \int_{\psi(0)}^{\psi(t)} \frac{R_0^2 [\mu_{\alpha} F_{\alpha}(\xi) + \mu_{\beta} F_{\beta}(\xi) + \mu^b R_0 G(\xi)]}{(\sigma R_0/2) H_{\sigma}(\xi) + [\kappa (2 + C_0 R_0/\sqrt{1 - \cos \xi}) + \kappa_G] H_{\kappa}(\xi)} d\xi.$$
(65)

F. Discussion

1

For the sake of this discussion, we assume $\kappa_G=0$ and $C_0=0$. The numerator of the integrand in Eq. (65) embodies the dissipative mechanisms while the denominator represents the driving forces. Each of these terms introduces a length scale. It is convenient to introduce a conventional classification of synthetic lipid vesicles according to their size, that distinguishes between small unilamellar vesicles (SUVs) of diameters between 20 and 100 nm, large unilamellar vesicles (LUVs) of diameters between 100 nm and 1 μ m, and giant unilamellar vesicles (GUVs) of diameters larger than 1 μ m, which can reach 100 μ m.

In the denominator, the fact that the line tension term is multiplied by R_0 and the curvature term is not introduces the so-called invagination length [34,35]

$$\ell_1 = \frac{4\kappa}{\sigma}.\tag{66}$$

For lipid vesicles in the liquid phase, typical values for these parameters are $\kappa \sim 10^{-19}$ J [9] and $\sigma \sim 10^{-11} - 10^{-12}$ N [1,34,35], which result in $\ell_1 \sim 40-400$ nm. For buds smaller than this length scale, the curvature elasticity dominates line tension, while the opposite happens for larger buds.

Similarly, the fact that the bulk viscosity term in the numerator is multiplied by the size of the bud R_0 while the surface viscosity terms are not induces another length scale

$$\ell_2 = \frac{\mu}{\mu^b}.\tag{67}$$

This length scale also arises in the Saffman-Delbruck theory for the diffusion of membrane inclusions [12]; see also [56]. Large buds measured in terms of ℓ_2 will display dynamics governed by the dissipation in the bulk fluid, while the dynamics of small buds will be dictated by the membrane dissipation. Typically, the surrounding fluid has a viscosity close to that of water, $\mu^b \sim 10^{-3}$ N s m⁻². As for the twodimensional viscosity of fluid membranes, the ranges of values can be quite wide. Consequently, ℓ_2 strongly depends on the particular amphiphilic mixture under consideration, as well as the environmental conditions. Typical viscosities for lipid membranes in the liquid phase are $\mu \sim 5$ $\times 10^{-9}$ N s m⁻¹ [9], resulting in $\ell_2 \sim 5 \mu$ m. The membrane viscosity diverges as the temperature is lowered, reaching the gel phase. In liquid-ordered (L_o) phases observed in multicomponent GUVs, the diffusion coefficient of chemical probes has been reported to decrease between one and two orders of magnitude, depending on the chemical composition, as compared to the liquid disordered (L_d) phase [2]. According to the theory in [12], this would imply a viscosity in L_o phases between one and two orders of magnitude larger than in L_d phases; hence $\ell_2 \sim 50-500 \ \mu\text{m}$. Thus, the simple example considered here suggests that for transport vesicles and organelle formation within the cell (of sizes of tens to hundreds of nanometers), or for synthetic lipid vesicles in the range of SUVs, LUVs, and even GUVs depending on the chemical composition, membrane dissipation dominates the dissipation in the bulk fluid. This challenges to some degree the predominant view that in GUVs the only relevant source of dissipation is that of the bulk fluid. For instance, in recent experiments on multicomponent GUVs, buds of L_o phases of a few micrometers, hence smaller than ℓ_2 , were studied [1,2].

One important observation is that for realistic parameter values of fluid membranes, ℓ_1 is smaller than ℓ_2 . For lipid membranes in the liquid phase, we have seen that ℓ_1 \sim 40–400 nm and $\ell_2 \sim$ 5–50 μ m. This fact allows us to distinguish three regimes. In regime I, for small buds (R_0) $< \tilde{\ell}_1$), curvature elasticity and membrane viscosity govern the dynamics, and the characteristic time scale $t \sim \mu R_0^2 / 2\kappa$ follows from Eq. (65). In regime II for intermediate buds $(\ell_1 < R_0 < \ell_2)$, the line tension and the membrane viscosity dominate resulting in the characteristic time scale t $\sim 2\mu R_0/\sigma$. In regime III for large buds $(R_0 > \ell_2)$ the characteristic time scale of budding $t \sim 2\mu^b R_0^2 / \sigma$ results from the line tension and the dissipation in the bulk fluid. The discussion of the previous paragraph suggests that giant unilamellar vesicles do not necessarily lie in regime III. In fact, GUVs made out of L_o phases typically lie in regime II.

The way the size of the vesicle enters in these time scale estimates suggests that the model presented here could be compared against experiments, particularly in regimes II and III, where the vesicles can be observed by optical microscopy. Alternatively, some experimental conditions promote the fusion of collections of vesicles made out of a single lipid composition between themselves or into a larger vesicle. In this situation, line tension does not operate and the length scale ℓ_2 separates two regimes. Below this length scale, the typical time scale of fusion events is $t \sim \mu R_0^2/2\kappa$, while above it the time scale is $t \sim \mu^b R_0^3/\kappa$. By recording the typical fusion time (after the neck has been formed) as a function of vesicle size, the present theory could be experimentally tested.

In recently developed polymer liquid vesicles [5,6], selfassembled from dilute solutions of amphiphilic block copolymers, the membrane viscosity can be three orders of magnitude larger with typical values of $\mu \sim 2$ $\times 10^{-6}$ N s m⁻¹. This results in $\ell_2 \sim 2$ mm, and very slow shape changes as recorded in experiments on the dynamics of vesicle fusion [20]. Consequently, for these systems only regimes I and II are physically meaningful, and membrane dissipation overwhelmingly dominates the bulk fluid dissipation.

By way of illustration, we exercise the model for the budding of a spherical cap, i.e., we solve the ODE for $\psi(t)$ using Eq. (65), in three instances of interest. In all cases, we assume $\kappa = 10^{-19}$ J, $\kappa_G = 0$, $C_0 = 0$, and $\mu^b \sim 10^{-3}$ N s m⁻². We consider first two examples representative of recent experiments on multicomponent GUVs, in which we take σ $= 10^{-12}$ N, $\mu_\beta = 5 \times 10^{-9}$ N s m⁻¹ for the viscosity of lipid membrane Γ_β , and a higher value of $\mu_\alpha = 20\mu_\beta$ for the bud Γ_α , which models a liquid ordered phase. We consider representative sizes for the buds as observed in [1,2]: R_0 $= 40 \ \mu m$ in example A, while $R_0 = 5 \ \mu m$ in example B. In these two examples, the initial shape of the bud is a small perturbation of a planar disk. Since for these buds line tension dominates the curvature elasticity, the interface will shrink to a point and the bud will evolve into a full sphere. The perturbation is introduced because the planar disk configuration is an equilibrium, yet unstable, configuration. Example *C* studies the fusion of a small vesicle of $R_0=60$ nm into a much larger lipid membrane, a crude model for a transport vesicle fusing with the plasma membrane. In this example we assume that Γ_{α} and Γ_{β} are made out of the same material; hence $\sigma=0$ and $\mu_{\alpha}=\mu_{\beta}$. Here, in the absence of line tension and spontaneous curvature, the bud naturally evolves toward the planar disk configuration. For this reason, the example starts from a perturbation of the full sphere configuration, which now is an unstable equilibrium state.

Figure 4 shows the relative contributions of the dissipative mechanisms in the integrand Eq. (65) as well as the solutions $\psi(t)$ for each example. As for the energetic mechanisms, line tension dominates examples A and B, while only curvature elasticity is operative in example C. It is clear from the figure that examples A and B, representative of typical multicomponent GUV experiments, lie between regimes II and III. Hence they are driven by line tension and significantly dragged by the viscosity of both the membrane and the surrounding fluid. In example C, surface dissipation dominates bulk dissipation, and the process occurs at a much higher rate, particularly at later stages.

V. CONCLUSIONS

Motivated by the out-of-equilibrium behavior of systems in biology and bioinspired technology, we have studied the relaxation dynamics of fluid membranes with a particular emphasis on the two-dimensional viscous flow of membrane constituents on the curved, time-evolving geometry of a vesicle. We have derived from the balance principles of continuum mechanics a geometric form of the governing equations for the 2D Stokes flow on a curved moving surface. We have coupled this surface viscous flow to curvature elasticity, the line tension arising in vesicles with boundary or with several phases, and to the flow of the ambient bulk fluid. The resulting coupled system of equations describes the dynamics of fluid membranes. As a minimal yet informative model for budding of vesicles or membrane fusion, we have considered a simple one-degree-of-freedom system consisting of a spherical cap membrane protruding off an infinite planar membrane, embedded in a viscous fluid. This example provides insight into the dynamics of fluid membranes. In particular, it enables us to identify three regimes for the dynamics of fluid membranes, defined in terms of two characteristic lengths. For small vesicles, curvature elasticity and membrane viscosity set the dynamics. For vesicles of intermediate size, line tension and membrane viscosity are the dominant driving and dissipative mechanisms. For large vesicles, line tension and the bulk viscosity become dominant. We find that the parameter range in which membrane viscosity dominates bulk viscosity is rather common in cell biology and in man-made bioinspired systems. This challenges the idea that for large synthetic vesicles the main dissipation mechanism is that of the ambient fluid. For polymerosomes of any realistic size or for small transport vesicles in the cell, the surface viscous flow in the membrane provides the dominating energy dissipation mechanism of the vesicle. We believe that this research may provide fertile grounds for targeted experiments and numerical studies of more realistic geometries.

ACKNOWLEDGMENTS

We gratefully acknowledge the support of the Italy-Spain Integrated Action (Grant No. HI2006-0212). M.A. acknowledges the support of the European Commission (Grant No. MIRG-CT-2005-029178), the Ministerio de Ciencia e Innovación (Grant No. DPI2007-61054), and the Generalitat de Catalunya through ICREA Academia for financial support. Adrian Rosolen is acknowledged for technical assistance.

APPENDIX A: FACTS OF DIFFERENTIAL GEOMETRY

A general introduction to the notions of differential geometry useful here can be found in [59,60]. Next, we provide the notation used, as well as some specific results used in the paper.

1. Exterior calculus and differential forms

Given a Riemannian manifold Γ of dimension *n* (here we consider surfaces embedded in \mathbb{R}^3), its tangent bundle (whose sections are vector fields on Γ) is denoted by $T\Gamma$, while $T^*\Gamma$ denotes its dual. $T^*\Gamma$ is the cotangent bundle, where the differential one-forms exist. The metric tensor of the manifold is denoted by g or g_{ab} in components, while its inverse is g^{\sharp} or g^{ab} . The operation of lowering the indices of a tensor is denoted by \flat , the flat operator. The sharp operator \sharp raises the indices of a tensor. For example, if $\beta \in T^*\Gamma$ is a differential one-form, β^{\sharp} is a vector field defined by $(\beta^{\sharp})^{a}$ $=\beta^a = g^{ab}\beta_b$. Conversely, given a vector field $\boldsymbol{v} \in T\Gamma$, the differential one-form v^{\flat} is defined by $v_a = g_{ab}v^b$. Differential k-forms are completely antisymmetric covariant tensors, and the bundle of differential k-forms is denoted by $\Omega^k(\Gamma)$. The wedge product between differential forms, an antisymmetrized tensor product, is denoted by \wedge . If α is a k-form and β is an *l*-form, $\alpha \wedge \beta$ is a (k+l)-form. The natural differential operator acting on differential forms is the exterior derivative $\mathbf{d}: \Omega^k(\Gamma) \to \Omega^{k+1}(\Gamma)$. The Hodge star operator $*: \Omega^k(\Gamma)$ $\rightarrow \Omega^{n-k}(\Gamma)$ is defined by the relation $\alpha \wedge *\beta = (\alpha \cdot \beta) dV$ for all $\alpha, \beta \in \Omega^k(\Gamma)$, where dV is the volume form (the area form dS) for surfaces) induced by the metric tensor and \cdot denotes the inner product of differential forms. The co-differential operator $\delta: \Omega^{k+1}(\Gamma) \to \Omega^k(\Gamma)$ is the formal L^2 adjoint of the exterior derivative, i.e.,

$$\int_{\Gamma} (\mathbf{d}\alpha \cdot \boldsymbol{\beta}) dV = \int_{\Gamma} \mathbf{d}\alpha \wedge \ast \boldsymbol{\beta} = \int_{\Gamma} \alpha \wedge \ast \boldsymbol{\delta}\boldsymbol{\beta} = \int_{\Gamma} (\alpha \cdot \boldsymbol{\delta}\boldsymbol{\beta}) dV$$

and follows from $\delta = (-1)^{nk+1} * \mathbf{d} *$, where k+1 is the order of the differential form it is acting on, resulting in a *k*-form. Thus, for two-dimensional manifolds, $\delta = -*\mathbf{d} *$.

2. Covariant differentiation

The symbol ∇ denotes the covariant differentiation on the manifold. The covariant derivative of the metric is zero,

 $\nabla \mathbf{g} = 0$ and $\nabla \mathbf{g}^{\sharp} = 0$. This is the reason why the operations of raising and lowering indices commute with the covariant derivative. In index notation, covariant differentiation is denoted by |a|. Note that the coordinate expression of the covariant derivative involves the Christoffel symbols or coefficients of the Riemannian connection. For example, if we denote the coordinate system by $\{x^a\}$, for a vector field \boldsymbol{v} we have

$$v^{a}{}_{|b} = \boldsymbol{\nabla}_{b} V^{a} = \frac{\partial V^{a}}{\partial x^{b}} + \Gamma^{a}{}_{cb} V^{c}. \tag{A1}$$

When acting on scalar fields, the covariant derivative coincides with the exterior derivative, and produces a one-form. The sharp operator turns this one-form into the gradient operator on the manifold grad $f = (\mathbf{d}f)^{\sharp}$, in coordinates

$$(\operatorname{grad} f)^a = g^{ab} f_{|b} = g^{ab} \frac{\partial f}{\partial x^b}.$$

(

The divergence is the negative adjoint operator of the gradient and follows from div $\boldsymbol{v} = \boldsymbol{v}^a|_a$. It can also be defined in terms of the codifferential as div $\boldsymbol{v} = -\delta \boldsymbol{v}^b$. We denote by ∇^* the formal L^2 adjoint of the covariant derivative.

3. Curvature

Let β denote a one-form. Then $\beta_{a|b|c} - \beta_{a|c|b} = \beta_d R^d_{abc}$, where R^l_{abc} denotes the Riemannian curvature tensor (a measure of the noncommutativity of the second covariant derivative). Analogously, for a vector field \boldsymbol{v} , we have $v^a_{|b|c}$ $-v^a_{|c|b} = R^a_{bcd}v^d$. Consequently, $v^a_{|b|a} - v^a_{|a|b} = v^c \mathcal{R}_{bc}$, where $\mathcal{R}_{bc} = R^a_{bac}$ is the Ricci curvature, whose trace (the scalar curvature) is twice the Gaussian curvature K for surfaces. As a matter of fact, for surfaces in \mathbb{R}^3 , $\mathcal{R}_{bc} = Kg_{bc}$, and consequently

$$v^{a}_{|b|a} - v^{a}_{|a|b} = v^{c}Kg_{bc} = Kv_{b}.$$

We denote by k_{ab} the second fundamental form and by $H = k_{ab}g^{ab}$ twice the mean curvature. From the Codazzi-Mainardi equations $k_{ab|c} = k_{bc|a} = k_{ca|b}$ we get

$$k^{ab}_{\ |b} = g^{ac} H_{|c}.$$

4. Laplacians

For functions, the Laplacian on a manifold (Laplace-Beltrami operator) can be defined in terms of the covariant derivative and its adjoint $\Delta f = -\nabla^* \nabla f = \operatorname{div}(\operatorname{grad} f) = g^{ab} f_{|a|b}$. The Laplace-Beltrami operator can also be defined in terms of the exterior derivative $\Delta f = -\delta \mathbf{d} f$. These two definitions are equivalent.

For a vector field (or a differential form), there are two common Laplacians. On the one hand, one can define for any tensor field $\hat{\Delta} = -\nabla^* \nabla$, which for a vector field can be computed as $(\hat{\Delta} v)^a = g^{bc} v^a{}_{|b|c}$, and similarly for a differential oneform $(\hat{\Delta}\beta)_a = g^{bc}\beta_{a|b|c}$. This second order self-adjoint operator is called the Bochner or rough Laplacian. On the other hand, the Laplace-de Rham operator (also called the Hodge-de Rham Laplacian) $\Delta^R: \Omega^k \to \Omega^k$ acting on differential forms is defined as $\Delta^R = -\delta \mathbf{d} - \mathbf{d} \delta$. This operator can be extended to vector fields by $\Delta^R \boldsymbol{v} = [\Delta^R(\boldsymbol{v}^b)]^{\sharp}$. Recalling that div= $-\delta$, we recognize from the definition of Δ^R the classical identity of two- and three-dimensional vector calculus $\Delta \boldsymbol{v} =$ $-\nabla \times \nabla \times \boldsymbol{v} + \nabla(\nabla \cdot \boldsymbol{v})$. Thus, the generalization of the curlcurl operator to *n*-dimensional manifolds is $\delta \mathbf{d}$.

Unlike the case of scalar fields, for vectors or differential one-forms these two Laplacians are not equal in general. In fact, the Bochner formula [61], also called the Weitzenböck identity, states that $(\Delta^R \beta)_a = (\hat{\Delta} \beta)_a - \beta_c g^{cb} \mathcal{R}_{ba}$, which for a surface in \mathbb{R}^3 results in

$$\hat{\Delta}\boldsymbol{\beta} = \Delta^R \boldsymbol{\beta} + K \boldsymbol{\beta} \quad \text{or} \quad \hat{\Delta}\boldsymbol{v} = \Delta^R \boldsymbol{v} + K \boldsymbol{v}.$$

APPENDIX B: AXISYMMETRIC SURFACES

Let us consider a parametrization of a surface of revolution around the z axis Γ , of the form

$$\mathbf{x}(u,\theta) = (r(u)\cos \theta, r(u)\sin \theta, z(u))$$

for $u \in [u_1, u_2]$ and $\theta \in [0, 2\pi)$, expressed in Cartesian coordinates. The natural tangent vectors associated with the co-ordinates $(x^a) = (u, \theta)$ are

$$\frac{\partial}{\partial u} = (r'(u)\cos\theta, r'(u)\sin\theta, z'(u)),$$
$$\frac{\partial}{\partial \theta} = (-r(u)\sin\theta, r(u)\cos\theta, 0).$$

From this point on, we omit the explicit dependence on u of the functions r and z. The natural basis of the tangent plane at any point on the surface is then $\{e_a\} = \{\partial/\partial u, \partial/\partial\theta\}$, while the natural basis for the cotangent space is $\{e^a\} = \{du, d\theta\}$. The metric tensor and its inverse for this surface relative to the standard Euclidean metric in the natural bases are

$$\{g_{ab}\} = \begin{pmatrix} a^2 & 0\\ 0 & r^2 \end{pmatrix}, \quad \{g^{ab}\} = \begin{pmatrix} 1/a^2 & 0\\ 0 & 1/r^2 \end{pmatrix},$$

where $a^2(u) = [r'(u)]^2 + [z'(u)]^2$. An arclength parametrization of the generating curve is enforced by requiring a(u) = 1. We denote the determinant of the metric tensor by $g = \det g_{ab} = a^2 r^2$. A simple calculation shows that the unit normal to the surface can be written as $n = 1/a(-z' \cos \theta, -z' \sin \theta, r')$ and the second fundamental form in the natural basis is written as

$$\{k_{ab}\} = \frac{1}{a} \begin{pmatrix} b & 0 \\ 0 & rz' \end{pmatrix},$$

where b(u) = -r''(u)z'(u) + r'(u)z''(u). The mean and Gaussian curvatures are computed as the trace and the determinant of

$$\{k_{b}^{a}\} = \{g^{ac}k_{cb}\} = \frac{1}{a} \binom{b/a^{2} \quad 0}{0 \quad z'/r}.$$

The exterior derivative of a function on Γ , $f(u, \theta)$, is

$$\mathbf{d}f = \frac{\partial f}{\partial x^a} \mathbf{e}^a = \frac{\partial f}{\partial u} du + \frac{\partial f}{\partial \theta} d\theta,$$

and its gradient

grad
$$f = (\mathbf{d}f)^{\sharp} = g^{ab} \frac{\partial f}{\partial x^{b}} \mathbf{e}_{a} = \frac{1}{a^{2}} \frac{\partial f}{\partial u} \frac{\partial}{\partial u} + \frac{1}{r^{2}} \frac{\partial f}{\partial \theta} \frac{\partial}{\partial \theta}.$$

The exterior derivative of a one-form $\omega = f du + g d\theta$ is

$$\mathbf{d}\boldsymbol{\omega} = \left(\frac{\partial g}{\partial u} - \frac{\partial f}{\partial \theta}\right) d\boldsymbol{u} \wedge d\boldsymbol{\theta}.$$

Any two-form is proportional to the volume (area) form $dS = \sqrt{g} du \wedge d\theta$. The exterior derivative of a two-form is zero. The Hodge star of the basis vectors can be computed using textbook formulas [60],

$$*du = \frac{r}{a}d\theta, \quad *d\theta = -\frac{a}{r}du,$$
$$*du \wedge d\theta = \frac{1}{ar}, \quad *1 = ar \, du \wedge d\theta = dS.$$

With this in mind, the Laplacian of a scalar function can be computed as

$$\Delta^{R} f = -\delta \mathbf{d} f = \frac{1}{ar} \left[\frac{\partial}{\partial u} \left(\frac{r}{a} \frac{\partial f}{\partial u} \right) + \frac{\partial}{\partial \theta} \left(\frac{a}{r} \frac{\partial f}{\partial \theta} \right) \right].$$

Given a vector field expressed in the natural basis by $F = F^u \partial / \partial u + F^\theta \partial / \partial \theta$, the associated one-form is $F^\flat = a^2 F^u du + r^2 F^\theta d\theta$, and we can compute

$$*F^{\flat} = ar(-F^{\theta}ds + F^{u}d\theta),$$
$$\mathbf{d} * F^{\flat} = \left(\frac{\partial(arF^{u})}{\partial u} + ar\frac{\partial F^{\theta}}{\partial \theta}\right)du \wedge d\theta,$$
$$\operatorname{div} F = -\mathbf{\delta}F = *\mathbf{d} * F^{\flat} = \frac{1}{ar}\frac{\partial(arF^{u})}{\partial u} + \frac{\partial F^{\theta}}{\partial \theta}.$$

The curl-curl of a one-form $\omega = f du + g d\theta$ can be computed as

$$\boldsymbol{\delta}\mathbf{d}\,\boldsymbol{\omega} = \frac{1}{r^2}\frac{\partial}{\partial\theta}\left(\frac{\partial g}{\partial u} - \frac{\partial f}{\partial\theta}\right)d\boldsymbol{u} - \frac{r}{a}\frac{\partial}{\partial u}\left[\frac{1}{ar}\left(\frac{\partial g}{\partial u} - \frac{\partial f}{\partial\theta}\right)\right]d\theta.$$

To compute covariant derivatives of vector fields and differential one-forms, the Christoffel symbols are needed [see Eq. (A1)]. The formula for the Christoffel symbols

$$\Gamma^{a}_{bc} = \frac{1}{2}g^{ad}(\partial_{c}g_{db} + \partial_{b}g_{dc} - \partial_{d}g_{bc})$$

allows us to compute

$$\{\Gamma_{\cdot\cdot}^u\} = \begin{pmatrix} a'/a & 0\\ 0 & -rr'/a^2 \end{pmatrix}, \quad \{\Gamma_{\cdot\cdot}^\theta\} = \begin{pmatrix} 0 & r'/r\\ r'/r & 0 \end{pmatrix}.$$

For instance, the covariant derivative of a vector field of the form $\mathbf{v} = \mathbf{v}(u)\partial/\partial u$ is

$$\{v^{a}_{\ |b}\} = \begin{pmatrix} v' + (a'/a)v & 0\\ 0 & (r'/r)v \end{pmatrix} = \begin{pmatrix} (av)'/a & 0\\ 0 & (r'/r)v \end{pmatrix}$$

APPENDIX C: VARIATIONS OF THE HELFRICH-CANHAM ENERGY

We consider variations of the surface of the form x+tVwhere the surface velocity has a tangential and a normal component, $V=v_nn+v$. Furthermore, at the boundary of the surface $\partial\Gamma$, we decompose the tangential velocity as follows:

$$V|_{\partial\Gamma} = v_n n + v_{\nu} \nu + v_t t.$$

By *n* we denote the unit normal to the surface, by ν the unit outer normal to the boundary and tangential to the surface, by *t* the tangential unit vector to the boundary of the surface, and by *N* the normal to the boundary viewed as a curve in space.

In most references dealing with the Helfrich-Canham and related energies [59] only normal variations are considered. This is indeed sufficient for surfaces without boundary, since only the normal velocity changes the shape of the surface. However, as we shall see below, this is not the case for surfaces with a boundary.

We first compute the rate of change of the mean curvature part of the Helfrich-Canham energy,

$$\left. \frac{d}{dt} \right|_{t=0} \int_{\Gamma} (H - C_0)^2 dS = \int_{\Gamma} 2(H - C_0) \dot{H} \, dS$$
$$+ \int_{\Gamma} (H - C_0)^2 \dot{d}S.$$

As shown in [59], $\dot{H} = \Delta v_n + v_n (H^2 - 2K)$. As for the time derivative of the area element, besides the regular contribution considered in this reference, $\dot{dS} = -Hv_n dS$, for surfaces with boundary, we have also a singular contribution concentrated at the boundary, $\dot{dS} = -Hv_n dS + v_\nu \delta(\partial\Gamma)(\mathbf{v} \cdot dS)$. Here, $\delta(\partial\Gamma)$ denotes a Dirac mass concentrated at the boundary of the surface. Consequently, the above expression becomes

$$\begin{split} \int_{\Gamma} 2(H-C_0) [\Delta v_n + v_n (H^2 - 2K)] dS &- \int_{\Gamma} (H-C_0)^2 H v_n dS \\ &+ \int_{\partial \Gamma} (H-C_0)^2 \boldsymbol{v} \cdot \boldsymbol{\nu} \, d\ell \,. \end{split}$$

By applying Green's formula twice on the term involving the surface Laplacian of v_n , and assuming for simplicity that κ and C_0 are uniform on the surface, we finally obtain

$$\frac{d}{dt} \bigg|_{t=0} \int_{\Gamma} \frac{\kappa}{2} (H - C_0)^2 dS$$
$$= \int_{\Gamma} \kappa \bigg(\Delta H + \frac{H - C_0}{2} (H^2 - 4K + HC_0) \bigg) v_n dS$$
$$- \int_{\partial \Gamma} \kappa (\operatorname{grad} H \cdot \boldsymbol{\nu}) v_n d\ell$$

+
$$\int_{\partial \Gamma} \kappa (H - C_0) (\nabla v_n \cdot \boldsymbol{\nu}) d\ell$$

+ $\int_{\partial \Gamma} \frac{\kappa}{2} (H - C_0)^2 (\boldsymbol{v} \cdot \boldsymbol{\nu}) d\ell$.

We now turn to the rate of change of the Gaussian curvature part of the Helfrich-Canham energy, and assuming for simplicity that κ_G is constant, we want to compute

$$D = \left. \frac{d}{dt} \right|_{t=0} \int_{\Gamma} K \, dS = \int_{\Gamma} \dot{K} \, dS + \int_{\Gamma} K \, \dot{d}S.$$

We first note that, for surfaces without boundary and constant genus, the above expression vanishes owing to the Gauss-Bonnet theorem. We are interested in surfaces with a boundary, for which the formula

$$\int_{\Gamma} K \, dS = 2 \, \pi \chi - \int_{\partial \Gamma} k_g d\ell$$

holds $(k_g \text{ is the geodesic curvature of the curve } \partial \Gamma)$, and in general this variation does not vanish. We recall that the Gaussian curvature is obtained as $K = \det(k_a^{\ b}) = \det(k_{acg}^{\ cb})$. From Jacobi's formula, we have

$$\dot{K} = \left. \frac{d}{dt} \right|_{t=0} [\det(k_a^{\ b})] = K(k^{-1})_a^{\ c} k_c^{\ a}.$$

The two-dimensional form of the Cayley-Hamilton formula gives

$$(k^{-1})_{a}^{\ c} = -\frac{1}{K}(k_{a}^{\ c} - H\delta_{a}^{\ c}),$$

and we also recall from [59] that $k_{cd} = (v_n)_{|c|d} - v_n k_c^{\ e} k_{ed}$ and $\dot{g}^{da} = 2v_n k^{da}$. From the equations above, we have

$$\begin{split} \dot{K} &= (H\delta_a{}^c - k_a{}^c)(\dot{k}_{cd}g^{da} + k_{cd}\dot{g}^{da}) \\ &= (Hg^{cd} - k^{cd})[(v_n)_{|c|d} + v_nk_c{}^ek_{ed}]. \end{split}$$

Consequently, we have

$$\begin{split} D &= \int_{\Gamma} (Hg^{cd} - k^{cd}) (v_n)_{|c|d} dS + \int_{\Gamma} (Hk^{de} k_{de} - k^{ab} k_b^{\ c} k_{ca}) v_n dS \\ &- \int_{\Gamma} KH v_n dS + \int_{\partial \Gamma} K(\boldsymbol{v} \cdot \boldsymbol{\nu}) d\ell \,. \end{split}$$

It is simple to check that the second and third integrals cancel each other, for instance by expressing the second fundamental form in the orthonormal basis which diagonalizes it. We are left with

$$\begin{split} D &= \int_{\Gamma} (Hg^{cd} - k^{cd})(v_n)_{|c|d} dS + \int_{\partial \Gamma} K(\boldsymbol{v} \cdot \boldsymbol{\nu}) d\ell \\ &= \int_{\partial \Gamma} (Hg^{cd} - k^{cd})(v_n)_{|c} \nu_d d\ell - \int_{\Gamma} (g^{cd} H_{|d} - k^{cd}_{|d})(v_n)_{|c} dS \\ &+ \int_{\partial \Gamma} K(\boldsymbol{v} \cdot \boldsymbol{\nu}) d\ell \,, \end{split}$$

where the first term in the last line vanishes according to the Codazzi-Mainardi equations. For closed surfaces the variations of the integral of K vanish as expected. Thus, in the usual vector calculus notation, we are left with

$$D = \int_{\partial \Gamma} \operatorname{grad} v_n \cdot (H\boldsymbol{g} - \boldsymbol{k}) \cdot \boldsymbol{\nu} \, d\ell + \int_{\partial \Gamma} K(\boldsymbol{v} \cdot \boldsymbol{\nu}) d\ell.$$

For later use, we still need to reformulate this expression. Since in general the metric and the second fundamental form are not isotropic, the first contribution does not involve only the derivative of the normal velocity in the direction normal to the boundary of the surface $(v_n)|_{\nu}$ =grad $v_n \cdot \boldsymbol{\nu}$, which is the kinematic variable conjugate to distributed couples at the boundary. Another way of looking at the same problem is that, in a variational principle, the variations of v_n and ∇v_n and the boundary are not independent but the variations of v_n and $(v_n)|_{\nu}$ are, hence yield corresponding balance laws. For this purpose, we split $\nabla v_n|_{\partial\Gamma} = (v_n)|_{\nu} \boldsymbol{\nu} + (v_n)|_{t}$, and using the divergence theorem on the boundary of the surface (which we assume to be a closed curve) rewrite the first integral in the above expression for D as

$$\begin{split} \int_{\partial\Gamma} \left\{ (H - \boldsymbol{\nu} \cdot \boldsymbol{k} \cdot \boldsymbol{\nu}) (\boldsymbol{v}_n)_{|\boldsymbol{\nu}} + [\boldsymbol{t} \cdot (H\boldsymbol{g} - \boldsymbol{k}) \cdot \boldsymbol{\nu}] (\boldsymbol{v}_n)_{|t} \right\} d\ell \\ &= \int_{\partial\Gamma} \left\{ (H - \boldsymbol{\nu} \cdot \boldsymbol{k} \cdot \boldsymbol{\nu}) (\boldsymbol{v}_n)_{|\boldsymbol{\nu}} - [\boldsymbol{t} \cdot (H\boldsymbol{g} - \boldsymbol{k}) \cdot \boldsymbol{\nu}]_{|t} \boldsymbol{v}_n \right\} d\ell \\ &= \int_{\partial\Gamma} (H - \boldsymbol{\nu} \cdot \boldsymbol{k} \cdot \boldsymbol{\nu}) (\boldsymbol{v}_n)_{|\boldsymbol{\nu}} d\ell + \int_{\partial\Gamma} (\boldsymbol{t} \cdot \boldsymbol{k} \cdot \boldsymbol{\nu})_{|t} \boldsymbol{v}_n d\ell \,. \end{split}$$

In the last line, we have used the fact that ν is a unit vector normal to t. Finally, we obtain

$$\frac{d}{dt} \bigg|_{t=0} \int_{\Gamma} K \, dS = \int_{\partial \Gamma} (H - \boldsymbol{\nu} \cdot \boldsymbol{k} \cdot \boldsymbol{\nu}) (v_n)|_{\boldsymbol{\nu}} d\ell + \int_{\partial \Gamma} (\boldsymbol{t} \cdot \boldsymbol{k} \cdot \boldsymbol{\nu})|_{\boldsymbol{\ell}} v_n d\ell + \int_{\partial \Gamma} K(\boldsymbol{v} \cdot \boldsymbol{\nu}) d\ell.$$

APPENDIX D: VARIATIONS OF THE INTERFACIAL ENERGY

We recall the decomposition of the velocity of the particles on the boundary of the surface (a field of vectors in \mathbb{R}^3 based on $\partial \Gamma$):

$$V|_{\gamma} = \underbrace{v_n n}^{v^{\perp}} + v_v v + v_t t$$

where as indicated the first two terms are normal to the curve $\partial \Gamma$.

A standard result for curves is that $d\ell = -kv_N d\ell$, where k is the curvature of the curve and v_N is the velocity of the curve in the direction of the normal to the curve. Let us express the rate of change of the line element viewing the curve $\partial\Gamma$ as a subset of the surface Γ . Let us denote by θ the angle between n and N, the normal to $\partial\Gamma$ as a curve in space, measured from outside Γ . With this definition $\cos \theta = n \cdot N$ and $\sin \theta = \nu \cdot N$. We then have

$$v_N = \boldsymbol{v}^{\perp} \cdot \boldsymbol{N} = (v_n \boldsymbol{n} + v_{\nu} \boldsymbol{\nu}) \cdot \boldsymbol{N} = v_n \cos \theta + v_{\nu} \sin \theta.$$

Recalling the standard definitions of the normal and the geodesic curvatures of curves within surfaces [55], with the sign convention used here,

 $k_n = k \cos \theta = k(\mathbf{n} \cdot \mathbf{N})$ and $k_q = k \sin \theta = k(\mathbf{\nu} \cdot \mathbf{N})$,

we finally obtain $d\ell = -(v_n k_n + v_\nu k_g) d\ell$, and thus

$$\dot{E}_I = \left. \frac{d}{dt} \right|_{t=0} \int_{\partial \Gamma} \sigma \, d\ell = - \int_{\partial \Gamma} \sigma(v_n k_n + v_n k_g) d\ell.$$

- T. Baumgart, S. Hess, and W. Webb, Nature (London) 425, 821 (2003).
- [2] K. Bacia, P. Schwille, and T. Kurzchalia, Proc. Natl. Acad. Sci. U.S.A. 102, 3272 (2005).
- [3] A. Roux, G. Cappello, J. Cartaud, J. Prost, B. Goud, and P. Bassereau, Proc. Natl. Acad. Sci. U.S.A. 99, 5394 (2002).
- [4] M. Karlsson, K. Sott, M. Davidson, A.-S. Cans, P. Linderholm, D. Chiu, and O. Orwar, Proc. Natl. Acad. Sci. U.S.A. 99, 11573 (2002).
- [5] B. M. Discher, Y. Y. Won, D. S. Ege, J. C. M. Lee, F. S. Bates, D. E. Discher, and D. A. Hammer, Science 284, 1143 (1999).
- [6] D. E. Discher and A. Eisenberg, Science 297, 967 (2002).
- [7] R. Dimova, U. Seifert, B. Pouligny, S. Forster, and H. G. Dobereiner, Eur. Phys. J. E 7, 241 (2002).

- [8] K. Danov, R. Dimova, and B. Pouligny, Phys. Fluids 12, 2711 (2000).
- [9] R. Dimova, S. Aranda, N. Bezlyepkina, V. Nikolov, K. A. Riske, and R. Lipowsky, J. Phys.: Condens. Matter 18, S1151 (2006).
- [10] P. Cicuta, S. L. Keller, and S. L. Veatch, J. Phys. Chem. B 111, 3328 (2007).
- [11] M. Ben Amar, J. M. Allain, N. Puff, and M. I. Angelova, Phys. Rev. Lett. 99, 044503 (2007).
- [12] P. G. Saffman and M. Delbruck, Proc. Natl. Acad. Sci. U.S.A. 72, 3111 (1975).
- [13] U. Seifert and S. A. Langer, Europhys. Lett. 23, 71 (1993).
- [14] T. M. Fischer, Phys. Rev. E 50, 4156 (1994).
- [15] E. Evans and A. Yeung, Chem. Phys. Lipids 73, 39 (1994).

- [16] R. M. Hochmuth, J. Y. Shao, J. W. Dai, and M. P. Sheetz, Biophys. J. 70, 358 (1996).
- [17] P. Sens, Phys. Rev. Lett. 93, 108103 (2004).
- [18] S. Conner and S. Schmid, Nature (London) 422, 37 (2003).
- [19] G. Staneva, M. I. Angelova, and K. Koumanov, Chem. Phys. Lipids **129**, 53 (2004).
- [20] Y. F. Zhou and D. Y. Yan, J. Am. Chem. Soc. 127, 10468 (2005).
- [21] H. Noguchi and G. Gompper, Proc. Natl. Acad. Sci. U.S.A. 102, 14159 (2005).
- [22] H. Noguchi and G. Gompper, Phys. Rev. E 72, 011901 (2005).
- [23] H. Noguchi and G. Gompper, Phys. Rev. Lett. **98**, 128103 (2007).
- [24] J. Shillcock and R. Lipowsky, J. Phys.: Condens. Matter 18, S1191 (2006).
- [25] I. R. Cooke, K. Kremer, and M. Deserno, Phys. Rev. E 72, 011506 (2005).
- [26] B. J. Reynwar, G. Illya, V. A. Harmandaris, M. M. Mueller, K. Kremer, and M. Deserno, Nature (London) 447, 461 (2007).
- [27] U. Seifert and R. Lipowsky, *Handbook of Biological Physics* (Elsevier Science, Amsterdam, 1995), Vol. 1, Chap. 8.
- [28] U. Seifert, Adv. Phys. 46, 13 (1997).
- [29] C. Pozrikidis, J. Comput. Phys. 169, 250 (2001).
- [30] G. Danker and C. Misbah, Phys. Rev. Lett. 98, 088104 (2007).
- [31] T. Biben, K. Kassner, and C. Misbah, Phys. Rev. E 72, 041921 (2005).
- [32] D. Barthes-Biesel and H. Sgaier, J. Fluid Mech. 160, 119 (1985).
- [33] J. M. Allain and M. BenAmar, Eur. Phys. J. E 20, 409 (2006).
- [34] R. Lipowsky, J. Phys. II 2, 1825 (1992).
- [35] F. Julicher and R. Lipowsky, Phys. Rev. Lett. 70, 2964 (1993).
- [36] L. Scriven, Chem. Eng. Sci. 12, 98 (1960).
- [37] R. Aris, Vectors, Tensors, and the Basic Equations of Fluid Mechanics (Prentice-Hall, Englewood Cliffs, NJ, 1962).
- [38] D. Hu, P. Zhang, and W. E, Phys. Rev. E 75, 041605 (2007).
- [39] G. Dorries and G. Foltin, Phys. Rev. E 53, 2547 (1996).
- [40] F. Youhei, Physica A 203, 214 (1994).

- [41] T. Secomb and R. Skalak, Q. J. Mech. Appl. Math. 35, 233 (1982).
- [42] D. Ebin and J. Marsden, Ann. Math. 92, 102 (1970).
- [43] M. Mitrea and M. Taylor, Math. Ann. 321, 955 (2001).
- [44] P. Cermelli, E. Fried, and M. Gurtin, J. Fluid Mech. 544, 339 (2005).
- [45] R. Temam, Infinite-Dimensional Dynamical Systems in Mechanics and Physics (Springer-Verlag, Berlin, 1988).
- [46] C. Cao, M. Rammaha, and E. Titi, ZAMP 50, 341 (1999).
- [47] J. Marsden and T. Hughes, *The Mathematical Foundations of Elasticity* (Prentice-Hall, Englewood Cliffs, NJ, 1983).
- [48] J. Wu, Y. Yang, Y. Luo, and C. Pozrikidis, J. Fluid Mech. 541, 371 (2005).
- [49] W. den Otter and S. Shkulipa, Biophys. J. 93, 423 (2007).
- [50] R. Dimova, B. Pouligny, and C. Dietrich, Biophys. J. 79, 340 (2000).
- [51] R. Capovilla, J. Guven, and J. A. Santiago, Phys. Rev. E 66, 021607 (2002).
- [52] R. Capovilla and J. Guven, J. Phys. A 35, 6233 (2002).
- [53] R. Capovilla and J. Guven, J. Phys.: Condens. Matter 16, S2187 (2004).
- [54] D. Steigmann, Arch. Ration. Mech. Anal. 150, 127 (1999).
- [55] M. Do Carmo, *Differential Geometry of Curves and Surfaces* (Prentice-Hall, Englewood Cliffs, NJ, 1976).
- [56] H. Stone and A. Ajdari, J. Fluid Mech. **369**, 151 (1998).
- [57] F. Julicher and R. Lipowsky, Phys. Rev. E 53, 2670 (1996).
- [58] J. Happel and H. Brenner, Low Reynolds Number, Hydrodynamics: With Special Applications to Particulate Media (Martinus Nijhoff, The Hauge, 1983).
- [59] T. Willmore, *Riemannian Geometry* (Oxford University Press, Oxford, 1993).
- [60] J. Marsden, T. Ratiu, and R. Abraham, *Manifolds, Tensor Analysis and Applications* (Springer-Verlag, Berlin, 1998).
- [61] S. Rosenberg, The Laplacian on a Riemannian Manifold: An Introduction to Analysis on Manifolds (Cambridge University Press, Cambridge, U.K., 1997).