

RECEIVED: December 21, 2020 ACCEPTED: February 25, 2021 Published: April 9, 2021

# Measurement of CP observables in $B^\pm \to D^{(*)} K^\pm$ and $B^\pm \to D^{(*)} \pi^\pm$ decays using two-body D final states



# The LHCb collaboration

E-mail: donal.hill@cern.ch

ABSTRACT: Measurements of CP observables in  $B^{\pm} \to D^{(*)}K^{\pm}$  and  $B^{\pm} \to D^{(*)}\pi^{\pm}$  decays are presented, where  $D^{(*)}$  indicates a neutral D or  $D^*$  meson that is an admixture of meson and anti-meson states. Decays of the  $D^{(*)}$  meson to the  $D\pi^0$  and  $D\gamma$  final states are partially reconstructed without inclusion of the neutral pion or photon. Decays of the D meson are reconstructed in the  $K^{\pm}\pi^{\mp}$ ,  $K^+K^-$ , and  $\pi^+\pi^-$  final states. The analysis uses a sample of charged B mesons produced in proton-proton collisions and collected with the LHCb experiment, corresponding to integrated luminosities of 2.0, 1.0, and 5.7 fb<sup>-1</sup> taken at centre-of-mass energies of 7, 8, and 13 TeV, respectively. The measurements of partially reconstructed  $B^{\pm} \to D^{(*)}K^{\pm}$  and  $B^{\pm} \to D^{(*)}\pi^{\pm}$  with  $D \to K^{\mp}\pi^{\pm}$  decays are the first of their kind, and a first observation of the  $B^{\pm} \to (D\pi^0)_{D^*}\pi^{\pm}$  decay is made with a significance of 6.1 standard deviations. All CP observables are measured with world-best precision, and in combination with other LHCb results will provide strong constraints on the CKM angle  $\gamma$ .

Keywords: B physics, CKM angle gamma, CP violation, Hadron-Hadron scattering (experiments)

ARXIV EPRINT: 2012.09903

$\mathbf{C}$	ontents								
1	Introduction	1							
<b>2</b>	LHCb detector and simulation	3							
3	Event selection	6							
4	Invariant-mass fit	7							
	4.1 Fit components	8							
	4.2 PID efficiencies	15							
	4.3 Production and detection asymmetries	15							
	4.4 Yields and selection efficiencies	16							
5	Systematic uncertainties	17							
6	Results	17							
7 Interpretation and conclusion									
$\mathbf{A}$	Correlation matrices	23							
$\mathbf{T}$	he LHCb collaboration	30							

# 1 Introduction

Overconstraining the Unitarity Triangle (UT) derived from the Cabibbo-Kobayashi-Maskawa (CKM) quark-mixing matrix is central to testing the Standard Model description of charge-parity (CP) violation [1]. The least well-known angle of the UT is  $\gamma \equiv \arg(-V_{ud}V_{ub}^*/V_{cd}V_{cb}^*)$ , which has been determined with a precision of about 5° from a combination of measurements [3, 4] and recently with a standalone precision of 5.2° by LHCb using  $B^- \to Dh^-$  ( $h^- \in \{\pi^-, K^-\}$ ) with  $D \to K_S^0 h^+ h^-$  decays [5].\frac{1}{2} The angles  $\alpha$  and  $\beta$  are measured with 4.5° and < 1° precision, respectively [6, 7]. Among the UT angles,  $\gamma$  is unique in that it does not depend on any top-quark coupling, and can thus be measured in B-hadron decays that are dominated by tree-level contributions. In such decays, the interpretation of physical observables (rates and CP asymmetries) in terms of the underlying UT parameters is subject to negligible theoretical uncertainties [8]. Any disagreement between measurements of  $\gamma$  and the value inferred from global CKM fits performed without any  $\gamma$  information would thus invalidate the Standard Model description of CP violation.

<sup>&</sup>lt;sup>1</sup>The inclusion of charge-conjugate processes is implied throughout except in discussions of asymmetries.

The most powerful method for determining  $\gamma$  in decays dominated by tree-level contributions is through the measurement of relative partial widths in  $B^- \to DK^-$  decays, where D represents an admixture of the  $D^0$  and  $\overline{D}^0$  states. The amplitude for the  $B^- \to D^0 K^$ decay, which at the quark level proceeds via a  $b \to c\bar{u}s$  transition, is proportional to the CKM matrix element  $V_{cb}$ . The corresponding amplitude for the  $B^- \to \overline{D}{}^0K^-$  decay, which proceeds via a  $b \to u\bar{c}s$  transition, is proportional to  $V_{ub}$ . By studying hadronic D decays accessible to both  $D^0$  and  $\overline{D}^0$  mesons, phase information can be determined from the interference between these two amplitudes. The degree of the resulting CP violation depends on the size of  $r_B^{DK}$ , the ratio of the magnitudes of the  $B^- \to \overline{D}{}^0K^-$  and  $B^- \to D^0K^$ amplitudes. The relatively large value of  $r_B^{DK} \approx 0.10$  [4] in  $B^- \to DK^-$  decays allows the determination of the relative phase of the two interfering amplitudes. This relative phase has both *CP*-violating  $(\gamma)$  and *CP*-conserving  $(\delta_R^{DK})$  contributions; a measurement of the decay rates for both  $B^+$  and  $B^-$  mesons gives sensitivity to  $\gamma$ . Similar interference effects also occur in  $B^- \to D\pi^-$  decays, albeit with lower sensitivity to the phases due to additional Cabibbo-suppression which decreases the amplitude ratio relative to  $B^- \to DK^$ decays by around a factor of 30.

The  $B^- \to D^*K^-$  decay, in which the vector  $D^*$  meson<sup>2</sup> decays to either the  $D\pi^0$  or  $D\gamma$  final state, also exhibits CP-violating effects when hadronic D decays accessible to both  $D^0$  and  $\overline{D}^0$  mesons are studied. In this decay, the exact strong-phase difference of  $\pi$  between  $D^* \to D\pi^0$  and  $D^* \to D\gamma$  decays can be exploited to measure CP observables for states with opposite CP eigenvalues [9]. The amount of CP violation observed in  $B^- \to D^*K^-$  depends on the size of  $T_B^{D^*K}$ , and measurement of the phase for both  $B^+$  and  $B^-$  allows  $\gamma$  and  $\delta_B^{D^*K}$  to be determined.

The study of  $B^- \to D^{(*)}K^-$  decays for measurements of  $\gamma$  was first suggested for CPeigenstates of the D decay, for example the CP-even  $D \to K^+K^-$  and  $D \to \pi^+\pi^-$  decays, labelled herein as GLW modes [10, 11]. Higher sensitivity to  $\gamma$  can be achieved using non-CP eigenstates such as  $D \to K^+\pi^-$ , where the  $D^0 \to K^+\pi^-$  and  $\overline{D}{}^0 \to K^+\pi^-$  decays are related by the amplitude magnitude ratio  $r_D^{K\pi}$  and the strong-phase difference  $\delta_D^{K\pi}$ . The similar magnitude of  $r_D^{K\pi}$  and  $r_B^{DK}$  leads to significant interference between the two possible suppressed decay paths (favoured B decay followed by suppressed D decay, and suppressed B decay followed by favoured D decay), resulting in large CP asymmetries. These decays are herein referred to as ADS modes [12]. In this work, the GLW  $D \to K^+K^-$  and  $D \to \pi^+\pi^-$  modes are considered, as well as the ADS  $D \to K^+\pi^-$  mode; the favoured  $D \to K^-\pi^+$  decay is used for normalisation purposes and to define shape parameters in the fit to data. The  $B^- \to D^{(*)}K^-$  and  $B^- \to D^{(*)}\pi^-$  GLW modes have previously been studied by the LHCb collaboration [13], as have the  $B^- \to DK^-$  and  $B^- \to D\pi^-$  ADS modes [14]. This paper reports updated and improved results for these modes, and a first measurement of the  $B^- \to D^*K^-$  and  $B^- \to D^*\pi^-$  ADS modes at LHCb. A sample of charged B mesons produced in proton-proton (pp) collisions and collected with the LHCb experiment is used, corresponding to integrated luminosities of 2.0, 1.0, and 5.7 fb<sup>-1</sup> taken at centre-of-mass energies of  $\sqrt{s} = 7$ , 8, and 13 TeV, respectively. The small  $D^* - D$ 

 $<sup>^{2}</sup>D^{*}$  represents an admixture of the  $\overline{D}^{*}(2007)^{0}$  and  $\overline{D}^{*}(2007)^{0}$  states.

mass difference and the conservation of angular momentum in  $D^* \to D\pi^0$  and  $D^* \to D\gamma$  decays results in distinctive signatures for the  $B^- \to D^*h^-$  signal in the  $Dh^-$  invariant mass, enabling yields to be obtained with a partial reconstruction technique. Since the reconstruction efficiency for low momentum neutral pions and photons is relatively low in LHCb [15], the partial reconstruction method provides significantly larger yields compared to full reconstruction. However, the statistical sensitivity per signal decay is reduced since several signal and background components in the same region of  $Dh^-$  invariant mass must be distinguished.

A total of 28 measurements of CP observables are reported, nine of which correspond to the fully reconstructed  $B^- \to Dh^-$  decays while the remaining 19 relate to the partially reconstructed  $B^- \to D^*h^-$  decays. A summary of all measured CP observables is provided in tables 1 and 2. The CP observables for the decay  $B^{\mp} \to X$  with  $D \to f$  are defined in terms of partial rates, which are related to the underlying parameters  $\gamma$ ,  $r_B^X$ ,  $\delta_B^X$ ,  $r_D^f$ , and  $\delta_D^f$ . Including D-mixing effects [16], the partial rates for  $f \in \{K^{\pm}\pi^{\mp}, K^+K^-, \pi^+\pi^-\}$  are

$$\Gamma(B^{\mp} \to [[f]_D h^{\mp}]_X) \propto (r_D^f)^2 + (r_B^X)^2 + 2r_D^f r_B^X \cos(\delta_B^X + \delta_D^f \mp \gamma)$$

$$-\alpha y (1 + (r_B^X)^2) r_D^f \cos \delta_D^f - \alpha y (1 + (r_D^f)^2) r_B^X \cos(\delta_B^X \mp \gamma)$$

$$+\alpha x (1 - (r_B^X)^2) r_D^f \sin \delta_D^f - \alpha x (1 - (r_D^f)^2) r_B^X \sin(\delta_B^X \mp \gamma) ,$$
(1.1)

where x and y are the charm mixing parameters, and  $\alpha$  is an analysis-specific coefficient that quantifies the decay-time acceptance of the candidate D mesons. It is noted that  $r_D^f = 1$  and  $\delta_D^f = 0$  for the GLW modes, so the CP observables are unaffected by charm mixing. The favoured mode partial widths are similarly defined,

$$\Gamma(B^{\mp} \to [[K^{\mp}\pi^{\pm}]_{D}h^{\mp}]_{X}) \propto 1 + (r_{D}^{K\pi})^{2}(r_{B}^{X})^{2} + 2r_{D}^{K\pi}r_{B}^{X}\cos(\delta_{B}^{X} - \delta_{D}^{K\pi} \mp \gamma)$$

$$-\alpha y(1 + (r_{B}^{X})^{2})r_{D}^{K\pi}\cos\delta_{D}^{K\pi} - \alpha y(1 + (r_{D}^{K\pi})^{2})r_{B}^{X}\cos(\delta_{B}^{X} \mp \gamma)$$

$$-\alpha x(1 - (r_{B}^{X})^{2})r_{D}^{K\pi}\sin\delta_{D}^{K\pi} + \alpha x(1 - (r_{D}^{K\pi})^{2})r_{B}^{X}\sin(\delta_{B}^{X} \mp \gamma) .$$

$$(1.2)$$

although the mixing effects are negligible. The GLW modes  $D \to K^+K^-$  and  $D \to \pi^+\pi^-$  are described using common CP observables in the analysis, accounting for small differences due to the charm CP asymmetry difference  $\Delta A_{CP}$  [4]. In addition to the CP observables, the branching fractions  $\mathcal{B}(B^- \to D^{*0}\pi^-)$  and  $\mathcal{B}(D^{*0} \to D^0\pi^0)$  are measured.

#### 2 LHCb detector and simulation

The LHCb detector [15, 17] is a single-arm forward spectrometer covering the pseudorapidity range  $2 < \eta < 5$ , designed for the study of particles containing b or c quarks. The detector includes a high-precision tracking system consisting of a silicon-strip vertex detector surrounding the pp interaction region, a large-area silicon-strip detector located upstream of a dipole magnet with a bending power of about 4 Tm, and three stations of silicon-strip detectors and straw drift tubes placed downstream of the magnet. The tracking system provides a measurement of the momentum, p, of charged particles with a relative uncertainty that varies from 0.5% at low momentum to 1.0% at  $200 \, \text{GeV}/c$ . The

Observable	Definition
$A_K^{CP}$	$\frac{\Gamma(B^- \to [h^+ h^-]_D K^-) - \Gamma(B^+ \to [h^+ h^-]_D K^+)}{\Gamma(B^- \to [h^+ h^-]_D K^-) + \Gamma(B^+ \to [h^+ h^-]_D K^+)}$
$A_{\pi}^{CP}$	$\frac{\Gamma(B^- \to [h^+ h^-]_D \pi^-) - \Gamma(B^+ \to [h^+ h^-]_D \pi^+)}{\Gamma(B^- \to [h^+ h^-]_D \pi^-) + \Gamma(B^+ \to [h^+ h^-]_D \pi^+)}$
$A_K^{K\pi}$	$\frac{\Gamma(B^-\!\to\![K^-\pi^+]_DK^-)\ -\ \Gamma(B^+\!\to\![K^+\pi^-]_DK^+)}{\Gamma(B^-\!\to\![K^-\pi^+]_DK^-)\ +\ \Gamma(B^+\!\to\![K^+\pi^-]_DK^+)}$
$R^{CP}$	$\frac{\Gamma(B^- \to [h^+h^-]_D K^-) \ + \ \Gamma(B^+ \to [h^+h^-]_D K^+)}{\Gamma(B^- \to [h^+h^-]_D \pi^-) \ + \ \Gamma(B^+ \to [h^+h^-]_D \pi^+)} \times \frac{1}{R_{K/\pi}^{K\pi}}$
$R_{K/\pi}^{K\pi}$	$\frac{\Gamma(B^- \to [K^- \pi^+]_D K^-) \ + \ \Gamma(B^+ \to [K^+ \pi^-]_D K^+)}{\Gamma(B^- \to [K^- \pi^+]_D \pi^-) \ + \ \Gamma(B^+ \to [K^+ \pi^-]_D \pi^+)}$
$R_{K^-}^{\pi K}$	$\frac{\Gamma(B^- \to [K^+\pi^-]_D K^-)}{\Gamma(B^- \to [K^-\pi^+]_D K^-)}$
$R_{\pi^-}^{\pi K}$	$\frac{\Gamma(B^- \to [K^+\pi^-]_D\pi^-)}{\Gamma(B^- \to [K^-\pi^+]_D\pi^-)}$
$R_{K^+}^{\pi K}$	$\frac{\Gamma(B^+ \to [K^- \pi^+]_D K^+)}{\Gamma(B^+ \to [K^+ \pi^-]_D K^+)}$
$R_{\pi^+}^{\pi K}$	$\frac{\Gamma(B^+ \to [K^- \pi^+]_D \pi^+)}{\Gamma(B^+ \to [K^+ \pi^-]_D \pi^+)}$

**Table 1.** The nine CP observables measured using  $B^- \to Dh^-$  decays, defined in terms of B meson decay widths. Where indicated,  $h^+h^-$  represents an average of the  $D \to K^+K^-$  and  $D \to \pi^+\pi^-$  modes. The R observables represent partial width ratios and double ratios. The A observables represent CP asymmetries.

minimum distance of a track to a primary pp collision vertex (PV), the impact parameter (IP), is measured with a resolution of  $(15 + 29/p_T) \mu m$ , where  $p_T$  is the component of the momentum transverse to the beam, in GeV/c. Different types of charged hadrons are distinguished using information from two ring-imaging Cherenkov (RICH) detectors. Photons, electrons, and hadrons are identified by a calorimeter system consisting of scintillatingpad and preshower detectors, an electromagnetic calorimeter, and a hadronic calorimeter. Muons are identified by a system composed of alternating layers of iron and multiwire proportional chambers. The online event selection is performed by a trigger, which consists of a hardware stage, based on information from the calorimeter and muon systems, followed by a software stage, where a full event reconstruction is applied. The events considered in the analysis are triggered at the hardware level either when one of the final-state tracks of the signal decay deposits enough energy in the calorimeter system, or when one of the other particles in the event, not reconstructed as part of the signal candidate, fulfils any trigger requirement. At the software stage, it is required that at least one particle should have high  $p_{\rm T}$  and high  $\chi_{\rm IP}^2$ , where  $\chi_{\rm IP}^2$  is defined as the difference in the PV fit  $\chi^2$  with and without the inclusion of that particle. A multivariate algorithm [18] is used to identify displaced vertices consistent with being a two-, three-, or four-track b-hadron decay. The PVs are fitted with and without the B candidate tracks, and the PV that gives the smallest  $\chi_{\rm IP}^2$  is associated with the B candidate.

Simulation is required to model the invariant mass distributions of the signal and background contributions and determine their selection efficiencies. In the simulation,

Observable	Definition
$A_K^{CP,\gamma}$	$\frac{\Gamma(B^{-} \to ([h^{+}h^{-}]_{D}\gamma)_{D^{*}}K^{-}) - \Gamma(B^{+} \to ([h^{+}h^{-}]_{D}\gamma)_{D^{*}}K^{+})}{\Gamma(B^{-} \to ([h^{+}h^{-}]_{D}\gamma)_{D^{*}}K^{-}) + \Gamma(B^{+} \to ([h^{+}h^{-}]_{D}\gamma)_{D^{*}}K^{+})}$
$A_K^{CP,\pi^0}$	$\frac{\Gamma(B^- \to ([h^+h^-]_D\pi^0)_{D^*}K^-) \ - \ \Gamma(B^+ \to ([h^+h^-]_D\pi^0)_{D^*}K^+)}{\Gamma(B^- \to ([h^+h^-]_D\pi^0)_{D^*}K^-) \ + \ \Gamma(B^+ \to ([h^+h^-]_D\pi^0)_{D^*}K^+)}$
$A_K^{K\pi,\gamma}$	$\frac{\Gamma(B^- \to ([K^-\pi^+]_D\gamma)_{D^*}K^-) - \Gamma(B^+ \to ([K^+\pi^-]_D\gamma)_{D^*}K^+)}{\Gamma(B^- \to ([K^-\pi^+]_D\gamma)_{D^*}K^-) + \Gamma(B^+ \to ([K^+\pi^-]_D\gamma)_{D^*}K^+)}$
$A_K^{K\pi,\pi^0}$	$\frac{\Gamma(B^- \to ([K^-\pi^+]_D\pi^0)_{D^*}K^-) - \Gamma(B^+ \to ([K^+\pi^-]_D\pi^0)_{D^*}K^+)}{\Gamma(B^- \to ([K^-\pi^+]_D\pi^0)_{D^*}K^-) + \Gamma(B^+ \to ([K^+\pi^-]_D\pi^0)_{D^*}K^+)}$
$R^{CP,\gamma}$	$\frac{\Gamma(B^- \to ([h^+h^-]_D\gamma)_{D^*}K^-) \ + \ \Gamma(B^+ \to ([h^+h^-]_D\gamma)_{D^*}K^+)}{\Gamma(B^- \to ([h^+h^-]_D\gamma)_{D^*}\pi^-) \ + \ \Gamma(B^+ \to ([h^+h^-]_D\gamma)_{D^*}\pi^+)} \ \times \frac{1}{R_{K/\pi}^{K\pi,\gamma/\pi^0}}$
$R^{CP,\pi^0}$	$\frac{\Gamma(B^- \to ([h^+h^-]_D\pi^0)_{D^*}K^-) \ + \ \Gamma(B^+ \to ([h^+h^-]_D\pi^0)_{D^*}K^+)}{\Gamma(B^- \to ([h^+h^-]_D\pi^0)_{D^*}\pi^-) \ + \ \Gamma(B^+ \to ([h^+h^-]_D\pi^0)_{D^*}\pi^+)} \times \frac{1}{R_{K/\pi}^{K\pi,\gamma/\pi^0}}$
$R_{K/\pi}^{K\pi,\gamma/\pi^0}$	$\frac{\Gamma(B^- \to ([K^-\pi^+]_D \gamma/\pi^0)_{D^*} K^-) \ + \ \Gamma(B^+ \to ([K^+\pi^-]_D \gamma/\pi^0)_{D^*} K^+)}{\Gamma(B^- \to ([K^-\pi^+]_D \gamma/\pi^0)_{D^*} \pi^-) \ + \ \Gamma(B^+ \to ([K^+\pi^-]_D \gamma/\pi^0)_{D^*} \pi^+)}$
$R_{K^-}^{\pi K,\gamma}$	$\frac{\Gamma(B^- \to ([K^+\pi^-]_D\gamma)_{D^*}K^-)}{\Gamma(B^- \to ([K^-\pi^+]_D\gamma)_{D^*}K^-)}$
$R_{K^-}^{\pi K,\pi^0}$	$\frac{\Gamma(B^- \to ([K^+\pi^-]_D \pi^0)_{D^*} K^-)}{\Gamma(B^- \to ([K^-\pi^+]_D \pi^0)_{D^*} K^-)}$
$R_{K^+}^{\pi K,\gamma}$	$\frac{\Gamma(B^+ \to ([K^-\pi^+]_D \gamma)_{D^*} K^+)}{\Gamma(B^+ \to ([K^+\pi^-]_D \gamma)_{D^*} K^+)}$
$R_{K^+}^{\pi K,\pi^0}$	$\frac{\Gamma(B^+ \to ([K^-\pi^+]_D \pi^0)_{D^*} K^+)}{\Gamma(B^+ \to ([K^+\pi^-]_D \pi^0)_{D^*} K^+)}$
$A_{\pi}^{CP,\gamma}$	$\frac{\Gamma(B^- \to ([h^+h^-]_D\gamma)_{D^*}\pi^-) - \Gamma(B^+ \to ([h^+h^-]_D\gamma)_{D^*}\pi^+)}{\Gamma(B^- \to ([h^+h^-]_D\gamma)_{D^*}\pi^-) + \Gamma(B^+ \to ([h^+h^-]_D\gamma)_{D^*}\pi^+)}$
$A_{\pi}^{CP,\pi^0}$	$\frac{\Gamma(B^- \to ([h^+h^-]_D\pi^0)_{D^*}\pi^-) \ - \ \Gamma(B^+ \to ([h^+h^-]_D\pi^0)_{D^*}\pi^+)}{\Gamma(B^- \to ([h^+h^-]_D\pi^0)_{D^*}\pi^-) \ + \ \Gamma(B^+ \to ([h^+h^-]_D\pi^0)_{D^*}\pi^+)}$
$A_{\pi}^{K\pi,\gamma}$	$\frac{\Gamma(B^- \to ([K^-\pi^+]_D\gamma)_{D^*\pi^-}) - \Gamma(B^+ \to ([K^+\pi^-]_D\gamma)_{D^*\pi^+})}{\Gamma(B^- \to ([K^-\pi^+]_D\gamma)_{D^*\pi^-}) + \Gamma(B^+ \to ([K^+\pi^-]_D\gamma)_{D^*\pi^+})}$
$A_{\pi}^{K\pi,\pi^0}$	$\frac{\Gamma(B^- \to ([K^-\pi^+]_D\pi^0)_{D^*\pi^-}) - \Gamma(B^+ \to ([K^+\pi^-]_D\pi^0)_{D^*\pi^+})}{\Gamma(B^- \to ([K^-\pi^+]_D\pi^0)_{D^*\pi^-}) + \Gamma(B^+ \to ([K^+\pi^-]_D\pi^0)_{D^*\pi^+})}$
$R_{\pi^-}^{\pi K,\gamma}$	$\frac{\Gamma(B^- \to ([K^+\pi^-]_D\gamma)_{D^*}\pi^-)}{\Gamma(B^- \to ([K^-\pi^+]_D\gamma)_{D^*}\pi^-)}$
$\mid R_{\pi^-}^{\pi K,\pi^0}$	$\frac{\Gamma(B^- \to ([K^+\pi^-]_D \pi^0)_{D^*\pi^-})}{\Gamma(B^- \to ([K^-\pi^+]_D \pi^0)_{D^*\pi^-})}$
$R_{\pi^+}^{\pi K,\gamma}$	$\frac{\Gamma(B^+ \to ([K^- \pi^+]_D \gamma)_{D^*} \pi^+)}{\Gamma(B^+ \to ([K^+ \pi^-]_D \gamma)_{D^*} \pi^+)}$
$R_{\pi^+}^{\pi K,\pi^0}$	$\frac{\Gamma(B^+ \to ([K^-\pi^+]_D \pi^0)_{D^*} \pi^+)}{\Gamma(B^+ \to ([K^+\pi^-]_D \pi^0)_{D^*} \pi^+)}$

**Table 2.** The 19 CP observables measured using  $B^- \to D^*h^-$  decays, defined in terms of B meson decay widths. Where indicated,  $h^+h^-$  represents an average of the  $D \to K^+K^-$  and  $D \to \pi^+\pi^-$  modes. The R observables represent partial width ratios and double ratios. The A observables represent CP asymmetries. The  $R_{K/\pi}^{K\pi,\gamma/\pi^0}$  observable is an average over the  $D^* \to D\pi^0$  and  $D^* \to D\gamma$  modes.

pp collisions are generated using Pythia [19] with a specific LHCb configuration [21]. Decays of unstable particles are described by Evtgen [22], in which final-state radiation is generated using Photos [23]. The interaction of the generated particles with the detector, and its response, are implemented using the Geant4 toolkit [24] as described in ref. [26]. Some subdominant sources of background are generated with a fast simulation [27] that mimics the geometric acceptance and tracking efficiency of the LHCb detector as well as the dynamics of the decay via Evtgen.

## 3 Event selection

After reconstruction of a D-meson candidate from two oppositely charged particles, the same event selection is applied to all  $B^- \to D^{(*)}h^-$  channels in both data and simulation. Since the neutral pion or photon from the vector  $D^*$  decay is not reconstructed, partially reconstructed  $B^- \to D^*h^-$  candidates and fully reconstructed  $B^- \to Dh^-$  candidates contain the same reconstructed particles, and thus appear in the same sample. These decays are distinguished using their reconstructed invariant mass  $m(Dh^-)$ , as described in section 4.

The reconstructed D-meson candidate mass is required to be within  $\pm 25 \,\mathrm{MeV}/c^2$  of the known  $D^0$  mass [28]; this range corresponds to approximately three times the mass resolution. The kaon or pion originating directly from the  $B^-$  decay, subsequently referred to as the companion particle, is required to have  $p_T$  in the range 0.5– $10 \,\mathrm{GeV}/c$  and p in the range 5– $100 \,\mathrm{GeV}/c$ . These requirements ensure that the track is within the kinematic coverage of the RICH detectors, which provide particle identification (PID) information used to create independent samples of  $B^- \to D^{(*)}\pi^-$  and  $B^- \to D^{(*)}K^-$  decays. Details of the calibration procedure used to determine PID requirement efficiencies are given in section 4. A kinematic fit is performed to each decay chain, with vertex constraints applied to both the  $B^-$  and D decay products, and the D candidate constrained to its known mass [29]. The  $B^-$  meson candidates with invariant masses in the interval 4900– $5900 \,\mathrm{MeV}/c^2$  are retained. This range includes the partially reconstructed  $B^- \to (D\gamma)_{D^*}h^-$  and  $B^- \to (D\pi^0)_{D^*}h^-$  decays, which fall at  $m(Dh^-)$  values below the known  $B^-$  meson mass.

A boosted decision tree (BDT) classifier, implemented using the gradient boost algorithm [30] in the SCIKIT-LEARN library [31], is employed to achieve further background suppression. The BDT classifier is trained using simulated  $B^- \to [K^-\pi^+]_D K^-$  decays and a background sample of  $K^-\pi^+K^-$  combinations in data with invariant mass in the range 5900–7200 MeV/ $c^2$ . The BDT classifier is also used on all other D decay modes, and provides equivalent performance across samples. The input to the BDT classifier is a set of features that characterise the signal decay. These features can be divided into two categories: (1) properties of any particle and (2) properties of composite particles (the D and  $B^-$  candidates). Specifically

- 1.  $p, p_{\rm T}, \text{ and } \chi_{\rm IP}^2;$
- 2. decay time, flight distance, decay vertex quality, radial distance between the decay vertex and the PV, and the angle between the particle's momentum vector and the line connecting the production and decay vertices.

In addition, a feature that estimates the imbalance of  $p_T$  around the  $B^-$  candidate momentum vector is also used. It is defined as

$$I_{p_{\rm T}} = \frac{p_{\rm T}(B^-) - \Sigma p_{\rm T}}{p_{\rm T}(B^-) + \Sigma p_{\rm T}},$$

where the sum is taken over charged tracks inconsistent with originating from the PV which lie within a cone around the  $B^-$  candidate, excluding tracks used to make the signal candidate. The cone is defined by a circle with a radius of 1.5 in the plane of pseudorapidity and azimuthal angle defined in radians. Including the  $I_{p_{\rm T}}$  feature in the BDT classifier training gives preference to  $B^-$  candidates that are isolated from the rest of the event.

Since no PID information is used in the BDT classifier, the efficiencies for  $B^- \to D^{(*)}K^-$  and  $B^- \to D^{(*)}\pi^-$  decays are similar, with insignificant variations arising from small differences in the decay kinematics. The requirement applied to the BDT classifier response is optimised by minimising the expected relative uncertainty on  $R_K^{\pi K}$  (see table 1 for definition), as measured using the invariant mass fit described in section 4. The purity of the sample is further improved by requiring that all kaons and pions in the D decay are positively identified by the RICH [32, 33]; this selection has an efficiency of about 90% per final-state particle.

Peaking background contributions from charmless decays that result in the same final state as the signal are suppressed by requiring that the flight distance of the D candidate from the  $B^-$  decay vertex is larger than two times its uncertainty. Peaking background from  $B^- \to [h_1^- h^+]_D h_2^-$  signal decays, where  $h_1^-$  and  $h_2^-$  are exchanged, are vetoed by requiring that the  $h_2^- h^+$  invariant mass is more than  $25\,\text{MeV}/c^2$  away from the known  $D^0$  mass. A veto is also applied on candidates consistent with containing a fully reconstructed  $D^* \to D\gamma/\pi^0$  candidate, in order to statistically decouple this measurement from a possible analysis of fully reconstructed  $B^- \to D^*h^-$  decays; the veto is found to be 98.5% efficient on data.

Background from favoured decays misidentified as ADS decays is reduced by application of the D mass window and D decay product PID requirements detailed above. To further reduce this background, an additional veto on the D mass, calculated with both decay products misidentified, is applied to the favoured and ADS samples, where candidates are required to fall further than  $15\,\mathrm{MeV}/c^2$  away from the known  $D^0$  mass.

## 4 Invariant-mass fit

The values of the 28 CP observables and two branching fractions are determined using a binned extended maximum likelihood fit to the  $m(Dh^-)$  distribution in data. Distinguishing between  $B^+$  and  $B^-$  candidates, companion particle hypotheses, and the four D decay product final states, yields 16 independent samples which are fitted simultaneously. The invariant-mass spectra and results of the fit are shown in figures 2–5, where the 16 subsamples are displayed separately. Although the fit is performed to data in the  $4900-5900 \,\mathrm{MeV}/c^2$  range, the  $4900-5600 \,\mathrm{MeV}/c^2$  region is displayed to focus on the signal components. A legend listing each fit component is provided in figure 1. The  $\chi^2$  per degree of freedom of the fit is 7652/7875, indicating that the data are well-described.

— Total		Charmless	
<b>→</b> Data	$B \to D^*h^{\pm}\pi$	Crossfeed	
$B^{\pm} \rightarrow D\pi^{\pm}$	$ B_s^0 \to D^* K^{\pm} \pi^{\mp} $	$\Lambda_b^0  o \overset{\scriptscriptstyle (-)}{\Lambda}{}_c h^\pm$	
$B^{\pm} \rightarrow DK^{\pm}$	$ B_s^0 \to DK^{\pm}\pi^{\mp} $	$\Lambda_b^0  o D_p^{\scriptscriptstyle (-)} \pi^{\mp}$	
$ B^{\pm} \rightarrow (D^* \rightarrow D\pi^0)h^{\pm} $	$B^{\pm} \rightarrow D\pi^{\pm}\pi^{+}\pi^{-}$		
$B^0 \rightarrow (D^{*-} \rightarrow D\pi^{\mp})h^{\pm}$	$B \to Dh^{\pm}\pi$	Misidentification	1
B , (B , B , ) lt	$D \rightarrow DH R$	Combinatorial	

Figure 1. Legend indicating the invariant-mass fit components shown in figures 2–5.

## 4.1 Fit components

The total probability density function (PDF) is built from six signal functions, one for each of the  $B^- \to D\pi^-$ ,  $B^- \to DK^-$ ,  $B^- \to (D\pi^0)_{D^*}\pi^-$ ,  $B^- \to (D\pi^0)_{D^*}K^-$ ,  $B^- \to (D\gamma)_{D^*}\pi^-$ , and  $B^- \to (D\gamma)_{D^*}K^-$  decays. In addition, there are PDFs that describe the misidentified signal and background components, combinatorial background, background from B decays to charmless final states, background from favoured decays misidentified as ADS decays, and background from other partially reconstructed decays. All PDFs are identical for  $B^+$  and  $B^-$  decays. In cases where shape parameters are derived from simulation and fixed in the fit to data, the parameter uncertainties are considered as a source of systematic uncertainty.

 $B^- \to D\pi^-$  decays. The  $B^- \to D\pi^-$  signal component is modelled using a sum of a double-sided Hypatia PDF [34] and a Johnson SU PDF [35]. Both PDFs have a common mean which is shared across all samples. The width of the Johnson SU component varies freely in the favoured and GLW modes, while the ADS mode shares this parameter with the favoured mode. The Hypatia width is related to the Johnson SU width with a single freely varying parameter, which is shared across all D decay modes. The relative fraction of the Hypatia PDF, and the kurtosis  $(\gamma)$  and skewness  $(\delta)$  parameters of the Johnson SU PDF, are shared across all D modes and vary freely in the data fit. All other shape parameters are fixed to the values found in fits to simulated samples of  $B^- \to D\pi^-$  signal decays.

The contribution from  $B^- \to D\pi^-$  decays misidentified as  $B^- \to DK^-$  is shifted to higher invariant masses in the  $DK^-$  samples. These misidentified candidates are modelled with the sum of two Crystal Ball PDFs [36] with a common mean. All shape parameters are fixed to the values found in simulation.

 $B^- \to DK^-$  decays. In the  $DK^-$  samples, the  $B^- \to DK^-$  signal is described using the sum of a Hypatia PDF and Johnson SU PDF. The Hypatia and Johnson SU widths are related to the corresponding  $B^- \to D\pi^-$  signal values with a single freely varying ratio, while the Hypatia fraction and Johnson SU  $\gamma$  and  $\delta$  parameters are shared with the  $B^- \to D\pi^-$  signal PDF. All other shape parameters are fixed to the values found in fits to simulated samples of  $B^- \to DK^-$  signal decays.

Misidentified  $B^- \to DK^-$  decays are displaced to lower masses in the  $D\pi^-$  samples. These candidates are modelled with the sum of two Crystal Ball PDFs with a common mean. The mean, widths, and tail parameters are fixed to the values found in simulation.

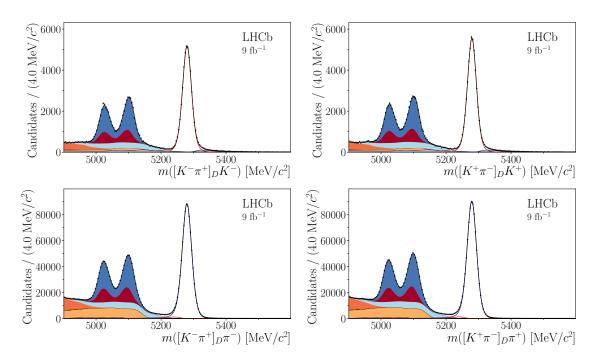


Figure 2. Invariant-mass distribution of selected  $B^{\pm} \to [K^{\pm}\pi^{\mp}]_D h^{\pm}$  candidates. The result of the fit is shown by the solid navy line, and each component is listed in a legend provided in figure 1.

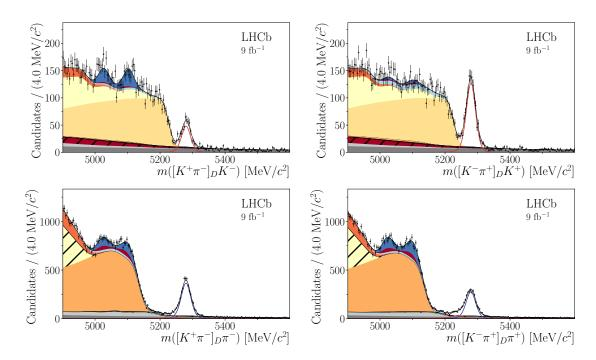


Figure 3. Invariant-mass distribution of  $B^{\pm} \to [K^{\mp}\pi^{\pm}]_D h^{\pm}$  candidates with the fit result overlaid. A legend is provided in figure 1.

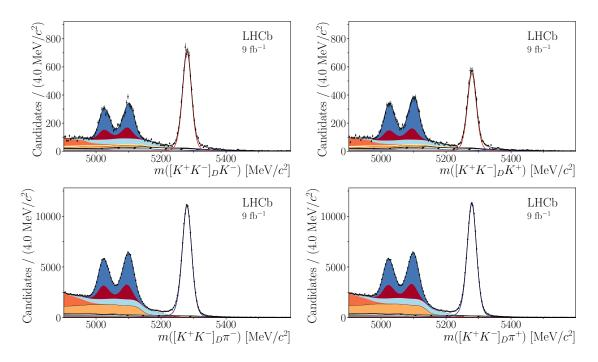
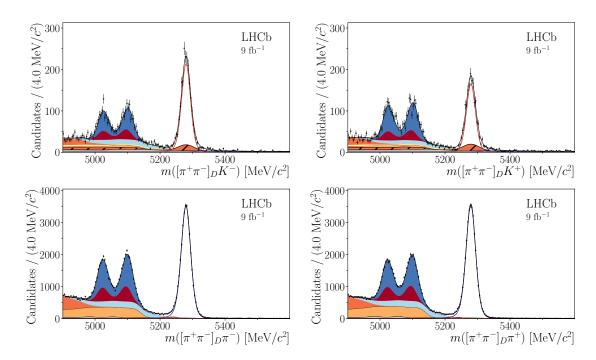


Figure 4. Invariant-mass distribution of  $B^{\pm} \to [K^+K^-]_D h^{\pm}$  candidates with the fit result overlaid. A legend is provided in figure 1.



**Figure 5**. Invariant-mass distribution of  $B^{\pm} \to [\pi^+\pi^-]_D h^{\pm}$  candidates with the fit result overlaid. A legend is provided in figure 1.

 $B^- \to (D\pi^0)_{D^*}\pi^-$  decays. In partially reconstructed decays involving a vector meson, the  $Dh^-$  invariant-mass distribution depends upon the spin and mass of the missing particle. For  $B^- \to (D\pi^0)_{D^*}\pi^-$  decays, the missing neutral pion has spin-parity  $0^-$ . The distribution is described by a parabola exhibiting a minimum, whose range is defined by the kinematic endpoints of the decay. It is convolved with a Gaussian resolution function, yielding

$$f(m) = \int_{a}^{b} \left(\mu - \frac{a+b}{2}\right)^{2} \left(\frac{1-\xi}{b-a}\mu + \frac{b\xi - a}{b-a}\right) e^{-\frac{(\mu-m)^{2}}{2\sigma^{2}}} d\mu.$$
 (4.1)

The resulting distribution has a characteristic double-peaked shape, visible in figures 2–5 as dark blue filled regions appearing to the left of the fully reconstructed  $B^- \to Dh^-$  peaks. The lower and upper endpoints of the parabola are a and b, respectively, while the relative height of the lower and upper peaks is determined by the  $\xi$  parameter. When  $\xi=1$ , both peaks are of equal height, and a deviation of  $\xi$  from unity accounts for mass-dependent reconstruction and selection efficiency effects. The values of a, b, and  $\xi$  are taken from simulation, while the Gaussian resolution  $\sigma$  is allowed to vary freely in the favoured and GLW samples; the ADS widths are shared with the favoured mode.

Partially reconstructed  $B^- \to (D\pi^0)_{D^*}\pi^-$  decays, where the companion pion is misidentified as a kaon, are parameterised with a semi-empirical PDF, formed from the sum of Gaussian and error functions. The parameters of this PDF are fixed to the values found in fits to simulated events.

 $B^- \to (D\pi^0)_{D^*}K^-$  decays. Equation (4.1) is also used to describe partially reconstructed  $B^- \to (D\pi^0)_{D^*}K^-$  decays, where the width  $\sigma$  in each of the  $DK^-$  samples is related to the  $D\pi^-$  width by a freely varying ratio which is shared with the  $B^- \to DK^-$  signal PDFs. The kinematic endpoints a and b are determined from a fit to simulated events, and the  $\xi$  parameter is shared with the  $B^- \to (D\pi^0)_{D^*}\pi^-$  PDF.

Partially reconstructed  $B^- \to (D\pi^0)_{D^*}K^-$  decays, where the companion kaon is misidentified as a pion, are parameterised with a semi-empirical PDF, formed from the sum of Gaussian and error functions. The parameters of this PDF are fixed to the values found in fits to simulated events.

 $B^- \to (D\gamma)_{D^*}\pi^-$  decays. Partially reconstructed  $B^- \to (D\gamma)_{D^*}\pi^-$  decays involve a missing particle of zero mass and spin-parity 1<sup>-</sup>. The  $D\pi^-$  invariant-mass distribution is described by a parabola exhibiting a maximum, convolved with a Gaussian resolution function. The functional form of this component is

$$f(m) = \int_{a}^{b} -(\mu - a)(\mu - b) \left( \frac{1 - \xi}{b - a} \mu + \frac{b\xi - a}{b - a} \right) e^{-\frac{(\mu - m)^{2}}{2\sigma^{2}}} d\mu.$$
 (4.2)

This distribution exhibits a broad single peak, as opposed to the double-peaked  $B^- \to (D\pi^0)_{D^*}\pi^-$  distribution described by eq. (4.1). In figures 2–5, this component is visible as the light blue filled region to the left of the fully reconstructed  $B^- \to Dh^-$  peaks. The values of  $a, b, \xi$ , and  $\sigma$  are fixed using fits to simulated events. The difference between the invariant-mass distributions of  $B^- \to (D\gamma)_{D^*}\pi^-$  and  $B^- \to (D\pi^0)_{D^*}\pi^-$  decays enables

their statistical separation in the fit, and hence the determination of CP observables for each mode

Partially reconstructed  $B^- \to (D\gamma)_{D^*}\pi^-$  decays where the companion pion is misidentified as a kaon are treated in an equivalent manner to misidentified  $B^- \to (D\pi^0)_{D^*}\pi^-$  decays, as described above.

 $B^- \to (D\gamma)_{D^*}K^-$  decays. Equation (4.2) is also used to describe partially reconstructed  $B^- \to (D\gamma)_{D^*}K^-$  decays, where the width  $\sigma$  in each of the  $DK^-$  samples is related to the  $D\pi^-$  width by a common ratio shared with the  $B^- \to DK^-$  signal PDFs. The kinematic endpoints a and b are derived from a fit to simulated events, and the  $\xi$  parameter is shared with the  $B^- \to (D\gamma)_{D^*}\pi^-$  PDF. Partially reconstructed  $B^- \to (D\gamma)_{D^*}K^-$  decays where the companion kaon is misidentified as a pion are treated in an equivalent manner to misidentified  $B^- \to (D\pi^0)_{D^*}K^-$  decays.

**Combinatorial background.** An exponential PDF is used to describe the combinatorial background. Independent and freely varying exponential parameters and yields are used to model this component in each subsample.

**Charmless background.** Charmless  $B^- \to h_1^- h_2^- h^+$  decays, where  $h_1^-$ ,  $h_2^-$ , and  $h^+$  each represent a charged kaon or pion, peak at the  $B^-$  mass and cannot be distinguished effectively from the fully reconstructed  $B^- \to Dh^-$  signals. A Crystal Ball PDF is used to model this component, with shape parameters fixed to the values found in a fit to simulated  $B^- \to K^- \pi^+ \pi^-$  decays.

The charmless contribution is determined from fits to the  $B^-$  mass spectrum in the D-mass sidebands, without the kinematic fit of the decay chain. The charmless background yields are determined independently for  $B^+$  and  $B^-$  candidates and are then fixed in the analysis. Their uncertainties contribute to the systematic uncertainties of the final results. The largest charmless contribution is in the  $B^- \to [\pi^+\pi^-]_D K^-$  sample, which has a yield corresponding to 10% of the measured signal yield.

Partially reconstructed charmless decays of the type  $B \to h_1^- h_2^- h^+ X$ , where X is a charged pion, neutral pion, or photon that has not been reconstructed, contribute at low invariant masses. Their contributions are determined relative to the fully reconstructed charmless components using a freely varying ratio which is shared across all D decay modes. A parabola exhibiting a minimum convolved with a Gaussian resolution function is used to model this component, with shape parameter values taken from simulation.

Partially reconstructed background. Several additional partially reconstructed b-hadron decays contribute at low invariant-mass values. The dominant contributions are from  $B^- \to Dh^-\pi^0$  and  $\overline{B}{}^0 \to (D\pi^+)_{D^*+}\pi^-$  decays, where a neutral pion or positively charged pion is not reconstructed.<sup>3</sup> The invariant-mass distribution of these sources depends upon the spin and mass of the missing particle, as with the  $B^- \to D^*h^-$  signals. In both cases, the missing particle has spin-parity  $0^-$ , such that the  $Dh^-$  distribution is

 $<sup>\</sup>overline{\phantom{a}}^{3}$ When considering partially reconstructed background sources, the production fractions  $f_{u}$  and  $f_{d}$  are taken to be equal [28].

described using eq. (4.1), with shape parameter values taken from simulation. The Dalitz structure of  $B^- \to Dh^-\pi^0$  decays is modelled using LAURA++ [37] and the amplitude model from ref. [38].

The yields of the  $\overline{B}{}^0 \to (D\pi^+)_{D^{*+}}\pi^-$  and  $\overline{B}{}^0 \to (D\pi^+)_{D^{*+}}K^-$  contributions, where the  $\pi^+$  meson is not reconstructed, are fixed relative to the corresponding  $B^- \to D\pi^-$  yields using branching fractions [28] and efficiencies obtained from simulation. The CP asymmetries of these modes are fixed to zero in all subsamples, as no CP violation is expected in a time-integrated measurement.

The yields of the  $B^- \to D\pi^-\pi^0$  decay vary freely in the favoured and GLW subsamples allowing for potential CP violation, and the total rate in the ADS mode is fixed to  $(4.0\pm1.3)\times10^{-3}$  relative to the favoured mode yield. This estimate is based on the expectation that  $r_B^{D\pi\pi^0}$  is similar in size to  $r_B^{D\pi}$ , and thus much smaller than the D decay amplitude ratio  $r_B^{K\pi}$  [28]. No CP violation is permitted in the data fit, but the fixed values of  $r_{B^-}^{D\pi\pi^0}$  and  $r_{B^-}^{D\pi\pi^0}$  are independently varied to determine the systematic uncertainty to account for potential CP violation. In the ADS mode, a separate contribution from colour-suppressed  $B^0 \to [K^+\pi^-]_D\pi^+\pi^-$  decays is also included, where the  $\pi^+$  meson is not reconstructed. The yield of this component varies freely in the fit, and shape parameters are taken from a fit to simulated samples generated using LAURA++ and the amplitude model from ref. [38].

In the favoured  $DK^-$  sample, the yield of the  $B^- \to DK^-\pi^0$  component varies freely in both the  $B^-$  and  $B^+$  subsamples, allowing for the presence of a  $B^0 \to DK^-\pi^+$  contribution. In the GLW and ADS modes, average values and uncertainties from ref. [4] are used to estimate the expected rates and CP asymmetries, accounting for the presence of  $B^0 \to DK^-\pi^+$ . These quantities are fixed in the invariant-mass fit, and are considered as sources of systematic uncertainty. The distribution is modelled using a fit to simulated events generated using LAURA++ and the amplitude model from ref. [39].

Contributions from partially reconstructed  $B^- \to (D\pi^0/\gamma)_{D^*}h^-\pi^0$  and  $\overline{B}{}^0 \to (D\pi^+)_{D^{*+}}h^-\pi^0$  decays occur at the lowest values of invariant mass, where two particles are not reconstructed. These decays are described by the sum of several parabolas convolved with resolution functions according to eqs. (4.1) and (4.2), with shape parameters fixed to the values found in fits to simulated samples. The yields and CP asymmetries of these contributions vary freely in each subsample.

In the  $B^- \to [K^+K^-]_D h^-$  samples,  $\Lambda_b^0 \to [p^+K^-\pi^+]_{A_c^+} h^-$  decays contribute to the background when the pion is missed and the proton is misidentified as the second kaon. The PDF describing this component is fixed from simulation, but the yields in the  $B^- \to [K^+K^-]_D\pi^-$  and  $B^- \to [K^+K^-]_DK^-$  subsamples vary freely. A contribution from  $\Lambda_b^0 \to [p^+\pi^-\pi^+]_{A_c^+} h^-$  in the ADS  $D\pi^-$  mode is also modelled using the same wide PDF, with a yield fixed relative to the  $\Lambda_b^0 \to [p^+K^-\pi^+]_{A_c^+}\pi^-$  yield measured in the  $B^- \to [K^+K^-]_D\pi^-$  sample using  $\Lambda_c^+$  branching fractions [28].

In the ADS  $DK^-$  sample, a contribution from  $\Lambda_b^0 \to [K^-\pi^+]_D p\pi^-$  decays is modelled, where the proton is misidentified as a kaon and the pion is not reconstructed. A fixed shape is used to describe this contribution, with shape parameters determined using a fit to a sample of  $\Lambda_b^0 \to [K^-\pi^+]_D p\pi^-$  decays in data taken from ref. [40]. The rate of this mode

is fixed in the invariant-mass fit relative to the favoured  $B^- \to D\pi^-$  yield using branching fractions [28], efficiencies derived from simulation, and the  $\Lambda_b^0$  production fraction relative to  $B^+$  as measured at LHCb [41]. The CP asymmetry is assumed to be zero for this favoured decay in the invariant-mass fit.

In the ADS  $DK^-$  sample, and to a lesser extent in the GLW  $DK^-$  samples,  $B_s^0 \to DK^-\pi^+$  decays in which the companion pion is not reconstructed contribute to the background. The PDF describing this component is fixed from fits to simulated samples generated according to the amplitude model from ref. [42]. The yield of this component varies freely in the ADS mode, and the GLW mode yields are fixed relative to that using D branching fractions [28]. Contributions from  $B_s^0 \to (D\gamma/\pi^0)_{D^*}K^-\pi^+$  are also modelled using simulated samples generated with a longitudinal polarisation fraction  $f_L = 0.9 \pm 0.1$ ; as this quantity has not yet been measured for  $B_s^0 \to (D\gamma/\pi^0)_{D^*}K^-\pi^+$  decays, the value used is based on the  $B^- \to D^*K^{*-}$  measurement [43] with an additional systematic uncertainty assigned to account for potential differences. The yield of this component is fixed relative to the freely varying  $B_s^0 \to DK^-\pi^+$  yield assuming the same branching fraction with 25% uncertainty, and adjusting for the relative efficiency as determined using simulation. The CP asymmetries of the  $B_s^0 \to D^{(*)}K^-\pi^+$  contributions are assumed to be zero, as no CP violation is expected for these modes in a time-integrated measurement.

In the ADS  $D\pi^-$  sample, a contribution from favoured  $B^+ \to [K^+\pi^-]_D\pi^+\pi^+\pi^-$  decays is modelled, where the two  $\pi^+$  produced in the  $B^+$  decay are not reconstructed. The rate of this contribution varies freely, with a fixed shape determined from a fit to simulated  $B^+ \to [K^+\pi^-]_D(\pi^+\pi^+\pi^-)_{a_1(1270)^+}$  decays. Only the  $a_1(1270)^+$  contribution is simulated as this is the dominant  $3\pi$  resonance observed in this mode [44]. The CP asymmetry is assumed to be zero for this favoured decay in the invariant-mass fit.

For all partially reconstructed background contributions considered in the fit, components accounting for particle misidentification are also taken into account. They are parameterised with semi-empirical PDFs formed from the sum of Gaussian and error functions. The parameters of each of these PDFs are fixed to the values found in fits to simulated events.

Background from favoured decays in the ADS samples. The favoured and ADS signal modes have identical final states aside from the relative charge of the companion hadron and the kaon produced in the D decay. It is possible to misidentify both D decay products, such that a favoured decay is reconstructed as an ADS signal candidate. Given the much larger rate of favoured decays relative to the ADS signals, this crossfeed background must be reduced to a manageable level with specific requirements. Using simulated favoured  $B^- \to D\pi^-$  decays, a combination of the D invariant-mass window, D decay product PID requirements, and the veto on the D mass calculated with both decay products misidentified, is found to accept doubly misidentified decays at the  $10^{-4}$  level relative to correctly identified decays. This relative efficiency is used in the fit to fix the quantity of favoured background in the ADS subsamples relative to the corresponding favoured yields. The same relative efficiency is employed for the  $D\pi^-$  and  $DK^-$  samples, as well as for the  $B^- \to Dh^-$  and  $B^- \to D^*h^-$  signals. The crossfeed components are modelled using fixed

shapes derived from favoured simulated samples reconstructed as ADS decays. Due to the double misidentification, these components are found to be wider than their corresponding correctly identified signals.

#### 4.2 PID efficiencies

In the  $DK^-$  subsamples, the rates of contributions from misidentified  $B^- \to D^{(*)}\pi^-$  decays are determined by the fit to data via a single freely varying parameter. The  $B^- \to$  $D^{(*)}K^-$  contributions in the  $D\pi^-$  subsample are not well separated from background, so the expected yield is determined using a PID calibration procedure with approximately 40 million  $D^{*+} \to [K^-\pi^+]_D\pi^+$  decays. This decay is identified using kinematic variables only, and thus provides a pure sample of  $K^{\mp}$  and  $\pi^{\pm}$  particles unbiased in the PID variables. The PID efficiency is parameterised as a function of particle momentum and pseudorapidity, as well as the charged-particle multiplicity in the event. The effective PID efficiency of the signal is determined by weighting the calibration sample such that the distributions of these variables match those of selected  $B^- \to [K^-\pi^+]_D\pi^-$  signal decays. It is found that around 70% of  $B^- \to DK^-$  decays pass the companion kaon PID requirement and are placed in the  $DK^-$  sample, with negligible statistical uncertainty due to the size of the calibration sample; the remaining 30% fall into the  $D\pi^-$  sample. With the same PID requirement, 99.6% of the  $B^- \to D\pi^-$  decays are correctly identified, as measured by the fit to data. These efficiencies are also taken to represent  $B^- \to (D\pi^0)_{D^*}h^-$  and  $B^- \to (D\gamma)_{D^*}h^-$  signal decays in the fit, with a correction of 0.98 applied to the kaon efficiency to account for small differences in companion kinematics. The related systematic uncertainty on the kaon efficiency is determined by the size of the signal samples used, and thus increases for the lower yield modes.

## 4.3 Production and detection asymmetries

In order to measure CP asymmetries, the detection asymmetries for  $K^{\pm}$  and  $\pi^{\pm}$  mesons must be taken into account. A detection asymmetry of  $(-0.96 \pm 0.13)\%$  is assigned for each kaon in the final state, primarily due to the fact that the nuclear interaction length of  $K^-$  mesons is shorter than that of  $K^+$  mesons. It is taken from ref. [45], where the charge asymmetries in  $D^- \to K^+\pi^-\pi^-$  and  $D^- \to K^0_S\pi^-$  calibration samples are compared after weighting to match the kinematics of the signal kaons in favoured  $B^- \to D\pi^-$  decays. An additional correction of  $(-0.17 \pm 0.08)\%$  is applied to the kaon detection asymmetry, to account for the asymmetry introduced by the hadronic hardware trigger. The detection asymmetry for pions is smaller, and is taken to be  $(-0.17 \pm 0.10)\%$  [45].

The CP asymmetry in the favoured  $B^- \to [K^-\pi^+]_D\pi^-$  decay is fixed to  $(+0.09\pm0.05)\%$ , calculated using the average value and uncertainty on  $\gamma$  from ref. [4] and the assumption that  $r_B^{D\pi}$  is below 0.02 with uniform probability; no assumption is made about the strong phase  $\delta_B^{D\pi}$ . This enables the effective production asymmetry, defined as  $A_{B^\pm}^{\text{eff}} = \frac{\sigma'(B^-) - \sigma'(B^+)}{\sigma'(B^-) + \sigma'(B^+)}$ , where  $\sigma'$  is the B-meson production cross-section, to be measured and simultaneously subtracted from the charge asymmetry measurements in other modes.

To correct for left-right asymmetry effects in the LHCb detector, similarly sized data samples are collected in two opposite magnet polarity configurations. The analysis is

Decay	D mode	Yield		
$B^{\pm} \to D\pi^{\pm}$	$K^-\pi^+$	1771385	±	2153
	$K^+K^-$	219584	$\pm$	569
	$\pi^+\pi^-$	70594	$\pm$	273
	$K^+\pi^-$	6518	$\pm$	99
$B^{\pm} \to DK^{\pm}$	$K^-\pi^+$	136734	$\pm$	457
	$K^+K^-$	16107	$\pm$	147
	$\pi^+\pi^-$	5178	$\pm$	49
	$K^+\pi^-$	2372	$\pm$	65
$B^{\pm} \to (D\pi^0)_{D^*}\pi^{\pm}$	$K^-\pi^+$	1106081	$\pm$	10828
	$K^+K^-$	137111	$\pm$	1378
	$\pi^+\pi^-$	44080	$\pm$	461
	$K^+\pi^-$	5292	$\pm$	543
$B^{\pm} \to (D\pi^0)_{D^*} K^{\pm}$	$K^-\pi^+$	90031	$\pm$	1197
	$K^+K^-$	11 660	$\pm$	277
	$\pi^+\pi^-$	3748	$\pm$	90
	$K^+\pi^-$	1124	$\pm$	231
$B^{\pm} \to (D\gamma)_{D^*} \pi^{\pm}$	$K^-\pi^+$	536615	$\pm$	6065
	$K^+K^-$	66519	$\pm$	769
	$\pi^+\pi^-$	21385	$\pm$	254
	$K^+\pi^-$	2273	$\pm$	403
$B^{\pm} \to (D\gamma)_{D^*} K^{\pm}$	$K^-\pi^+$	44255	$\pm$	899
	$K^+K^-$	5310	$\pm$	361
	$\pi^+\pi^-$	1707	$\pm$	116
	$K^+\pi^-$	674	$\pm$	931

Table 3. Yields for the 24 signal modes.

performed on the total dataset summed over both polarities, where no residual left-right asymmetry effects remain to be corrected.

#### 4.4 Yields and selection efficiencies

The total yield for each mode is a sum of the number of correctly identified and misidentified candidates; their values are given in table 3. To obtain the observable  $R_{K/\pi}^{K\pi}$  ( $R_{K/\pi}^{K\pi,\pi^0/\gamma}$ ) in the fit, which is defined in table 1 (table 2), the ratio of yields is corrected for the relative efficiency with which  $B^- \to DK^-$  and  $B^- \to D\pi^-$  ( $B^- \to D^*K^-$  and  $B^- \to D^*\pi^-$ ) decays are reconstructed and selected. The relative efficiencies are found to be close to unity, where the  $B^- \to D^{(*)}\pi^-$  efficiencies are around 2% larger than  $B^- \to D^{(*)}K^-$ . The

uncertainties assigned on these efficiency corrections take into account the size of the simulated samples and the imperfect modelling of the relative pion and kaon absorption in the detector material. To determine the branching fraction  $\mathcal{B}(D^{*0} \to D^0 \pi^0)$ , the yields of the  $B^- \to (D\pi^0)_{D^*}\pi^-$  and  $B^- \to (D\gamma)_{D^*}\pi^-$  modes are corrected for the relative efficiencies of the neutral pion and photon modes as determined from simulation. As both of these modes are partially reconstructed with identical selection requirements, the relative efficiency is found to be close to unity and is varied within its uncertainty to determine the associated systematic uncertainty. In the measurement of  $\mathcal{B}(D^* \to D\pi^0)$ , the assumption is made that  $\mathcal{B}(D^* \to D\pi^0) + \mathcal{B}(D^* \to D\gamma) = 1$  [28]. The branching fraction  $\mathcal{B}(B^- \to D^{*0}\pi^-)$  is determined from the total  $B^- \to D^*\pi^-$  and  $B^- \to D\pi^-$  yields, the relative efficiencies determined from simulation, and the  $B^- \to D\pi^-$  branching fraction [28]. Both the efficiencies and external input branching fraction are varied to determine the associated systematic uncertainty.

## 5 Systematic uncertainties

The 30 observables of interest (28 *CP* observables and two branching fractions) are subject to a set of systematic uncertainties resulting from the use of fixed parameters in the fit. The systematic uncertainties associated with using these fixed parameters are assessed by repeating the fit 1000 times, varying the value of each external parameter within its uncertainty according to a Gaussian distribution. The resulting standard deviation of each observable under this variation is taken as the systematic uncertainty. The systematic uncertainties, grouped into six categories, are shown for each observable in table 4. Correlations between the categories are negligible, but correlations within categories are accounted for. The total systematic uncertainties are determined by the sum in quadrature of each category.

#### 6 Results

The CP observable and branching fraction results are

```
\begin{array}{llll} A_K^{CP} = & 0.136 & \pm 0.009 & \pm 0.001, \\ A_\pi^{CP} = & -0.008 & \pm 0.002 & \pm 0.002, \\ A_K^{K\pi} = & -0.011 & \pm 0.003 & \pm 0.002, \\ R^{CP} = & 0.950 & \pm 0.009 & \pm 0.010, \\ R_{K/\pi}^{K\pi} = & 0.0796 & \pm 0.0003 & \pm 0.0013, \\ R_{K'}^{\pi K} = & 0.0095 & \pm 0.0005 & \pm 0.0003, \\ R_{\pi'}^{\pi K} = & 0.00415 & \pm 0.00008 & \pm 0.00004, \\ R_{K'}^{\pi K} = & 0.0252 & \pm 0.0008 & \pm 0.0004, \\ R_{\pi'}^{\pi K} = & 0.00320 & \pm 0.00007 & \pm 0.00004, \\ A_K^{CP,\gamma} = & 0.123 & \pm 0.054 & \pm 0.031, \end{array}
```

$$A_{K}^{CP,\pi^{0}} = -0.115 \quad \pm 0.019 \quad \pm 0.009,$$

$$A_{K}^{K\pi,\gamma} = -0.004 \quad \pm 0.014 \quad \pm 0.003,$$

$$A_{K}^{K\pi,\pi^{0}} = 0.020 \quad \pm 0.007 \quad \pm 0.003,$$

$$R^{CP,\gamma} = 0.952 \quad \pm 0.062 \quad \pm 0.065,$$

$$R^{CP,\pi^{0}} = 1.051 \quad \pm 0.022 \quad \pm 0.028,$$

$$R_{K/\pi}^{K\pi,\gamma/\pi^{0}} = 0.0851 \quad \pm 0.0012 \quad \pm 0.0048,$$

$$R_{K'\pi}^{\pi K,\gamma} = 0.0117 \quad \pm 0.0215 \quad \pm 0.0313,$$

$$R_{K'}^{\pi K,\gamma} = 0.0202 \quad \pm 0.0035 \quad \pm 0.0023,$$

$$R_{K'}^{\pi K,\gamma^{0}} = 0.0292 \quad \pm 0.0214 \quad \pm 0.0312,$$

$$R_{K'}^{\pi K,\pi^{0}} = 0.0033 \quad \pm 0.0035 \quad \pm 0.0022,$$

$$A_{\pi}^{CP,\gamma} = 0.000 \quad \pm 0.014 \quad \pm 0.006,$$

$$A_{\pi}^{CP,\pi^{0}} = 0.013 \quad \pm 0.007 \quad \pm 0.003,$$

$$A_{\pi}^{K\pi,\gamma} = -0.004 \quad \pm 0.004 \quad \pm 0.001,$$

$$A_{\pi}^{K\pi,\gamma} = 0.001 \quad \pm 0.002 \quad \pm 0.001,$$

$$R_{\pi'}^{K,\gamma} = 0.00472 \quad \pm 0.00092 \quad \pm 0.00118,$$

$$R_{\pi'}^{K,\gamma} = 0.00405 \quad \pm 0.00056 \quad \pm 0.00059,$$

$$R_{\pi'}^{K,\gamma} = 0.00403 \quad \pm 0.00091 \quad \pm 0.00114,$$

$$R_{\pi'}^{\pi K,\pi^{0}} = 0.00403 \quad \pm 0.00091 \quad \pm 0.00114,$$

$$R_{\pi'}^{\pi K,\gamma^{0}} = 0.00536 \quad \pm 0.00056 \quad \pm 0.00058,$$

$$\mathcal{B}(D^* \to D\pi^{0}) = 0.655 \quad \pm 0.003 \quad \pm 0.012,$$

$$\mathcal{B}(B^{\pm} \to D^{*0}\pi^{\pm}) = 0.00535 \quad \pm 0.00004 \quad \pm 0.00016 \quad \pm 0.00015,$$

where the first uncertainties quoted are statistical and the second systematic; the third uncertainty on  $\mathcal{B}(B^\pm \to D^{*0}\pi^\pm)$  accounts for the use of the external branching fraction  $\mathcal{B}(B^\pm \to D^0\pi^\pm) = (4.68 \pm 0.13) \times 10^{-3}$  [28]. The statistical and systematic correlation matrices are given in appendix A. The  $R_{h^-}^{\pi K}$  and  $R_{h^+}^{\pi K}$  ADS CP observables can be expressed in terms of a charge-averaged rate  $R_h^{\pi K}$  and an asymmetry  $A_h^{\pi K}$ 

$$\begin{split} R_h^{\pi K} &= (R_{h^-}^{\pi K} + R_{h^+}^{\pi K})/2\,, \\ A_h^{\pi K} &= (R_{h^-}^{\pi K} - R_{h^+}^{\pi K})/(R_{h^-}^{\pi K} + R_{h^+}^{\pi K})\,. \end{split}$$

The values of these derived observables are

$$R_K^{\pi K} = 0.0173 \pm 0.0006,$$
  
 $R_K^{\pi K, \gamma} = 0.0163 \pm 0.0373,$   
 $R_K^{\pi K, \pi^0} = 0.0118 \pm 0.0034,$   
 $R_\pi^{\pi K} = 0.00368 \pm 0.00007,$ 

$$R_{\pi}^{\pi K,\gamma} = 0.00420 \pm 0.00138,$$

$$R_{\pi}^{\pi K,\pi^{0}} = 0.00471 \pm 0.00077,$$

$$A_{K}^{\pi K} = -0.451 \pm 0.026,$$

$$A_{K}^{\pi K,\gamma} = -0.558 \pm 1.349,$$

$$A_{K}^{\pi K,\pi^{0}} = 0.717 \pm 0.286,$$

$$A_{\pi}^{\pi K} = 0.129 \pm 0.014,$$

$$A_{\pi}^{\pi K,\gamma} = 0.079 \pm 0.128,$$

$$A_{\pi}^{\pi K,\pi^{0}} = -0.140 \pm 0.059,$$

where the statistical and systematic uncertainties are combined according to the correlations between the  $R_{h^-}^{\pi K}$  and  $R_{h^+}^{\pi K}$  observables.

World-best measurements of CP observables in  $B^- \to D^{(*)}h^-$  decays are obtained with the D meson reconstructed in the  $K^+\pi^-$ ,  $K^+K^-$ , and  $\pi^+\pi^-$  final states; these supersede earlier work on the GLW modes presented in ref. [13]. Updated world-best measurements of CP observables in ADS  $B^- \to Dh^-$  decays are also made, which supersede the results in ref. [14]. Measurements of CP observables in ADS  $B^- \to D^*h^-$  decays are made for the first time at LHCb. The ADS  $B^- \to (D\pi^0)_{D^*}K^-$  signal is measured with a significance of 3.5 standard deviations ( $\sigma$ , where both the statistical and systematic uncertainties are considered), with CP violation measured to be non-zero at the  $2.5\sigma$  level. The  $B^- \to (D\gamma)_{D^*}K^-$  signal is measured to be consistent with zero, which is due to the large uncertainties incurred as a result of correlations with several partially reconstructed background contributions. The value of  $A_K^{\pi K,\pi^0}$  is consistent with the BaBar result [46], while  $R_K^{\pi K,\pi^0}$  is found to be smaller but consistent within measurement uncertainties. The values of  $A_K^{\pi K,\gamma}$  and  $R_K^{\pi K,\gamma}$  are consistent with the results from ref. [46]. A first observation of the ADS  $B^- \to (D\pi^0)_{D^*}\pi^-$  decay is made with a significance of 6.1 $\sigma$ , with CP violation measured to be non-zero at the 2.4 $\sigma$  level. The ADS  $B^- \to (D\gamma)_{D^*}\pi^-$  signal is measured with a significance of  $3.0\sigma$ , where the degree of CP violation measured is consistent with zero.

In general, good agreement is found with previous results from LHCb and the B-factories. However, the value of  $R^{CP}$  has decreased from  $R^{CP}=0.989\pm0.013\pm0.010$  in ref. [13] due to the veto applied to remove background from  $B^-\to [h_1^-h^+]_Dh_2^-$  decays where  $h_1^-$  and  $h_2^-$  are swapped. In refs. [13] and [14] this veto was not applied, resulting in peaking background contamination from favoured  $B^-\to [K^-\pi^+]_D\pi^-$  decays in the  $B^-\to [\pi^+\pi^-]_DK^-$  sample which artificially increased the value of  $R^{CP}$ . The value of  $R^{\pi K}_K$  has also reduced due to this veto and the modelling of additional background sources, such as  $\Lambda_b^0\to Dp\pi^-$ , which were not previously considered.

The values of  $R_{K/\pi}^{K\pi,\gamma/\pi^0}$ ,  $\mathcal{B}(D^{*0} \to D^0\pi^0)$ , and  $\mathcal{B}(B^{\pm} \to D^{*0}\pi^{\pm})$  are found to agree well with the current world average values, ignoring previous LHCb inputs to the averages. These measurements demonstrate that the method of partial reconstruction accurately measures the  $B^- \to (D\pi^0)_{D^*}h^-$  and  $B^- \to (D\gamma)_{D^*}h^-$  signals, despite the presence of several partially reconstructed background sources which decrease the purity and introduce anti-correlations in the fit.

Observable	PID	PDF	Rates	Asym	Eff	Veto	Total
$A_K^{CP}$	6	10	11	5	1	10	16
$A_{\pi}^{CP}$	4	14	15	70	3	10	74
$A_K^{K\pi}$	12	7	11	49	1	10	52
$R^{CP}$	24	88	58	0	16	10	109
$R_{K/\pi}^{K\pi}$	47	243	104	1	402	10	483
$R_{K^-}^{\pi K}$	2	48	30	3	2	10	57
$R_{\pi^-}^{\pi K}$	2	41	15	13	4	10	46
$R_{K^+}^{\pi K}$	3	47	23	2	6	10	53
$R_{\pi^+}^{\pi K}$	2	44	15	15	6	10	50
$A_K^{CP,\gamma}$	9	34	40	18	9	10	57
$A_K^{CP,\pi^0}$	9	28	31	16	10	10	47
$A_K^{K\pi,\gamma}$	4	8	14	15	2	10	22
$A_K^{K\pi,\pi^0}$	9	12	19	34	5	10	42
$R^{CP,\gamma}$	2	87	55	2	22	10	105
$R^{CP,\pi^0}$	30	87	76	0	33	10	124
$R_{K/\pi}^{K\pi,\gamma/\pi^0}$	58	292	187	25	185	10	398
$R_{K^-}^{\pi K, \gamma}$	13	117	82	14	21	10	146
$R_{K^-}^{\pi K,\pi^0}$	4	39	48	4	22	10	66
$R_{K^+}^{\pi K,\gamma}$	11	117	83	7	21	10	146
$R_{K^+}^{\pi K,\pi^0}$	3	41	47	3	16	10	64
$A_{\pi}^{CP,\gamma}$	2	18	39	11	3	10	45
$A_{\pi}^{CP,\pi^0}$	2	16	16	31	3	10	39
$A_{\pi}^{K\pi,\gamma} \ A_{\pi}^{K\pi,\pi^0}$	4	22	19	18	4	10	34
$A_{\pi}^{K\pi,\pi^0}$	2	2	13	32	1	10	34
$R_{\pi^-}^{\pi K,\gamma}$	13	114	57	11	6	10	128
$R_{\pi^-}^{\pi K,\pi^0}$	1	86	60	16	15	10	107
$R_{\pi^+}^{\pi K,\gamma}$	14	115	45	12	8	10	125
$R_{\pi^+}^{\pi K,\pi^0}$	2	85	57	16	9	10	104
$\mathcal{B}(D^*  o D\pi^0)$	27	281	76	8	177	10	342
$\mathcal{B}(B^{\pm} \to D^{*0}\pi^{\pm})$	17	257	148	2	329	10	444

**Table 4.** Systematic uncertainties for all observables, where values are quoted as a percentage of the statistical uncertainty for a given observable. The total uncertainty is given by the sum in quadrature of each contribution. PID refers to fixed PID efficiencies, PDF to fixed PDF parameters, Rates to fixed background contributions, Asym to the use of fixed detection asymmetries and background CP asymmetries, Eff to the use of fixed efficiencies from simulation, and Veto to the procedure used to veto fully reconstructed  $B^- \to D^*h^-$  candidates.

## 7 Interpretation and conclusion

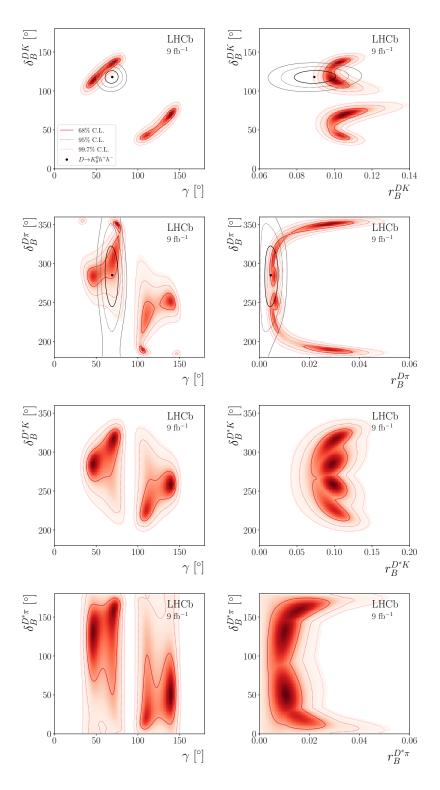
Using the  $B^- \to D^{(*)}h^-$  CP observable results as input, profile likelihood contours in the fundamental parameters  $(\gamma, r_B^{DK}, \delta_B^{DK}, r_B^{D\pi}, \delta_B^{D\pi}, r_B^{D\pi}, r_B^{D\pi},$ 

The profile likelihood contours for all fundamental parameters at 68%, 95%, and 99.7% confidence level are shown in figure 6. The contours found are dominated by the  $B^- \to DK^-$  measurements, although information from  $B^- \to D\pi^-$ ,  $B^- \to D^*K^-$ , and  $B^- \to D^*\pi^-$  is also used in all cases. Compared to the ADS/GLW likelihood contours constructed using previous LHCb  $B^- \to DK^-$  results [3], the favoured values of  $r_B^{DK}$  are lower. This is due to the lower value of  $R^{CP}$  measured in this analysis. As a result of this change in  $R^{CP}$ , the four distinct solutions visible in the  $(\gamma, \delta_B^{DK})$  plane have merged into two distinct bands, which reduces the standalone sensitivity to  $\gamma$  of the ADS/GLW  $B^- \to DK^-$  modes. The corresponding contours for  $B^- \to Dh^-$  from ref. [5] are overlaid in figure 6, and show good agreement with the results of this analysis both for  $B^- \to DK^-$  and  $B^- \to D\pi^-$ .

The preferred value of  $r_B^{D^*K}$  is around 0.1, which is consistent with the BaBar combination for  $B^- \to D^*K^-$  [48]. The favoured values of  $\delta_B^{D^*K}$  are also consistent with those found in ref. [48], with values around 300° for  $\gamma < 90^\circ$ . Values of  $r_B^{D^*\pi} \sim 0.01$  are favoured, with  $\delta_B^{D^*\pi}$  around 150° for  $\gamma < 90^\circ$ .

When constructing these confidence regions, the charm parameters  $x, y, r_D^{K\pi}$ , and  $\delta_D^{K\pi}$  are provided with their correlations as external constraints from ref. [4]. Alternatively, it is possible to make a measurement of  $\delta_D^{K\pi}$  and y by allowing them to vary freely in a combination of results. Following such a strategy using the fully-reconstructed  $B^- \to Dh^-$  results in this analysis as well as recent studies of  $B^- \to [K_S^0 h^+ h^-]_D h^-$  decays [5],  $\gamma = (61.8 \pm 4.0)^\circ$ ,  $\delta_B^{DK} = (123.8 \pm 4.8)^\circ$ , and  $r_B^{DK} = 0.0964 \pm 0.0028$  are found. This combination also finds  $y = (0.76 \pm 0.24)\%$  and  $\delta_D^{K\pi} = (192.3 \pm 6.0)^\circ$  with a correlation of +0.42, where a 0.6° systematic uncertainty on  $\delta_D^{K\pi}$  is included from the necessary constraints on x and  $r_D^{K\pi}$ . This compares favourably to the current world average,  $\delta_D^{K\pi} = 196.1^{+7.9}_{-10.1}$  [4]. The fact that  $B \to DX$  measurements provide significant input to the understanding of charm parameters motivates a comprehensive combination of all  $B \to DX$  results together with relevant charm results.

In summary, measurements of CP observables in  $B^{\pm} \to D^{(*)}K^{\pm}$  and  $B^{\pm} \to D^{(*)}\pi^{\pm}$  decays are made, where decays of the D meson are reconstructed in the  $K^{\pm}\pi^{\mp}$ ,  $K^{+}K^{-}$ , and  $\pi^{+}\pi^{-}$  final states. Decays of the  $D^{*}$  meson to the  $D\pi^{0}$  and  $D\gamma$  final states are partially reconstructed without inclusion of the neutral pion or photon. The measurements



**Figure 6.** Confidence regions for the (top row)  $B^- \to DK^-$ , (second row)  $B^- \to D\pi^-$ , (third row)  $B^- \to D^*K^-$ , and (fourth row)  $B^- \to D^*\pi^-$  fundamental parameters. The  $B^- \to Dh^-$  with  $D \to K_S^0 h^+ h^-$  contours from ref. [5] are also overlaid.

of partially reconstructed  $B^{\pm} \to D^*K^{\pm}$  and  $B^{\pm} \to D^*\pi^{\pm}$  with  $D \to K^{\mp}\pi^{\pm}$  decays are the first of their kind, and a first observation of the  $B^{\pm} \to (D\pi^0)_{D^*}\pi^{\pm}$  decay is made with a significance of 6.1 standard deviations. All CP observables are measured with world-best precision, and in combination with other LHCb results will provide strong constraints on the CKM angle  $\gamma$ .

## A Correlation matrices

	$A_K^{CP}$	$A_{\pi}^{CP}$	$A_K^{K\pi}$	$R^{CP}$	$R_{K/\pi}^{K\pi}$	$R_{K^-}^{\pi K}$	$R_{\pi^-}^{\pi K}$	$R_{K^+}^{\pi K}$	$R_{\pi^+}^{\pi K}$
$A_K^{CP}$	1.00	0.00	0.02	-0.02	0.00	0.00	0.00	0.00	0.00
$A_{\pi}^{CP}$		1.00	0.08	0.00	0.00	0.01	0.01	0.00	-0.01
$A_K^{K\pi}$			1.00	0.00	0.00	0.00	0.01	0.00	-0.01
$R^{CP}$				1.00	-0.33	0.03	0.00	0.04	0.00
$R_{K/\pi}^{K\pi}$					1.00	-0.05	0.01	-0.10	0.00
$R_{K^-}^{\pi K}$						1.00	-0.03	0.05	0.02
$R_{\pi^-}^{\pi K}$							1.00	0.02	0.08
$R_{K^+}^{\pi K}$								1.00	-0.04
$R_{\pi^+}^{\pi K}$									1.00

**Table 5.** Statistical correlation matrix for  $B^{\pm} \to Dh^{\pm}$  observables.

	$A_K^{CP}$	$A_{\pi}^{CP}$	$A_K^{K\pi}$	$R^{CP}$	$R_{K/\pi}^{K\pi}$	$R_{K^-}^{\pi K}$	$R_{\pi^-}^{\pi K}$	$R_{K^+}^{\pi K}$	$R_{\pi^+}^{\pi K}$
$A_K^{CP}$	1.00	0.13	0.07	-0.22	-0.06	-0.03	0.00	0.02	-0.07
$A_{\pi}^{CP}$		1.00	-0.74	0.18	-0.05	0.04	0.31	-0.07	-0.21
$A_K^{K\pi}$			1.00	-0.02	0.00	0.05	-0.24	0.11	0.22
$R^{CP}$				1.00	-0.20	0.09	0.11	0.17	0.14
$R_{K/\pi}^{K\pi}$					1.00	0.08	-0.04	-0.06	-0.10
$R_{K^-}^{\pi K}$						1.00	0.16	0.93	0.13
$R_{\pi^-}^{\pi K}$							1.00	0.21	0.84
$R_{K^+}^{\pi K}$								1.00	0.26
$R_{\pi^+}^{\pi K}$									1.00

**Table 6.** Systematic correlation matrix for  $B^{\pm} \to Dh^{\pm}$  observables.

	$A_K^{CP,\gamma}$	$A_K^{CP,\pi^0}$	$A_K^{CP,\gamma}$ $A_K^{CP,\pi^0}$ $A_K^{K\pi,\gamma}$ $A_K^{K\pi,\pi^0}$ $R^{CP,\gamma}$	$A_K^{K\pi,\pi^0}$	$R^{CP,\gamma}$	$R^{CP,\pi^0}$	$R_{K/\pi}^{K\pi,\gamma/\pi^0}$	$R_{K^-}^{\pi K,\gamma}$	$R_{K^-}^{\pi K,\pi^0}$	$R^{\pi K,\gamma}_{K^+}$	$R_{K^+}^{\pi K,\pi^0}$	$A_{\pi}^{CP,\gamma}$	$A_{\pi}^{CP,\pi^0}$	$A^{K\pi,\gamma}_{\pi}$	$A^{K\pi,\pi^0}_{\pi}$	$R^{\pi K,\gamma}_{\pi^-}$	$R^{\pi K,\pi^0}_{\pi^-}$	$R^{\pi K,\gamma}_{\pi^+}$	$R^{\pi K,\pi^0}_{\pi^+}$
$A_K^{CP,\gamma}$	1.00	-0.61	0.00	0.00	-0.15	0.07	0.03	-0.03	0.01	-0.03	0.01	-0.01	-0.02	0.01	0.01	-0.01	0.00	-0.02	0.00
$A_K^{CP,\pi^0}$		1.00	0.00	0.01	-0.05	0.08	0.05	0.00	0.00	0.00	0.00	0.03	0.05	0.03	0.03	0.00	0.00	0.00	0.00
$A_K^{K\pi,\gamma}$			1.00	-0.59	0.00	0.00	0.00	0.00	0.00	0.00	0.00	0.00	0.01	0.00	0.01	0.00	0.00	0.00	0.00
$A_K^{K\pi,\pi^0}$				1.00	0.00	0.00	-0.02	0.00	0.00	0.00	0.00	0.01	0.03	0.02	0.08	0.00	0.01	0.00	-0.01
$R^{CP,\gamma}$					1.00	-0.44	-0.02	0.23	-0.08	0.23	-0.08	0.00	0.00	0.00	0.00	0.10	0.00	0.10	0.00
$R^{CP,\pi^0}$						1.00	-0.07	-0.04	0.03	-0.04	0.02	0.00	0.00	0.00	0.00	-0.02	0.00	-0.02	0.00
$R_{K/\pi}^{K\pi,\gamma/\pi^0}$							1.00	0.03	-0.03	0.04	0.01	0.00	0.00	0.01	0.00	0.03	0.00	0.03	0.01
$R_{K^-}^{\pi K,\gamma}$								1.00	-0.59	0.79	-0.27	0.00	0.00	0.01	0.01	0.30	-0.03	0.33	-0.02
$R_{K^-}^{\pi K,\pi^0}$									1.00	-0.27	0.10	0.00	0.00	0.00	0.00	-0.07	0.05	-0.10	0.05
$R_{K^+}^{\pi K,\gamma}$										1.00	09.0—	0.00	0.00	-0.01	-0.01	0.32	-0.01	0.30	-0.03
$R_{K^+}^{\pi K,\pi^0}$											1.00	0.00	0.00	0.00	0.00	-0.09	0.04	-0.07	0.05
$A_{\pi}^{CP,\gamma}$												1.00	0.05	0.02	0.03	0.00	0.00	0.00	0.00
$A_{\pi}^{CP,\pi^0}$													1.00	0.05	80.0	0.00	0.00	0.00	-0.01
$A_{\pi}^{K\pi,\gamma}$														1.00	-0.28	0.01	0.01	-0.01	-0.01
$A_\pi^{K\pi,\pi^0}$															1.00	0.01	0.03	-0.01	-0.02
$R^{\pi K,\gamma}_{\pi^-}$																1.00	-0.11	0.33	0.19
$R_{\pi^-}^{\pi K,\pi^0}$																	1.00	0.19	0.58
$R^{\pi K,\gamma}_{\pi^+}$																		1.00	-0.11
$R^{\pi K,\pi^0}_{\pi^+}$																			1.00

**Table 7.** Statistical correlation matrix for  $B^{\pm} \to D^* h^{\pm}$  observables.

$^{,}\pi^{0}$	2		— 6(			0.	<u>∞</u>	4	 9(	 9(			4			9:			 00
$R^{\pi K,\pi^0}_{\pi^+}$	-0.17	0.03	-0.09	0.24	-0.07	0.10	-0.18	-0.04	90.0	-0.06	0.04	-0.25	-0.14	0.17	0.00	0.16	09.0	0.41	1.00
$R^{\pi K,\gamma}_{\pi^+}$	-0.05	0.10	0.04	0.03	0.19	0.09	0.11	0.40	-0.15	0.41	-0.13	0.03	-0.07	0.06	0.03	0.79	0.22	1.00	
$R^{\pi K,\pi^0}_{\pi^-}$	-0.14	0.01	-0.19	0.04	-0.06	0.08	-0.19	-0.04	0.08	90.00	0.03	-0.18	0.08	0.09	-0.05	0.53	1.00		
$R^{\pi K,\gamma}_{\pi^-}$	-0.16	0.18	-0.15	-0.05	0.16	0.15	0.03	0.37	-0.13	0.37	-0.14	-0.10	0.09	0.13	-0.04	1.00			
$A_\pi^{K\pi,\pi^0}$	0.05	-0.19	0.32	0.28	0.00	-0.11	0.08	0.00	0.00	0.03	0.00	0.17	90.0	0.43	1.00				
$A^{K\pi,\gamma}_{\pi}$	-0.70	0.53	-0.38	0.42	0.07	0.42	-0.22	0.10	-0.10	0.03	-0.10	-0.67	-0.02	1.00					
$A_\pi^{CP,\pi^0}$	-0.02	0.00	-0.38	-0.64	0.16	0.07	0.11	0.02	-0.01	0.04	-0.03	0.26	1.00						
$A_{\pi}^{CP,\gamma}$	0.74	-0.49	0.57	-0.54	0.22	-0.35	0.62	0.00	0.04	0.12	90.0	1.00							
$R_{K^+}^{\pi K,\pi^0}$	0.12	-0.08	0.05	-0.01	-0.09	-0.05	-0.02	-0.51	0.94	-0.48	1.00								
$R_{K^+}^{\pi K,\gamma}$	-0.05	0.16	0.04	-0.12	0.41	0.10	0.26	0.98	-0.53	1.00									
$R_{K^-}^{\pi K,\pi^0}$	0.10	-0.19	0.03	90.0	-0.15	-0.04	-0.13	-0.55	1.00										
$R_{K^-}^{\pi K,\gamma}$	-0.15	0.19	-0.04	-0.08	0.36	0.14	0.16	1.00											
$R_{K/\pi}^{K\pi,\gamma/\pi^0}$	0.40	0.19	0.38	-0.53	0.36	-0.08	1.00												
$R^{CP,\pi^0}$	-0.71	0.62	-0.35	0.15	0.49	1.00													
$R^{CP,\gamma}  R^{CP,\pi^0}$	-0.31	0.33	0.03	-0.19	1.00														
$A_K^{K\pi,\pi^0}$	-0.39	-0.08	0.23	1.00															
$A_K^{CP,\gamma}$ $A_K^{CP,\pi^0}$ $A_K^{K\pi,\gamma}$ $A_K^{K\pi,\pi^0}$	0.50	-0.44	1.00																
$A_K^{CP,\pi^0}$	-0.52	1.00																	
$A_K^{CP,\gamma}$	1.00																		
	$A_K^{CP,\gamma}$	$A_K^{CP,\pi^0}$	$K^{\pi,\gamma}$	$K_{\pi,\pi^0}$ K	$CP,\gamma$	$R^{CP,\pi^0}$	$R_{K/\pi}^{K\pi,\gamma/\pi^0}$	$R_{K^-}^{\pi K,\gamma}$	$R_{K^-}^{\pi K,\pi^0}$	$R_{K^+}^{\pi K,\gamma}$	$\pi K, \pi^0$ $K^+$	$^{CP,\gamma}_{\pi}$	$CP,\pi^0$	$K\pi,\gamma$	$K\pi,\pi^0$	$^{\pi}K, \gamma$ $^{\pi}$	$R^{\pi K,\pi^0}_{\pi^-}$	$R^{\pi K,\gamma}_{\pi^+}$	$R_{\pi^+}^{\pi K,\pi^0}$

**Table 8.** Systematic correlation matrix for  $B^{\pm} \to D^* h^{\pm}$  observables.

## Acknowledgments

We express our gratitude to our colleagues in the CERN accelerator departments for the excellent performance of the LHC. We thank the technical and administrative staff at the LHCb institutes. We acknowledge support from CERN and from the national agencies: CAPES, CNPq, FAPERJ and FINEP (Brazil); MOST and NSFC (China); CNRS/IN2P3 (France); BMBF, DFG and MPG (Germany); INFN (Italy); NWO (Netherlands); MNiSW and NCN (Poland); MEN/IFA (Romania); MSHE (Russia); MICINN (Spain); SNSF and SER (Switzerland); NASU (Ukraine); STFC (U.K.); DOE NP and NSF (U.S.A.). We acknowledge the computing resources that are provided by CERN, IN2P3 (France), KIT and DESY (Germany), INFN (Italy), SURF (Netherlands), PIC (Spain), GridPP (U.K.), RRCKI and Yandex LLC (Russia), CSCS (Switzerland), IFIN-HH (Romania), CBPF (Brazil), PL-GRID (Poland) and OSC (U.S.A.). We are indebted to the communities behind the multiple open-source software packages on which we depend. Individual groups or members have received support from AvH Foundation (Germany); EPLANET, Marie Skłodowska-Curie Actions and ERC (European Union); A\*MIDEX, ANR, Labex P2IO and OCEVU, and Région Auvergne-Rhône-Alpes (France); Key Research Program of Frontier Sciences of CAS, CAS PIFI, CAS CCEPP, Fundamental Research Funds for Central Universities, and Sci. & Tech. Program of Guangzhou (China); RFBR, RSF and Yandex LLC (Russia); GVA, XuntaGal and GENCAT (Spain); the Royal Society and the Leverhulme Trust (U.K.).

**Open Access.** This article is distributed under the terms of the Creative Commons Attribution License (CC-BY 4.0), which permits any use, distribution and reproduction in any medium, provided the original author(s) and source are credited.

## References

- [1] N. Cabibbo, Unitary Symmetry and Leptonic Decays, Phys. Rev. Lett. 10 (1963) 531 [INSPIRE].
- [2] M. Kobayashi and T. Maskawa, *CP Violation in the Renormalizable Theory of Weak Interaction*, *Prog. Theor. Phys.* **49** (1973) 652 [INSPIRE].
- [3] LHCb collaboration, Update of the LHCb combination of the CKM angle  $\gamma$ , LHCb-CONF-2018-002 [CERN-LHCb-CONF-2018-002] (2018).
- [4] HFLAV collaboration, Averages of b-hadron, c-hadron, and  $\tau$ -lepton properties as of 2018, arXiv:1909.12524 [INSPIRE].
- [5] LHCb collaboration, Measurement of the CKM angle  $\gamma$  in  $B^{\pm} \to DK^{\pm}$  and  $B^{\pm} \to D\pi^{\pm}$  decays with  $D \to K_S^0 h^+ h^-$ , JHEP 02 (2021) 169 [arXiv:2010.08483] [INSPIRE].
- [6] CKMFITTER Group, CP violation and the CKM matrix: Assessing the impact of the asymmetric B factories, Eur. Phys. J. C 41 (2005) 1 [hep-ph/0406184] [INSPIRE].
- [7] UTFIT collaboration, The Unitarity Triangle Fit in the Standard Model and Hadronic Parameters from Lattice QCD: A Reappraisal after the Measurements of  $\Delta m_s$  and  $BR(B \to \tau \nu_{\tau})$ , JHEP 10 (2006) 081 [hep-ph/0606167] [INSPIRE].

- [8] J. Brod and J. Zupan, The ultimate theoretical error on  $\gamma$  from  $B \to DK$  decays, JHEP **01** (2014) 051 [arXiv:1308.5663] [INSPIRE].
- [9] A. Bondar and T. Gershon, On  $\phi_3$  measurements using  $B^- \to D^*K^-$  decays, Phys. Rev. D **70** (2004) 091503 [hep-ph/0409281] [INSPIRE].
- [10] M. Gronau and D. London, How to determine all the angles of the unitarity triangle from  $B_d^0 \to DK_s$  and  $B_s^0 \to D_{\phi}$ , Phys. Lett. B **253** (1991) 483 [INSPIRE].
- [11] M. Gronau and D. Wyler, On determining a weak phase from CP asymmetries in charged B decays, Phys. Lett. B 265 (1991) 172 [INSPIRE].
- [12] D. Atwood, I. Dunietz and A. Soni, Enhanced CP-violation with  $B \to KD^0(\bar{D}^0)$  modes and extraction of the CKM angle  $\gamma$ , Phys. Rev. Lett. **78** (1997) 3257 [hep-ph/9612433] [INSPIRE].
- [13] LHCb collaboration, Measurement of CP observables in  $B^{\pm} \rightarrow D^{(*)}K^{\pm}$  and  $B^{\pm} \rightarrow D^{(*)}\pi^{\pm}$  decays, Phys. Lett. B 777 (2018) 16 [LHCb-PAPER-2017-021] [CERN-EP-2017-195] [arXiv:1708.06370] [INSPIRE].
- [14] LHCb collaboration, Measurement of CP observables in  $B^{\pm} \to DK^{\pm}$  and  $B^{\pm} \to D\pi^{\pm}$  with two- and four-body D decays, Phys. Lett. B **760** (2016) 117 [arXiv:1603.08993] [INSPIRE].
- [15] LHCb collaboration, LHCb Detector Performance, Int. J. Mod. Phys. A 30 (2015) 1530022 [arXiv:1412.6352] [INSPIRE].
- [16] M. Rama, Effect of  $D \bar{D}$  mixing in the extraction of  $\gamma$  with  $B^- \to D^0 K^-$  and  $B \to D^0 \pi^-$  decays, Phys. Rev. D 89 (2014) 014021 [arXiv:1307.4384] [INSPIRE].
- [17] LHCb collaboration, The LHCb Detector at the LHC, 2008 JINST 3 S08005 [INSPIRE].
- [18] V.V. Gligorov and M. Williams, Efficient, reliable and fast high-level triggering using a bonsai boosted decision tree, 2013 JINST 8 P02013 [arXiv:1210.6861] [INSPIRE].
- [19] T. Sjöstrand, S. Mrenna and P.Z. Skands, A Brief Introduction to PYTHIA 8.1, Comput. Phys. Commun. 178 (2008) 852 [arXiv:0710.3820] [INSPIRE].
- [20] T. Sjöstrand, S. Mrenna and P.Z. Skands, *PYTHIA 6.4 Physics and Manual*, *JHEP* **05** (2006) 026 [hep-ph/0603175] [INSPIRE].
- [21] I. Belyaev et al., Handling of the generation of primary events in Gauss, the LHCb simulation framework, J. Phys. Conf. Ser. 331 (2011) 032047 [INSPIRE].
- [22] D.J. Lange, The EvtGen particle decay simulation package, Nucl. Instrum. Meth. A 462 (2001) 152 [INSPIRE].
- [23] P. Golonka and Z. Was, PHOTOS Monte Carlo: A Precision tool for QED corrections in Z and W decays, Eur. Phys. J. C 45 (2006) 97 [hep-ph/0506026] [INSPIRE].
- [24] J. Allison et al., GEANT4 developments and applications, IEEE Trans. Nucl. Sci. 53 (2006) 270 [INSPIRE].
- [25] GEANT4 collaboration, GEANT4 a simulation toolkit, Nucl. Instrum. Meth. A 506 (2003) 250 [INSPIRE].
- [26] M. Clemencic et al., The LHCb simulation application, Gauss: Design, evolution and experience, J. Phys. Conf. Ser. **331** (2011) 032023 [INSPIRE].
- [27] G.A. Cowan, D.C. Craik and M.D. Needham, RapidSim: an application for the fast simulation of heavy-quark hadron decays, Comput. Phys. Commun. 214 (2017) 239 [arXiv:1612.07489] [INSPIRE].

- [28] Particle Data collaboration, Review of Particle Physics, Prog. Theor. Exp. Phys. 2020 (2020) 083C01 [INSPIRE].
- [29] W.D. Hulsbergen, Decay chain fitting with a Kalman filter, Nucl. Instrum. Meth. A 552 (2005) 566 [physics/0503191] [INSPIRE].
- [30] B.P. Roe, H.-J. Yang, J. Zhu, Y. Liu, I. Stancu and G. McGregor, Boosted decision trees, an alternative to artificial neural networks, Nucl. Instrum. Meth. A 543 (2005) 577 [physics/0408124] [INSPIRE].
- [31] F. Pedregosa et al., Scikit-learn: Machine Learning in Python, J. Mach. Learn. Res. 12 (2011) 2825 [arXiv:1201.0490] [INSPIRE].
- [32] M. Adinolfi et al., Performance of the LHCb RICH detector at the LHC, Eur. Phys. J. C 73 (2013) 2431 [arXiv:1211.6759] [INSPIRE].
- [33] R. Aaij et al., Selection and processing of calibration samples to measure the particle identification performance of the LHCb experiment in Run 2, Eur. Phys. J. Tech. Instrum. 6 (2019) 1 [arXiv:1803.00824] [INSPIRE].
- [34] D. Martínez Santos and F. Dupertuis, Mass distributions marginalized over per-event errors, Nucl. Instrum. Meth. A 764 (2014) 150 [arXiv:1312.5000] [INSPIRE].
- [35] N.L. Johnson, Systems of frequency curves generated by methods of translation, Biometrika 36 (1949) 149 [INSPIRE].
- [36] T. Skwarnicki, A study of the radiative cascade transitions between the Upsilon-prime and Upsilon resonances, Ph.D. Thesis, Institute of Nuclear Physics, Krakow Poland (1986).
- [37] T. Latham, The Laura++ Dalitz plot fitter, AIP Conf. Proc. 1735 (2016) 070001 [arXiv:1603.00752] [INSPIRE].
- [38] LHCb collaboration, Dalitz plot analysis of  $B^0 \to \bar{D}^0 \pi^+ \pi^-$  decays, Phys. Rev. D 92 (2015) 032002 [LHCb-PAPER-2014-070] [CERN-PH-EP-2015-110] [arXiv:1505.01710] [INSPIRE].
- [39] LHCb collaboration, Amplitude analysis of  $B^0 \to \bar{D}^0 K^+ \pi^-$  decays, Phys. Rev. D 92 (2015) 012012 [LHCb-PAPER-2015-017] [CERN-PH-EP-2015-107] [arXiv:1505.01505] [INSPIRE].
- [40] LHCb collaboration, Study of the  $D^0p$  amplitude in  $\Lambda_b^0 \to D^0p\pi^-$  decays, JHEP **05** (2017) 030 [LHCb-PAPER-2016-061] [CERN-EP-2017-007] [arXiv:1701.07873] [INSPIRE].
- [41] LHCb collaboration, Measurement of b-hadron production fractions in 7 TeV pp collisions, Phys. Rev. D 85 (2012) 032008 [CERN-PH-EP-2011-172] [LHCb-PAPER-2011-018] [arXiv:1111.2357] [INSPIRE].
- [42] LHCb collaboration, Dalitz plot analysis of  $B_s^0 \to \bar{D}^0 K^- \pi^+$  decays, Phys. Rev. D 90 (2014) 072003 [LHCb-PAPER-2014-036] [CERN-PH-EP-2014-184] [arXiv:1407.7712] [INSPIRE].
- [43] BABAR collaboration, Measurement of the branching fraction and polarization for the decay  $B^- \to D^{0*}K^{*-}$ , Phys. Rev. Lett. **92** (2004) 141801 [hep-ex/0308057] [INSPIRE].
- [44] LHCb collaboration, First observation of the decays  $\bar{B}^0 \to D^+ K^- \pi^+ \pi^-$  and  $B^- \to D^0 K^- \pi^+ \pi^-$ , Phys. Rev. Lett. 108 (2012) 161801 [LHCb-PAPER-2011-040] [CERN-EP-PH-EP-2011-229] [arXiv:1201.4402] [INSPIRE].
- [45] LHCb collaboration, Measurement of the  $B^{\pm}$  production asymmetry and the CP asymmetry in  $B^{\pm} \rightarrow J/\psi K^{\pm}$  decays, Phys. Rev. D **95** (2017) 052005 [LHCb-PAPER-2016-054] [CERN-EP-2016-325] [arXiv:1701.05501] [INSPIRE].

- [46] BABAR collaboration, Search for  $b \to u$  transitions in  $B^- \to DK^-$  and  $D^*K^-$  Decays, Phys. Rev. D 82 (2010) 072006 [arXiv:1006.4241] [INSPIRE].
- [47] LHCb collaboration, Measurement of the CKM angle  $\gamma$  from a combination of LHCb results, JHEP 12 (2016) 087 [LHCb-PAPER-2016-032] [CERN-EP-2016-270] [arXiv:1611.03076] [INSPIRE].
- [48] BABAR collaboration, Observation of direct CP-violation in the measurement of the Cabibbo-Kobayashi-Maskawa angle gamma with  $B^{\pm} \to D^{(*)}K^{(*)\pm}$  decays, Phys. Rev. D 87 (2013) 052015 [arXiv:1301.1029] [INSPIRE].

## The LHCb collaboration

```
R. Aaij<sup>32</sup>, C. Abellán Beteta<sup>50</sup>, T. Ackernley<sup>60</sup>, B. Adeva<sup>46</sup>, M. Adinolfi<sup>54</sup>, H. Afsharnia<sup>9</sup>,
C.A. Aidala<sup>85</sup>, S. Aiola<sup>26</sup>, Z. Ajaltouni<sup>9</sup>, S. Akar<sup>65</sup>, J. Albrecht<sup>15</sup>, F. Alessio<sup>48</sup>, M. Alexander<sup>59</sup>,
A. Alfonso Albero<sup>45</sup>, Z. Aliouche<sup>62</sup>, G. Alkhazov<sup>38</sup>, P. Alvarez Cartelle<sup>55</sup>, S. Amato<sup>2</sup>, Y. Amhis<sup>11</sup>,
L. An<sup>48</sup>, L. Anderlini<sup>22</sup>, A. Andreianov<sup>38</sup>, M. Andreotti<sup>21</sup>, F. Archilli<sup>17</sup>, A. Artamonov<sup>44</sup>,
M. Artuso<sup>68</sup>, K. Arzymatov<sup>42</sup>, E. Aslanides<sup>10</sup>, M. Atzeni<sup>50</sup>, B. Audurier<sup>12</sup>, S. Bachmann<sup>17</sup>,
M. Bachmayer<sup>49</sup>, J.J. Back<sup>56</sup>, S. Baker<sup>61</sup>, P. Baladron Rodriguez<sup>46</sup>, V. Balagura<sup>12</sup>, W. Baldini<sup>21</sup>,
J. Baptista Leite<sup>1</sup>, R.J. Barlow<sup>62</sup>, S. Barsuk<sup>11</sup>, W. Barter<sup>61</sup>, M. Bartolini<sup>24,h</sup>, F. Baryshnikov<sup>81</sup>,
J.M. Basels<sup>14</sup>, G. Bassi<sup>29</sup>, B. Batsukh<sup>68</sup>, A. Battig<sup>15</sup>, A. Bay<sup>49</sup>, M. Becker<sup>15</sup>, F. Bedeschi<sup>29</sup>,
I. Bediaga<sup>1</sup>, A. Beiter<sup>68</sup>, V. Belavin<sup>42</sup>, S. Belin<sup>27</sup>, V. Bellee<sup>49</sup>, K. Belous<sup>44</sup>, I. Belov<sup>40</sup>,
I. Belyaev<sup>39</sup>, G. Bencivenni<sup>23</sup>, E. Ben-Haim<sup>13</sup>, A. Berezhnoy<sup>40</sup>, R. Bernet<sup>50</sup>, D. Berninghoff<sup>17</sup>,
H.C. Bernstein<sup>68</sup>, C. Bertella<sup>48</sup>, E. Bertholet<sup>13</sup>, A. Bertolin<sup>28</sup>, C. Betancourt<sup>50</sup>, F. Betti<sup>20,d</sup>,
Ia. Bezshyiko<sup>50</sup>, S. Bhasin<sup>54</sup>, J. Bhom<sup>34</sup>, L. Bian<sup>73</sup>, M.S. Bieker<sup>15</sup>, S. Bifani<sup>53</sup>, P. Billoir<sup>13</sup>,
M. Birch<sup>61</sup>, F.C.R. Bishop<sup>55</sup>, A. Bizzeti<sup>22,r</sup>, M. Bjørn<sup>63</sup>, M.P. Blago<sup>48</sup>, T. Blake<sup>56</sup>, F. Blanc<sup>49</sup>,
S. Blusk<sup>68</sup>, D. Bobulska<sup>59</sup>, J.A. Boelhauve<sup>15</sup>, O. Boente Garcia<sup>46</sup>, T. Boettcher<sup>64</sup>, A. Boldyrev<sup>82</sup>,
A. Bondar<sup>43</sup>, N. Bondar<sup>38</sup>, S. Borghi<sup>62</sup>, M. Borisyak<sup>42</sup>, M. Borsato<sup>17</sup>, J.T. Borsuk<sup>34</sup>,
S.A. Bouchiba<sup>49</sup>, T.J.V. Bowcock<sup>60</sup>, A. Boyer<sup>48</sup>, C. Bozzi<sup>21</sup>, M.J. Bradley<sup>61</sup>, S. Braun<sup>66</sup>,
A. Brea Rodriguez<sup>46</sup>, M. Brodski<sup>48</sup>, J. Brodzicka<sup>34</sup>, A. Brossa Gonzalo<sup>56</sup>, D. Brundu<sup>27</sup>,
A. Buonaura<sup>50</sup>, C. Burr<sup>48</sup>, A. Bursche<sup>27</sup>, A. Butkevich<sup>41</sup>, J.S. Butter<sup>32</sup>, J. Buytaert<sup>48</sup>,
W. Byczynski<sup>48</sup>, S. Cadeddu<sup>27</sup>, H. Cai<sup>73</sup>, R. Calabrese<sup>21,f</sup>, L. Calefice<sup>15,13</sup>, L. Calero Diaz<sup>23</sup>,
S. Cali<sup>23</sup>, R. Calladine<sup>53</sup>, M. Calvi<sup>25,i</sup>, M. Calvo Gomez<sup>84</sup>, P. Camargo Magalhaes<sup>54</sup>,
A. Camboni<sup>45</sup>, P. Campana<sup>23</sup>, A.F. Campoverde Quezada<sup>5</sup>, S. Capelli<sup>25,i</sup>, L. Capriotti<sup>20,d</sup>,
A. Carbone<sup>20,d</sup>, G. Carboni<sup>30</sup>, R. Cardinale<sup>24,h</sup>, A. Cardini<sup>27</sup>, I. Carli<sup>6</sup>, P. Carniti<sup>25,i</sup>, L. Carus<sup>14</sup>,
K. Carvalho Akiba<sup>32</sup>, A. Casais Vidal<sup>46</sup>, G. Casse<sup>60</sup>, M. Cattaneo<sup>48</sup>, G. Cavallero<sup>48</sup>, S. Celani<sup>49</sup>,
J. Cerasoli<sup>10</sup>, A.J. Chadwick<sup>60</sup>, M.G. Chapman<sup>54</sup>, M. Charles<sup>13</sup>, Ph. Charpentier<sup>48</sup>,
G. Chatzikonstantinidis<sup>53</sup>, C.A. Chavez Barajas<sup>60</sup>, M. Chefdeville<sup>8</sup>, C. Chen<sup>3</sup>, S. Chen<sup>27</sup>,
A. Chernov<sup>34</sup>, S.-G. Chitic<sup>48</sup>, V. Chobanova<sup>46</sup>, S. Cholak<sup>49</sup>, M. Chrzaszcz<sup>34</sup>, A. Chubykin<sup>38</sup>,
V. Chulikov<sup>38</sup>, P. Ciambrone<sup>23</sup>, M.F. Cicala<sup>56</sup>, X. Cid Vidal<sup>46</sup>, G. Ciezarek<sup>48</sup>, P.E.L. Clarke<sup>58</sup>,
M. Clemencic<sup>48</sup>, H.V. Cliff<sup>55</sup>, J. Closier<sup>48</sup>, J.L. Cobbledick<sup>62</sup>, V. Coco<sup>48</sup>, J.A.B. Coelho<sup>11</sup>,
J. Cogan<sup>10</sup>, E. Cogneras<sup>9</sup>, L. Cojocariu<sup>37</sup>, P. Collins<sup>48</sup>, T. Colombo<sup>48</sup>, L. Congedo<sup>19,c</sup>, A. Contu<sup>27</sup>,
N. Cooke<sup>53</sup>, G. Coombs<sup>59</sup>, G. Corti<sup>48</sup>, C.M. Costa Sobral<sup>56</sup>, B. Couturier<sup>48</sup>, D.C. Craik<sup>64</sup>,
J. Crkovská<sup>67</sup>, M. Cruz Torres<sup>1</sup>, R. Currie<sup>58</sup>, C.L. Da Silva<sup>67</sup>, E. Dall'Occo<sup>15</sup>, J. Dalseno<sup>46</sup>,
C. D'Ambrosio<sup>48</sup>, A. Danilina<sup>39</sup>, P. d'Argent<sup>48</sup>, A. Davis<sup>62</sup>, O. De Aguiar Francisco<sup>62</sup>,
K. De Bruyn<sup>78</sup>, S. De Capua<sup>62</sup>, M. De Cian<sup>49</sup>, J.M. De Miranda<sup>1</sup>, L. De Paula<sup>2</sup>, M. De Serio<sup>19,c</sup>,
D. De Simone<sup>50</sup>, P. De Simone<sup>23</sup>, J.A. de Vries<sup>79</sup>, C.T. Dean<sup>67</sup>, W. Dean<sup>85</sup>, D. Decamp<sup>8</sup>,
L. Del Buono<sup>13</sup>, B. Delaney<sup>55</sup>, H.-P. Dembinski<sup>15</sup>, A. Dendek<sup>35</sup>, V. Denysenko<sup>50</sup>, D. Derkach<sup>82</sup>,
O. Deschamps<sup>9</sup>, F. Desse<sup>11</sup>, F. Dettori<sup>27,e</sup>, B. Dey<sup>73</sup>, P. Di Nezza<sup>23</sup>, S. Didenko<sup>81</sup>,
L. Dieste Maronas<sup>46</sup>, H. Dijkstra<sup>48</sup>, V. Dobishuk<sup>52</sup>, A.M. Donohoe<sup>18</sup>, F. Dordei<sup>27</sup>, A.C. dos Reis<sup>1</sup>,
L. Douglas<sup>59</sup>, A. Dovbnya<sup>51</sup>, A.G. Downes<sup>8</sup>, K. Dreimanis<sup>60</sup>, M.W. Dudek<sup>34</sup>, L. Dufour<sup>48</sup>,
V. Duk<sup>77</sup>, P. Durante<sup>48</sup>, J.M. Durham<sup>67</sup>, D. Dutta<sup>62</sup>, M. Dziewiecki<sup>17</sup>, A. Dziurda<sup>34</sup>,
A. Dzyuba<sup>38</sup>, S. Easo<sup>57</sup>, U. Egede<sup>69</sup>, V. Egorychev<sup>39</sup>, S. Eidelman<sup>43,u</sup>, S. Eisenhardt<sup>58</sup>,
S. Ek-In<sup>49</sup>, L. Eklund<sup>59</sup>, S. Ely<sup>68</sup>, A. Ene<sup>37</sup>, E. Epple<sup>67</sup>, S. Escher<sup>14</sup>, J. Eschle<sup>50</sup>, S. Esen<sup>32</sup>,
T. Evans<sup>48</sup>, A. Falabella<sup>20</sup>, J. Fan<sup>3</sup>, Y. Fan<sup>5</sup>, B. Fang<sup>73</sup>, N. Farley<sup>53</sup>, S. Farry<sup>60</sup>, D. Fazzini<sup>25,i</sup>,
P. Fedin<sup>39</sup>, M. Féo<sup>48</sup>, P. Fernandez Declara<sup>48</sup>, A. Fernandez Prieto<sup>46</sup>,
J.M. Fernandez-tenllado Arribas<sup>45</sup>, F. Ferrari<sup>20,d</sup>, L. Ferreira Lopes<sup>49</sup>, F. Ferreira Rodrigues<sup>2</sup>,
S. Ferreres Sole<sup>32</sup>, M. Ferrillo<sup>50</sup>, M. Ferro-Luzzi<sup>48</sup>, S. Filippov<sup>41</sup>, R.A. Fini<sup>19</sup>, M. Fiorini<sup>21,f</sup>,
```

M. Firlej<sup>35</sup>, K.M. Fischer<sup>63</sup>, C. Fitzpatrick<sup>62</sup>, T. Fiutowski<sup>35</sup>, F. Fleuret<sup>12</sup>, M. Fontana<sup>13</sup>,

F. Fontanelli<sup>24,h</sup>, R. Forty<sup>48</sup>, V. Franco Lima<sup>60</sup>, M. Franco Sevilla<sup>66</sup>, M. Frank<sup>48</sup>, E. Franzoso<sup>21</sup>, G. Frau<sup>17</sup>, C. Frei<sup>48</sup>, D.A. Friday<sup>59</sup>, J. Fu<sup>26</sup>, Q. Fuehring<sup>15</sup>, W. Funk<sup>48</sup>, E. Gabriel<sup>32</sup>, T. Gaintseva<sup>42</sup>, A. Gallas Torreira<sup>46</sup>, D. Galli<sup>20,d</sup>, S. Gambetta<sup>58,48</sup>, Y. Gan<sup>3</sup>, M. Gandelman<sup>2</sup>, P. Gandini<sup>26</sup>, Y. Gao<sup>4</sup>, M. Garau<sup>27</sup>, L.M. Garcia Martin<sup>56</sup>, P. Garcia Moreno<sup>45</sup>, J. García Pardiñas<sup>25</sup>, B. Garcia Plana<sup>46</sup>, F.A. Garcia Rosales<sup>12</sup>, L. Garrido<sup>45</sup>, C. Gaspar<sup>48</sup>, R.E. Geertsema<sup>32</sup>, D. Gerick<sup>17</sup>, L.L. Gerken<sup>15</sup>, E. Gersabeck<sup>62</sup>, M. Gersabeck<sup>62</sup>, T. Gershon<sup>56</sup>, D. Gerstel<sup>10</sup>, Ph. Ghez<sup>8</sup>, V. Gibson<sup>55</sup>, M. Giovannetti<sup>23,j</sup>, A. Gioventù<sup>46</sup>, P. Gironella Gironell<sup>45</sup>, L. Giubega<sup>37</sup>, C. Giugliano<sup>21,48,f</sup>, K. Gizdov<sup>58</sup>, E.L. Gkougkousis<sup>48</sup>, V.V. Gligorov<sup>13</sup>, C. Göbel<sup>70</sup>, E. Golobardes<sup>84</sup>, D. Golubkov<sup>39</sup>, A. Golutvin<sup>61,81</sup>, A. Gomes<sup>1,a</sup>, S. Gomez Fernandez<sup>45</sup>, F. Goncalves Abrantes<sup>70</sup>, M. Goncerz<sup>34</sup>, G. Gong<sup>3</sup>, P. Gorbounov<sup>39</sup>, I.V. Gorelov<sup>40</sup>, C. Gotti<sup>25,i</sup> E. Govorkova<sup>48</sup>, J.P. Grabowski<sup>17</sup>, R. Graciani Diaz<sup>45</sup>, T. Grammatico<sup>13</sup>, L.A. Granado Cardoso<sup>48</sup>, E. Graugés<sup>45</sup>, E. Graverini<sup>49</sup>, G. Graziani<sup>22</sup>, A. Grecu<sup>37</sup>, L.M. Greeven<sup>32</sup>, P. Griffith<sup>21</sup>, L. Grillo<sup>62</sup>, S. Gromov<sup>81</sup>, B.R. Gruberg Cazon<sup>63</sup>, C. Gu<sup>3</sup>, M. Guarise<sup>21</sup>, P.A. Günther<sup>17</sup>, E. Gushchin<sup>41</sup>, A. Guth<sup>14</sup>, Y. Guz<sup>44,48</sup>, T. Gys<sup>48</sup>, T. Hadavizadeh<sup>69</sup>, G. Haefeli<sup>49</sup>, C. Haen<sup>48</sup>, J. Haimberger<sup>48</sup>, T. Halewood-leagas<sup>60</sup>, P.M. Hamilton<sup>66</sup>, Q. Han<sup>7</sup>, X. Han<sup>17</sup>, T.H. Hancock<sup>63</sup>, S. Hansmann-Menzemer<sup>17</sup>, N. Harnew<sup>63</sup>, T. Harrison<sup>60</sup>, C. Hasse<sup>48</sup>, M. Hatch<sup>48</sup>, J. He<sup>5</sup>, M. Hecker<sup>61</sup>, K. Heijhoff<sup>32</sup>, K. Heinicke<sup>15</sup>, A.M. Hennequin<sup>48</sup>, K. Hennessy<sup>60</sup>, L. Henry<sup>26,47</sup>, J. Heuel<sup>14</sup>, A. Hicheur<sup>2</sup>, D. Hill<sup>49</sup>, M. Hilton<sup>62</sup>, S.E. Hollitt<sup>15</sup>, J. Hu<sup>17</sup>, J. Hu<sup>72</sup>, W. Hu<sup>7</sup>, W. Huang<sup>5</sup>, X. Huang<sup>73</sup>, W. Hulsbergen<sup>32</sup>, R.J. Hunter<sup>56</sup>, M. Hushchyn<sup>82</sup>, D. Hutchcroft<sup>60</sup>, D. Hynds<sup>32</sup>, P. Ibis<sup>15</sup>, M. Idzik<sup>35</sup>, D. Ilin<sup>38</sup>, P. Ilten<sup>65</sup>, A. Inglessi<sup>38</sup>, A. Ishteev<sup>81</sup>, K. Ivshin<sup>38</sup>, R. Jacobsson<sup>48</sup>, S. Jakobsen<sup>48</sup>, E. Jans<sup>32</sup>, B.K. Jashal<sup>47</sup>, A. Jawahery<sup>66</sup>, V. Jevtic<sup>15</sup>, M. Jezabek<sup>34</sup>, F. Jiang<sup>3</sup>, M. John<sup>63</sup>, D. Johnson<sup>48</sup>, C.R. Jones<sup>55</sup>, T.P. Jones<sup>56</sup>, B. Jost<sup>48</sup>, N. Jurik<sup>48</sup>, S. Kandybei<sup>51</sup>, Y. Kang<sup>3</sup>, M. Karacson<sup>48</sup>, M. Karpov<sup>82</sup>, N. Kazeev<sup>82</sup>, F. Keizer<sup>55,48</sup>, M. Kenzie<sup>56</sup>, T. Ketel<sup>33</sup>, B. Khanji<sup>15</sup>, A. Kharisova<sup>83</sup>, S. Kholodenko<sup>44</sup>, K.E. Kim<sup>68</sup>, T. Kirn<sup>14</sup>, V.S. Kirsebom<sup>49</sup>, O. Kitouni<sup>64</sup>, S. Klaver<sup>32</sup>, K. Klimaszewski<sup>36</sup>, S. Koliiev<sup>52</sup>, A. Kondybayeva<sup>81</sup>, A. Konoplyannikov<sup>39</sup>, P. Kopciewicz<sup>35</sup>, R. Kopecna<sup>17</sup>, P. Koppenburg<sup>32</sup>, M. Korolev<sup>40</sup>, I. Kostiuk<sup>32,52</sup>, O. Kot<sup>52</sup>, S. Kotriakhova<sup>38,31</sup>, P. Kravchenko<sup>38</sup>, L. Kravchuk<sup>41</sup>, R.D. Krawczyk<sup>48</sup>, M. Kreps<sup>56</sup>, F. Kress<sup>61</sup>, S. Kretzschmar<sup>14</sup>, P. Krokovny $^{43,u}$ , W. Krupa $^{35}$ , W. Krzemien $^{36}$ , W. Kucewicz $^{34,k}$ , M. Kucharczyk $^{34}$ , V. Kudryavtsev<sup>43,u</sup>, H.S. Kuindersma<sup>32</sup>, G.J. Kunde<sup>67</sup>, T. Kvaratskheliya<sup>39</sup>, D. Lacarrere<sup>48</sup>, G. Lafferty<sup>62</sup>, A. Lai<sup>27</sup>, A. Lampis<sup>27</sup>, D. Lancierini<sup>50</sup>, J.J. Lane<sup>62</sup>, R. Lane<sup>54</sup>, G. Lanfranchi<sup>23</sup>, C. Langenbruch<sup>14</sup>, J. Langer<sup>15</sup>, O. Lantwin<sup>50,81</sup>, T. Latham<sup>56</sup>, F. Lazzari<sup>29,8</sup>, R. Le Gac<sup>10</sup>, S.H. Lee<sup>85</sup>, R. Lefèvre<sup>9</sup>, A. Leflat<sup>40</sup>, S. Legotin<sup>81</sup>, O. Leroy<sup>10</sup>, T. Lesiak<sup>34</sup>, B. Leverington<sup>17</sup>, H. Li<sup>72</sup>, L. Li<sup>63</sup>, P. Li<sup>17</sup>, Y. Li<sup>6</sup>, Y. Li<sup>6</sup>, Z. Li<sup>68</sup>, X. Liang<sup>68</sup>, T. Lin<sup>61</sup>, R. Lindner<sup>48</sup>, V. Lisovskyi<sup>15</sup>, R. Litvinov<sup>27</sup>, G. Liu<sup>72</sup>, H. Liu<sup>5</sup>, S. Liu<sup>6</sup>, X. Liu<sup>3</sup>, A. Loi<sup>27</sup>, J. Lomba Castro<sup>46</sup>, I. Longstaff<sup>59</sup>, J.H. Lopes<sup>2</sup>, G. Loustau<sup>50</sup>, G.H. Lovell<sup>55</sup>, Y. Lu<sup>6</sup>, D. Lucchesi<sup>28,l</sup>, S. Luchuk<sup>41</sup>, M. Lucio Martinez<sup>32</sup>, V. Lukashenko<sup>32</sup>, Y. Luo<sup>3</sup>, A. Lupato<sup>62</sup>, E. Luppi<sup>21,f</sup>, O. Lupton<sup>56</sup>, A. Lusiani<sup>29,q</sup>, X. Lyu<sup>5</sup>, L. Ma<sup>6</sup>, S. Maccolini<sup>20,d</sup>, F. Machefert<sup>11</sup>, F. Maciuc<sup>37</sup>, V. Macko<sup>49</sup>, P. Mackowiak<sup>15</sup>, S. Maddrell-Mander<sup>54</sup>, O. Madejczyk<sup>35</sup>, L.R. Madhan Mohan<sup>54</sup>, O. Maev<sup>38</sup>, A. Maevskiy<sup>82</sup>, D. Maisuzenko<sup>38</sup>, M.W. Majewski<sup>35</sup>, J.J. Malczewski<sup>34</sup>, S. Malde<sup>63</sup>, B. Malecki<sup>48</sup>, A. Malinin<sup>80</sup>, T. Maltsev<sup>43,u</sup>, H. Malygina<sup>17</sup>, G. Manca<sup>27,e</sup>, G. Mancinelli<sup>10</sup>, R. Manera Escalero<sup>45</sup>, D. Manuzzi<sup>20,d</sup>, D. Marangotto<sup>26,n</sup>, J. Maratas<sup>9,t</sup>, J.F. Marchand<sup>8</sup>, U. Marconi<sup>20</sup>, S. Mariani<sup>22,48,g</sup>, C. Marin Benito<sup>11</sup>, M. Marinangeli<sup>49</sup>, P. Marino<sup>49</sup>, J. Marks<sup>17</sup>, P.J. Marshall<sup>60</sup>, G. Martellotti<sup>31</sup>, L. Martinazzoli<sup>48,i</sup>, M. Martinelli<sup>25,i</sup>, D. Martinez Santos<sup>46</sup>, F. Martinez Vidal<sup>47</sup>, A. Massafferri<sup>1</sup>, M. Materok<sup>14</sup>, R. Matev<sup>48</sup>, A. Mathad<sup>50</sup>, Z. Mathe<sup>48</sup>. V. Matiunin<sup>39</sup>, C. Matteuzzi<sup>25</sup>, K.R. Mattioli<sup>85</sup>, A. Mauri<sup>32</sup>, E. Maurice<sup>12</sup>, J. Mauricio<sup>45</sup>, M. Mazurek<sup>36</sup>, M. McCann<sup>61</sup>, L. Mcconnell<sup>18</sup>, T.H. Mcgrath<sup>62</sup>, A. McNab<sup>62</sup>, R. McNulty<sup>18</sup>,

J.V. Mead<sup>60</sup>, B. Meadows<sup>65</sup>, C. Meaux<sup>10</sup>, G. Meier<sup>15</sup>, N. Meinert<sup>76</sup>, D. Melnychuk<sup>36</sup>,

S. Meloni<sup>25,i</sup>, M. Merk<sup>32,79</sup>, A. Merli<sup>26</sup>, L. Meyer Garcia<sup>2</sup>, M. Mikhasenko<sup>48</sup>, D.A. Milanes<sup>74</sup>, E. Millard<sup>56</sup>, M. Milovanovic<sup>48</sup>, M.-N. Minard<sup>8</sup>, L. Minzoni<sup>21,f</sup>, S.E. Mitchell<sup>58</sup>, B. Mitreska<sup>62</sup>, D.S. Mitzel<sup>48</sup>, A. Mödden<sup>15</sup>, R.A. Mohammed<sup>63</sup>, R.D. Moise<sup>61</sup>, T. Mombächer<sup>15</sup>, I.A. Monroy<sup>74</sup>, S. Monteil<sup>9</sup>, M. Morandin<sup>28</sup>, G. Morello<sup>23</sup>, M.J. Morello<sup>29,q</sup>, J. Moron<sup>35</sup>, A.B. Morris<sup>75</sup>, A.G. Morris<sup>56</sup>, R. Mountain<sup>68</sup>, H. Mu<sup>3</sup>, F. Muheim<sup>58</sup>, M. Mukherjee<sup>7</sup>, M. Mulder<sup>48</sup>, D. Müller<sup>48</sup>, K. Müller<sup>50</sup>, C.H. Murphy<sup>63</sup>, D. Murray<sup>62</sup>, P. Muzzetto<sup>27,48</sup>, P. Naik<sup>54</sup>, T. Nakada<sup>49</sup>, R. Nandakumar<sup>57</sup>, T. Nanut<sup>49</sup>, I. Nasteva<sup>2</sup>, M. Needham<sup>58</sup>, I. Neri<sup>21,f</sup>, N. Neri<sup>26,n</sup>, S. Neubert<sup>75</sup>, N. Neufeld<sup>48</sup>, R. Newcombe<sup>61</sup>, T.D. Nguyen<sup>49</sup>, C. Nguyen-Mau<sup>49</sup>, E.M. Niel<sup>11</sup>, S. Nieswand<sup>14</sup>, N. Nikitin<sup>40</sup>, N.S. Nolte<sup>48</sup>, C. Nunez<sup>85</sup>, A. Oblakowska-Mucha<sup>35</sup>, V. Obraztsov<sup>44</sup>, D.P. O'Hanlon<sup>54</sup>, R. Oldeman<sup>27,e</sup>, M.E. Olivares<sup>68</sup>, C.J.G. Onderwater<sup>78</sup>, A. Ossowska<sup>34</sup>, J.M. Otalora Goicochea<sup>2</sup>, T. Ovsiannikova<sup>39</sup>, P. Owen<sup>50</sup>, A. Oyanguren<sup>47</sup>, B. Pagare<sup>56</sup>, P.R. Pais<sup>48</sup>, T. Pajero<sup>29,48,q</sup>, A. Palano<sup>19</sup>, M. Palutan<sup>23</sup>, Y. Pan<sup>62</sup>, G. Panshin<sup>83</sup>, A. Papanestis<sup>57</sup>, M. Pappagallo $^{19,c}$ , L.L. Pappalardo $^{21,f}$ , C. Pappenheimer $^{65}$ , W. Parker $^{66}$ , C. Parkes $^{62}$ , C.J. Parkinson<sup>46</sup>, B. Passalacqua<sup>21</sup>, G. Passaleva<sup>22</sup>, A. Pastore<sup>19</sup>, M. Patel<sup>61</sup>, C. Patrignani<sup>20,d</sup>, C.J. Pawley<sup>79</sup>, A. Pearce<sup>48</sup>, A. Pellegrino<sup>32</sup>, M. Pepe Altarelli<sup>48</sup>, S. Perazzini<sup>20</sup>, D. Pereima<sup>39</sup>, P. Perret<sup>9</sup>, K. Petridis<sup>54</sup>, A. Petrolini<sup>24,h</sup>, A. Petrov<sup>80</sup>, S. Petrucci<sup>58</sup>, M. Petruzzo<sup>26</sup>, T.T.H. Pham<sup>68</sup>, A. Philippov<sup>42</sup>, L. Pica<sup>29</sup>, M. Piccini<sup>77</sup>, B. Pietrzyk<sup>8</sup>, G. Pietrzyk<sup>49</sup>, M. Pili<sup>63</sup>, D. Pinci<sup>31</sup>, F. Pisani<sup>48</sup>, A. Piucci<sup>17</sup>, V. Placinta<sup>37</sup>, J. Plews<sup>53</sup>, M. Plo Casasus<sup>46</sup>, F. Polci<sup>13</sup>, M. Poli Lener<sup>23</sup>, M. Poliakova<sup>68</sup>, A. Poluektov<sup>10</sup>, N. Polukhina<sup>81,b</sup>, I. Polyakov<sup>68</sup>, E. Polycarpo<sup>2</sup>, G.J. Pomery<sup>54</sup>, S. Ponce<sup>48</sup>, D. Popov<sup>5,48</sup>, S. Popov<sup>42</sup>, S. Poslavskii<sup>44</sup>, K. Prasanth<sup>34</sup>, L. Promberger<sup>48</sup>, C. Prouve<sup>46</sup>, V. Pugatch<sup>52</sup>, H. Pullen<sup>63</sup>, G. Punzi<sup>29,m</sup>, W. Qian<sup>5</sup>, J. Qin<sup>5</sup>, R. Quagliani<sup>13</sup>, B. Quintana<sup>8</sup>, N.V. Raab<sup>18</sup>, R.I. Rabadan Trejo<sup>10</sup>, B. Rachwal<sup>35</sup>, J.H. Rademacker<sup>54</sup>, M. Rama<sup>29</sup>, M. Ramos Pernas<sup>56</sup>, M.S. Rangel<sup>2</sup>, F. Ratnikov<sup>42,82</sup>, G. Raven<sup>33</sup>, M. Reboud<sup>8</sup>, F. Redi<sup>49</sup>, F. Reiss<sup>13</sup>, C. Remon Alepuz<sup>47</sup>, Z. Ren<sup>3</sup>, V. Renaudin<sup>63</sup>, P.K. Resmi<sup>10</sup>, R. Ribatti<sup>29</sup>, S. Ricciardi<sup>57</sup>, K. Rinnert<sup>60</sup>, P. Robbe<sup>11</sup>, A. Robert<sup>13</sup>, G. Robertson<sup>58</sup>, A.B. Rodrigues<sup>49</sup>, E. Rodrigues<sup>60</sup>, J.A. Rodriguez Lopez<sup>74</sup>, A. Rollings<sup>63</sup>, P. Roloff<sup>48</sup>, V. Romanovskiy<sup>44</sup>, M. Romero Lamas<sup>46</sup>, A. Romero Vidal<sup>46</sup>, J.D. Roth<sup>85</sup>, M. Rotondo<sup>23</sup>, M.S. Rudolph<sup>68</sup>, T. Ruf<sup>48</sup>, J. Ruiz Vidal<sup>47</sup>, A. Ryzhikov<sup>82</sup>, J. Ryzka<sup>35</sup>, J.J. Saborido Silva<sup>46</sup>, N. Sagidova<sup>38</sup>, N. Sahoo<sup>56</sup>, B. Saitta<sup>27,e</sup>, D. Sanchez Gonzalo<sup>45</sup>, C. Sanchez Gras<sup>32</sup>, R. Santacesaria<sup>31</sup>, C. Santamarina Rios<sup>46</sup>, M. Santimaria<sup>23</sup>, E. Santovetti<sup>30,j</sup>, D. Saranin<sup>81</sup>, G. Sarpis<sup>59</sup>, M. Sarpis<sup>75</sup>, A. Sarti<sup>31</sup>, C. Satriano<sup>31,p</sup>, A. Satta<sup>30</sup>, M. Saur<sup>15</sup>, D. Savrina<sup>39,40</sup>, H. Sazak<sup>9</sup>, L.G. Scantlebury Smead<sup>63</sup>, S. Schael<sup>14</sup>, M. Schellenberg<sup>15</sup>, M. Schiller<sup>59</sup>, H. Schindler<sup>48</sup>, M. Schmelling<sup>16</sup>, B. Schmidt<sup>48</sup>, O. Schneider<sup>49</sup>, A. Schopper<sup>48</sup>, M. Schubiger<sup>32</sup>, S. Schulte<sup>49</sup>, M.H. Schune<sup>11</sup>, R. Schwemmer<sup>48</sup>, B. Sciascia<sup>23</sup>, A. Sciubba<sup>31</sup>, S. Sellam<sup>46</sup>, A. Semennikov<sup>39</sup>, M. Senghi Soares<sup>33</sup>, A. Sergi<sup>53,48</sup>, N. Serra<sup>50</sup>, L. Sestini<sup>28</sup>, A. Seuthe<sup>15</sup>, P. Seyfert<sup>48</sup>, D.M. Shangase<sup>85</sup>, M. Shapkin<sup>44</sup>, I. Shchemerov<sup>81</sup>, L. Shchutska<sup>49</sup>, T. Shears<sup>60</sup>, L. Shekhtman<sup>43,u</sup>, Z. Shen<sup>4</sup>, V. Shevchenko<sup>80</sup>, E.B. Shields<sup>25,i</sup>, E. Shmanin<sup>81</sup>, J.D. Shupperd<sup>68</sup>, B.G. Siddi $^{21}$ , R. Silva Coutinho $^{50}$ , G. Simi $^{28}$ , S. Simone $^{19,c}$ , I. Skiba $^{21,f}$ , N. Skidmore $^{62}$ , T. Skwarnicki<sup>68</sup>, M.W. Slater<sup>53</sup>, J.C. Smallwood<sup>63</sup>, J.G. Smeaton<sup>55</sup>, A. Smetkina<sup>39</sup>, E. Smith<sup>14</sup>, M. Smith<sup>61</sup>, A. Snoch<sup>32</sup>, M. Soares<sup>20</sup>, L. Soares Lavra<sup>9</sup>, M.D. Sokoloff<sup>65</sup>, F.J.P. Soler<sup>59</sup>, A. Solovev<sup>38</sup>, I. Solovyev<sup>38</sup>, F.L. Souza De Almeida<sup>2</sup>, B. Souza De Paula<sup>2</sup>, B. Spaan<sup>15</sup>, E. Spadaro Norella<sup>26,n</sup>, P. Spradlin<sup>59</sup>, F. Stagni<sup>48</sup>, M. Stahl<sup>65</sup>, S. Stahl<sup>48</sup>, P. Stefko<sup>49</sup>, O. Steinkamp<sup>50,81</sup>, S. Stemmle<sup>17</sup>, O. Stenyakin<sup>44</sup>, H. Stevens<sup>15</sup>, S. Stone<sup>68</sup>, M.E. Stramaglia<sup>49</sup>, M. Straticiuc<sup>37</sup>, D. Strekalina<sup>81</sup>, S. Strokov<sup>83</sup>, F. Suljik<sup>63</sup>, J. Sun<sup>27</sup>, L. Sun<sup>73</sup>, Y. Sun<sup>66</sup>, P. Svihra<sup>62</sup>, P.N. Swallow<sup>53</sup>, K. Swientek<sup>35</sup>, A. Szabelski<sup>36</sup>, T. Szumlak<sup>35</sup>, M. Szymanski<sup>48</sup>, S. Taneja<sup>62</sup>, F. Teubert<sup>48</sup>, E. Thomas<sup>48</sup>, K.A. Thomson<sup>60</sup>, M.J. Tilley<sup>61</sup>, V. Tisserand<sup>9</sup>,

S. T'Jampens<sup>8</sup>, M. Tobin<sup>6</sup>, S. Tolk<sup>48</sup>, L. Tomassetti<sup>21,f</sup>, D. Torres Machado<sup>1</sup>, D.Y. Tou<sup>13</sup>, M. Traill<sup>59</sup>, M.T. Tran<sup>49</sup>, E. Trifonova<sup>81</sup>, C. Trippl<sup>49</sup>, G. Tuci<sup>29,m</sup>, A. Tully<sup>49</sup>, N. Tuning<sup>32</sup>,

- A. Ukleja<sup>36</sup>, D.J. Unverzagt<sup>17</sup>, E. Ursov<sup>81</sup>, A. Usachov<sup>32</sup>, A. Ustyuzhanin<sup>42,82</sup>, U. Uwer<sup>17</sup>,
- A. Vagner<sup>83</sup>, V. Vagnoni<sup>20</sup>, A. Valassi<sup>48</sup>, G. Valenti<sup>20</sup>, N. Valls Canudas<sup>45</sup>, M. van Beuzekom<sup>32</sup>,
- M. Van Dijk<sup>49</sup>, E. van Herwijnen<sup>81</sup>, C.B. Van Hulse<sup>18</sup>, M. van Veghel<sup>78</sup>, R. Vazquez Gomez<sup>46</sup>,
- P. Vazquez Regueiro<sup>46</sup>, C. Vázquez Sierra<sup>48</sup>, S. Vecchi<sup>21</sup>, J.J. Velthuis<sup>54</sup>, M. Veltri<sup>22,o</sup>,
- A. Venkateswaran<sup>68</sup>, M. Veronesi<sup>32</sup>, M. Vesterinen<sup>56</sup>, D. Vieira<sup>65</sup>, M. Vieites Diaz<sup>49</sup>,
- H. Viemann<sup>76</sup>, X. Vilasis-Cardona<sup>84</sup>, E. Vilella Figueras<sup>60</sup>, P. Vincent<sup>13</sup>, G. Vitali<sup>29</sup>,
- A. Vollhardt<sup>50</sup>, D. Vom Bruch<sup>13</sup>, A. Vorobyev<sup>38</sup>, V. Vorobyev<sup>43,u</sup>, N. Voropaev<sup>38</sup>, R. Waldi<sup>76</sup>,
- J. Walsh<sup>29</sup>, C. Wang<sup>17</sup>, J. Wang<sup>3</sup>, J. Wang<sup>73</sup>, J. Wang<sup>4</sup>, J. Wang<sup>6</sup>, M. Wang<sup>3</sup>, R. Wang<sup>54</sup>,
- Y. Wang<sup>7</sup>, Z. Wang<sup>50</sup>, H.M. Wark<sup>60</sup>, N.K. Watson<sup>53</sup>, S.G. Weber<sup>13</sup>, D. Websdale<sup>61</sup>, C. Weisser<sup>64</sup>,
- B.D.C. Westhenry<sup>54</sup>, D.J. White<sup>62</sup>, M. Whitehead<sup>54</sup>, D. Wiedner<sup>15</sup>, G. Wilkinson<sup>63</sup>,
- M. Wilkinson<sup>68</sup>, I. Williams<sup>55</sup>, M. Williams<sup>64,69</sup>, M.R.J. Williams<sup>58</sup>, F.F. Wilson<sup>57</sup>, W. Wislicki<sup>36</sup>,
- M. Witek<sup>34</sup>, L. Witola<sup>17</sup>, G. Wormser<sup>11</sup>, S.A. Wotton<sup>55</sup>, H. Wu<sup>68</sup>, K. Wyllie<sup>48</sup>, Z. Xiang<sup>5</sup>,
- $D.\ Xiao^{7},\ Y.\ Xie^{7},\ A.\ Xu^{4},\ J.\ Xu^{5},\ L.\ Xu^{3},\ M.\ Xu^{7},\ Q.\ Xu^{5},\ Z.\ Xu^{5},\ Z.\ Xu^{4},\ D.\ Yang^{3},\ Y.\ Yang^{5},$
- Z. Yang<sup>3</sup>, Z. Yang<sup>66</sup>, Y. Yao<sup>68</sup>, L.E. Yeomans<sup>60</sup>, H. Yin<sup>7</sup>, J. Yu<sup>71</sup>, X. Yuan<sup>68</sup>, O. Yushchenko<sup>44</sup>,
- E. Zaffaroni<sup>49</sup>, K.A. Zarebski<sup>53</sup>, M. Zavertyaev<sup>16,b</sup>, M. Zdybal<sup>34</sup>, O. Zenaiev<sup>48</sup>, M. Zeng<sup>3</sup>,
- D. Zhang<sup>7</sup>, L. Zhang<sup>3</sup>, S. Zhang<sup>4</sup>, Y. Zhang<sup>4</sup>, Y. Zhang<sup>63</sup>, A. Zhelezov<sup>17</sup>, Y. Zheng<sup>5</sup>, X. Zhou<sup>5</sup>,
- Y. Zhou<sup>5</sup>, X. Zhu<sup>3</sup>, V. Zhukov<sup>14,40</sup>, J.B. Zonneveld<sup>58</sup>, S. Zucchelli<sup>20,d</sup>, D. Zuliani<sup>28</sup>, G. Zunica<sup>62</sup>
  - <sup>1</sup> Centro Brasileiro de Pesquisas Físicas (CBPF), Rio de Janeiro, Brazil
  - <sup>2</sup> Universidade Federal do Rio de Janeiro (UFRJ), Rio de Janeiro, Brazil
  - <sup>3</sup> Center for High Energy Physics, Tsinghua University, Beijing, China
  - School of Physics State Key Laboratory of Nuclear Physics and Technology, Peking University, Beijing, China
  - University of Chinese Academy of Sciences, Beijing, China
  - <sup>6</sup> Institute Of High Energy Physics (IHEP), Beijing, China
  - <sup>7</sup> Institute of Particle Physics, Central China Normal University, Wuhan, Hubei, China
  - 8 Université Grenoble Alpes, Université Savoie Mont Blanc, CNRS, IN2P3-LAPP, Annecy, France
  - <sup>9</sup> Université Clermont Auvergne, CNRS/IN2P3, LPC, Clermont-Ferrand, France
  - Aix Marseille Univ, CNRS/IN2P3, CPPM, Marseille, France
  - $^{11} \quad \textit{Universit\'e Paris-Saclay, CNRS/IN2P3, IJCLab, Orsay, France}$
  - <sup>12</sup> Laboratoire Leprince-ringuet (llr), Palaiseau, France
  - <sup>13</sup> LPNHE, Sorbonne Université, Paris Diderot Sorbonne Paris Cité, CNRS/IN2P3, Paris, France
  - <sup>14</sup> I. Physikalisches Institut, RWTH Aachen University, Aachen, Germany
  - <sup>15</sup> Fakultät Physik, Technische Universität Dortmund, Dortmund, Germany
  - Max-Planck-Institut für Kernphysik (MPIK), Heidelberg, Germany
  - <sup>17</sup> Physikalisches Institut, Ruprecht-Karls-Universität Heidelberg, Heidelberg, Germany
  - <sup>18</sup> School of Physics, University College Dublin, Dublin, Ireland
  - <sup>19</sup> INFN Sezione di Bari, Bari, Italy
  - <sup>20</sup> INFN Sezione di Bologna, Bologna, Italy
  - <sup>21</sup> INFN Sezione di Ferrara, Ferrara, Italy
  - <sup>22</sup> INFN Sezione di Firenze, Firenze, Italy
  - $^{23}$  INFN Laboratori Nazionali di Frascati, Frascati, Italy
  - <sup>24</sup> INFN Sezione di Genova, Genova, Italy
  - <sup>25</sup> INFN Sezione di Milano-Bicocca, Milano, Italy
  - <sup>26</sup> INFN Sezione di Milano, Milano, Italy
  - <sup>27</sup> INFN Sezione di Cagliari, Monserrato, Italy
  - <sup>28</sup> Universita degli Studi di Padova, Universita e INFN, Padova, Padova, Italy
  - <sup>29</sup> INFN Sezione di Pisa, Pisa, Italy
  - <sup>30</sup> INFN Sezione di Roma Tor Vergata, Roma, Italy
  - 31 INFN Sezione di Roma La Sapienza, Roma, Italy
  - Nikhef National Institute for Subatomic Physics, Amsterdam, Netherlands

- Nikhef National Institute for Subatomic Physics and VU University Amsterdam, Amsterdam, Netherlands
- <sup>34</sup> Henryk Niewodniczanski Institute of Nuclear Physics Polish Academy of Sciences, Kraków, Poland
- <sup>35</sup> AGH University of Science and Technology, Faculty of Physics and Applied Computer Science, Kraków, Poland
- <sup>36</sup> National Center for Nuclear Research (NCBJ), Warsaw, Poland
- <sup>37</sup> Horia Hulubei National Institute of Physics and Nuclear Engineering, Bucharest-Magurele, Romania
- <sup>38</sup> Petersburg Nuclear Physics Institute NRC Kurchatov Institute (PNPI NRC KI), Gatchina, Russia
- <sup>39</sup> Institute of Theoretical and Experimental Physics NRC Kurchatov Institute (ITEP NRC KI), Moscow, Russia
- <sup>40</sup> Institute of Nuclear Physics, Moscow State University (SINP MSU), Moscow, Russia
- 41 Institute for Nuclear Research of the Russian Academy of Sciences (INR RAS), Moscow, Russia
- <sup>42</sup> Yandex School of Data Analysis, Moscow, Russia
- <sup>43</sup> Budker Institute of Nuclear Physics (SB RAS), Novosibirsk, Russia
- <sup>44</sup> Institute for High Energy Physics NRC Kurchatov Institute (IHEP NRC KI), Protvino, Russia, Protvino, Russia
- <sup>45</sup> ICCUB, Universitat de Barcelona, Barcelona, Spain
- 46 Instituto Galego de Física de Altas Enerxías (IGFAE), Universidade de Santiago de Compostela, Santiago de Compostela, Spain
- 47 Instituto de Fisica Corpuscular, Centro Mixto Universidad de Valencia CSIC, Valencia, Spain
- <sup>48</sup> European Organization for Nuclear Research (CERN), Geneva, Switzerland
- <sup>49</sup> Institute of Physics, Ecole Polytechnique Fédérale de Lausanne (EPFL), Lausanne, Switzerland
- <sup>50</sup> Physik-Institut, Universität Zürich, Zürich, Switzerland
- <sup>51</sup> NSC Kharkiv Institute of Physics and Technology (NSC KIPT), Kharkiv, Ukraine
- <sup>52</sup> Institute for Nuclear Research of the National Academy of Sciences (KINR), Kyiv, Ukraine
- <sup>53</sup> University of Birmingham, Birmingham, United Kingdom
- <sup>54</sup> H.H. Wills Physics Laboratory, University of Bristol, Bristol, United Kingdom
- <sup>55</sup> Cavendish Laboratory, University of Cambridge, Cambridge, United Kingdom
- <sup>56</sup> Department of Physics, University of Warwick, Coventry, United Kingdom
- <sup>57</sup> STFC Rutherford Appleton Laboratory, Didcot, United Kingdom
- <sup>58</sup> School of Physics and Astronomy, University of Edinburgh, Edinburgh, United Kingdom
- <sup>59</sup> School of Physics and Astronomy, University of Glasgow, Glasgow, United Kingdom
- <sup>60</sup> Oliver Lodge Laboratory, University of Liverpool, Liverpool, United Kingdom
- <sup>61</sup> Imperial College London, London, United Kingdom
- 62 Department of Physics and Astronomy, University of Manchester, Manchester, United Kingdom
- <sup>63</sup> Department of Physics, University of Oxford, Oxford, United Kingdom
- <sup>64</sup> Massachusetts Institute of Technology, Cambridge, MA, United States
- <sup>65</sup> University of Cincinnati, Cincinnati, OH, United States
- <sup>66</sup> University of Maryland, College Park, MD, United States
- <sup>67</sup> Los Alamos National Laboratory (LANL), Los Alamos, United States
- <sup>68</sup> Syracuse University, Syracuse, NY, United States
- <sup>69</sup> School of Physics and Astronomy, Monash University, Melbourne, Australia, associated to <sup>56</sup>
- 70 Pontifícia Universidade Católica do Rio de Janeiro (PUC-Rio), Rio de Janeiro, Brazil, associated to<sup>2</sup>
- Physics and Micro Electronic College, Hunan University, Changsha City, China, associated to
- Guangdong Provencial Key Laboratory of Nuclear Science, Institute of Quantum Matter, South China Normal University, Guangzhou, China, associated to<sup>3</sup>
- <sup>73</sup> School of Physics and Technology, Wuhan University, Wuhan, China, associated to<sup>3</sup>
- 74 Departamento de Fisica, Universidad Nacional de Colombia, Bogota, Colombia, associated to<sup>13</sup>
- Universität Bonn Helmholtz-Institut für Strahlen und Kernphysik, Bonn, Germany, associated to<sup>17</sup>

- <sup>76</sup> Institut für Physik, Universität Rostock, Rostock, Germany, associated to<sup>17</sup>
- <sup>77</sup> INFN Sezione di Perugia, Perugia, Italy, associated to<sup>21</sup>
- <sup>78</sup> Van Swinderen Institute, University of Groningen, Groningen, Netherlands, associated to<sup>32</sup>
- <sup>79</sup> Universiteit Maastricht, Maastricht, Netherlands, associated to<sup>32</sup>
- National Research Centre Kurchatov Institute, Moscow, Russia, associated to<sup>39</sup>
- National University of Science and Technology "MISIS", Moscow, Russia, associated to<sup>39</sup>
- National Research University Higher School of Economics, Moscow, Russia, associated to<sup>42</sup>
- National Research Tomsk Polytechnic University, Tomsk, Russia, associated to<sup>39</sup>
- <sup>84</sup> DS4DS, La Salle, Universitat Ramon Llull, Barcelona, Spain, associated to<sup>45</sup>
- 85 University of Michigan, Ann Arbor, United States, associated to<sup>68</sup>
- <sup>a</sup> Universidade Federal do Triângulo Mineiro (UFTM), Uberaba-MG, Brazil
- b P.N. Lebedev Physical Institute, Russian Academy of Science (LPI RAS), Moscow, Russia
- <sup>c</sup> Università di Bari, Bari, Italy
- <sup>d</sup> Università di Bologna, Bologna, Italy
- <sup>e</sup> Università di Cagliari, Cagliari, Italy
- <sup>f</sup> Università di Ferrara, Ferrara, Italy
- <sup>g</sup> Università di Firenze, Firenze, Italy
- <sup>h</sup> Università di Genova, Genova, Italy
- <sup>i</sup> Università di Milano Bicocca, Milano, Italy
- <sup>j</sup> Università di Roma Tor Vergata, Roma, Italy
- <sup>k</sup> AGH University of Science and Technology, Faculty of Computer Science, Electronics and Telecommunications, Kraków, Poland
- <sup>l</sup> Università di Padova, Padova, Italy
- <sup>m</sup> Università di Pisa, Pisa, Italy
- <sup>n</sup> Università degli Studi di Milano, Milano, Italy
- <sup>o</sup> Università di Urbino, Urbino, Italy
- <sup>p</sup> Università della Basilicata, Potenza, Italy
- q Scuola Normale Superiore, Pisa, Italy
- <sup>r</sup> Università di Modena e Reggio Emilia, Modena, Italy
- <sup>s</sup> Università di Siena, Siena, Italy
- <sup>t</sup> MSU Iligan Institute of Technology (MSU-IIT), Iligan, Philippines
- <sup>u</sup> Novosibirsk State University, Novosibirsk, Russia